








Ready, Set, Go!

Baltimore County 4H Fair Maryland State Fair Grounds, Timonium July 10 – 13, 2019









DEPARTMENT LIST

INDOOR EXHIBITS			OVERNIGHT
Department 0	T-Shirts – Free & Retail	Department 34	Overnight & Overnight Rules
Department 2	Agricultural Commodities		CONTESTS
Department 3	Art	Department 35	Animal Costume
Department 4	Bucket of Junk	Department 36	Pedal Tractor Pull
Department 5	Clothing	Department 37	Bicycle
Department 6	Clovers	Department 38	Champion Chow
Department 7	Animal Education Posters	Department 39	Clover Pet Parade
Department 9	Flowers	Department 40	Communications
Department 10	Foods	Department 41	Fair Beautification
Department 11	Hobbies & Crafts	Department 42	Fashion Revue
Department 12	Home Environment/ Family Life	Department 43	Ice Cream Contest
Department 13	Photography	Department 44	Judging
Department 14	Projects for Clubs (Booth, etc.)	Department 45	Livestock Skill-A-Thon
Department 15	Science	Department 47	Marksmanship
Department 16	Vegetables	Department 48	Record Books
ANIMAL EXHIBITS		Department 51	Small Engines/Garden Tractor
		Department 52	Visual Presentation
Department 17	Dairy Cows and Heifers		
D	7 . 6		

Department 17	Dairy Cows and Heifers
Department 18	Dairy Steers
Department 19	Dairy Goats
Department 21	Beef
Department 22	Meat Goats
Department 23	Poultry
Department 24	Rabbits
Department 25	Sheep – Market
Department 26	Sheep - Wool
Department 27	Swine
Department 28	Horse
Department 30	Cats
Department 31	Dog



We Appreciate Our 2019 Fair Sponsors Please support those businesses who have supported our FAIR

Grand Champion	
Braglio Farms	BACK COVER
Champion	
A Snow Balls Chance Tree Farm	• Page 4 7
Animal Clinic of Whiteford	
Baltimore County Farm Bureau	. PAGE 121
Playtime Pastures	PAGE 42
Strohmer's Farm	PAGE 99
Reserve Champion	
Belfield Farm Show Management	PAGE 33
Chris Carroll, RE\MAX	• Page 111
Fred Burke, CPA	. Page 118
Keplinger Repair Service Inc	• Page 91
Ryndak Ridge Farm	PAGE 30
Whitehouse Nurseries	
Blue Ribbon	
Cugle, Hann & Burk Insurance	PAGE 39
Mid-Atlantic Farm Credit	
Physicians Eye Care Center	
Whitcraft Services Inc	. Page 70

THE BALTIMORE COUNTY 4-H FAIR

To Promote and Support the 4-H Program and Agriculture

We are proud of the growth in quality of the 4-H Exhibits and the dedicated efforts of local leaders, parents and club members. We hope this Fair will be representative of the interests of youth and agriculture and that participation will result in proper recognition of our 4-H exhibitors' project work.

We gratefully acknowledge the support given by the Maryland Agriculture Fair Board, the Maryland State Fair and Agricultural Society, Inc., and the many sponsors and patrons.

Baltimore County Fair Board P.O. Box 1008 Sparks, MD 21152 Web Page - http://www.baltimorecounty4hfair.com
E:mail - president@baltimorecounty4hfair.com

Brenda Strohmer, President	Term Expires 2019
Tracey Adams, Vice President	2021
Jamie Condon, Secretary	2020
Amy Weinreich, Treasurer	No Term Limit
Janice Coroneos, Past President	2019
Brooke Cashman	2019
Samantha Preston	2019
Dale Sheats	2019
Anita Thomas	2019
Donna Brown	2020
Dani Coroneos	2020
Robert Powers	2020
James Thomas	2020
Kyle Condon	2021
Kim Fox	2021
Shelby Sheats	2021
Billy Warns	2021
Danielle Ryndak, Youth Director	2019
Cameron Powers, Youth Director	2020
Vernelle Hawkins, Extension Educator	No Term Limit

Baltimore County 4-H Fair Schedule

Ready, Set, Go July 11-13, 2019

Saturday July 6, 2019

Closed to the Public

Event Fair Schedule	Start Time	End
		Time
Fair Set Up	10:00 AM	4:00 PM

Wednesday July 10, 2019

Closed to the Public

Event	Location	Start	End	
		Time	time	
Beef, Dairy/Steer,	South			
Goat, Sheep	Cow	9:00	9:00 рм	
Received (See	Palace	AM	9.00 PM	
Vet/Pen)				
Booth, Banner,	North			
Scrapbook, Shoe	Cow	3:00 рм	8:00 рм	
box Floats in Place	Palace			
Indoor Exhibits	North			
Received	Cow	3:00 рм	7:30 рм	
EXCEPT Foods	Palace			
Poultry & Rabbit	South			
Exhibits Received	Cow	3:00 рм	6:00 рм	
In Place	Palace			
Indoor Judge,	Center			
super, helper	Stage	5:00 рм	8:00 рм	
Dinner				
Indoor Exhibits Closed to Entries at 7:30 PM				
Indoor Exhibits Judging Begins at 8:00 PM				
Livestock &				
Overnight	Scales	9:30 рм		
Orientation		7.30 FM		
EXCEPT Swine				

AGRO LAND HOURS

Date	Start Time	End Time
Thursday	10:00 ам	4:00 PM
Friday	10:00 ам	4:00 PM
Saturday	9:00 AM	3:00 PM

Thursday July 11, 2019

Open to the Public 10:00 AM-10:00 PM

Open to the Public 10:00 AM-10:00 PM				
Event	Location	Start	End	
		Time	Time	
Swine Received (Arrive, See Vet, Weighed, Pen)	Scales	7:00 AM	10:00 AM	
Food exhibits	Indoor	9:00	11:30	
Received	tables	AM	AM	
Swine Overnight Orientation & Bleaching of Scales	Scales	10:00 AM	10:30 AM	
Lamb Weigh In	Scales	10:30 AM	11:00 AM	
Meat Goats Weigh In	Scales	11:00 AM	11:30 AM	
Steers Weigh In	Scales	11:30 AM	12:00 PM	
Children's Entertainment & Tours	Center Stage	10:00 AM	2:00 PM	
Dairy Goat Show	Show Ring 1	10:00 AM		
Dog Show & Agility Performance	Show Ring 3	12:00 PM		
Market Lamb/Breeding Show	Show Ring 2	1:00 PM		
Livestock Skill-A- Thon	North Side of Cow Palace	1:00 PM	8:00 PM	
Animal Costume Contest	Show Ring 1	3:00 PM		
Fashion Revue	Center	5:00		
Show and Awards	Stage	PM		
Picnic Supper	Center Stage	6:00 PM		
Cake Auction	Center Stage	7:00 PM		
Battle of the Beast & 4-H YouYouth Entertainment	Show Ring 1	8:00 PM	10:00 PM	

Friday July 12, 2019

Open to the Public 10:00 AM-10:00 PM

Event	Location	:00 AM-10:00 Start	End Time
Event	Location	Time	Liid Tillie
	Horse		
Horses Received	Barns	8:00 AM	10:00 AM
Wool Sheep	Show		
Show	Ring 2	10:00 AM	
Children's			
Entertainment &	Center	10:00 AM	2:00 PM
Tours	Stage		
C1 1 11 T 1	Show	11 20 434	
Shepherd's Lead	Ring 2	11:30 AM	
Breeding/Meat	Show	12:00 PM	
Goat Show	Ring 1	12.00 PM	
Livestock Skill-	North		
A-Thon	Cow	1:00 PM	8:00 PM
	Palace		
Ice Cream	Center	2:00 PM	
Contest	Stage	2.00 T WI	
	South		
Rabbit Hopping	Cow	3:30 PM	
	Palace		
Rabbit	South		
Showmanship &	Cow	4:00 PM	6:00 PM
Written Test	Palace		
Cavy Exhibits	South		
Received & In	Cow	4:00 PM	6:00 PM
Place	Palace		
Horse Show	Out	4 00 D) f	
(Outdoors)	Door	4:00 PM	
,	Ring		
Miss Baltimore	Center	5.00	
County Farm	Stage	5:00 рм	
Bureau Contest	_		
Swine Show	Show	6:00 PM	
	Ring 1		
Bingo	Center	7:00 PM	
4-H Youth	Stage Center		
		8:00 PM	10:00 РМ
Entertainment	Stage		

Saturday July 13, 2019

Event Location Start Time Time Pancake Breakfast Center Stage 7:30 AM 10:00 AM Livestock Skill- North Cow Palace PM Dairy Show Show Ring 1 9:00 AM Beef Show Show Ring 1 10:00 AM Rabbit & Cavy South side of Contest Cat Show Show Ring 3 2:00 PM Cat Show Show Ring 3 2:00 PM Small Engines & Garden Tractor Showmanship Showdown Show Ring 1 3:00 PM Bicycle Contest North Cow Palace Show Ring 1 3:00 PM Clover Pet Show Show Ring 1 3:00 PM Livestock Buyers Center Stage 6:00 PM Cat Cat And Livestock Auction Show Ring 2 6:45 PM TACK AND LIVESTOCK RELEASED EXACT TIME TO BE ANNOUNCED AFTER THE LIVESTOCK AUCTION Livestock Auction PM Center Stage 8:00 PM 10:00 PM 10:00 AM 10:00 AM 10:00 PM	Open to the Public 9:00 AM-10:00 PM					
Pancake Breakfast Livestock Skill- A-Thon Palace Dairy Show Dairy Steer Show Beef Show Robotics Pedal Tractor Contest Cat Show Small Engines & Garden Tractor Showmanship Showdown Bicycle Contest Clover Pet Show Bicycle Contest Clover Pet Show Cow Ring 1 Bicycle Contest Center Stage Cente	Event	Location	Start	End		
Breakfast Livestock Skill- A-Thon Palace Dairy Show Show Ring 1 Pairy Steer Show Show Rabbit & Cavy Show Cow Palace Pedal Tractor Contest Cat Show Small Engines & Garden Tractor Showmanship Showdown Bicycle Contest Clover Pet Show Clover Pet Show Show Ring 1 Divestock Buyers Reception TACK AND LIVESTOCK RELEASED EXACT TIME TO BE ANNOUNCED AFTER THE LIVESTOCK AUCTION 12:00 AM			Time	Time		
Livestock Skill- A-Thon Palace 9:00 AM 12:00 PM Dairy Show Show Ring 1 9:30 AM Beef Show Show Ring 1 10:00 AM Rabbit & Cavy South side of Cow Palace AM Robotics Center Stage 10:00 AM 1:00 PM Pedal Tractor Contest Cat Show Show Ring 3 2:00 PM Small Engines & Garden Tractor Showmanship Showdown Show Ring 1 3:00 PM Bicycle Contest North Cow Palace AM Robotics Center Stage 1:00 PPM Small Engines & Garden Tractor Contest Cat Show Show Ring 3 2:00 PM Small Engines & Garden Tractor Showmanship Showdown Show Ring 1 3:00 PM Livestock Buyers Center Stage 6:00 PM Livestock Buyers Center Stage 6:00 PM Reception Livestock Auction Show Ring 2 6:45 PM TACK AND LIVESTOCK RELEASED EXACT TIME TO BE ANNOUNCED AFTER THE LIVESTOCK AUCTION 4-H Youth Contex Stage 8:00 PM 10:00	Pancake	Canton Store	7.20 434	10:00		
A-Thon Palace 9:00 AM PM Dairy Show Show Ring 1 9:00 AM Dairy Steer Show Show Ring 1 9:30 AM Beef Show Show Ring 1 10:00 AM Rabbit & Cavy South side of 10:00 AM Robotics Center Stage 10:00 AM 1:00 PM Pedal Tractor Contest Center Stage 1:00 P PM Cat Show Show Ring 3 2:00 PM Small Engines & Garden Tractor Showmanship Showdown Show Ring 1 3:00 PM Bicycle Contest North Cow Palace 3:00 PM Bicycle Contest North Cow Palace 3:00 PM Clover Pet Show Show Ring 3 4:00 PM Livestock Buyers Center Stage 6:00 PM 6:45 PM Reception Livestock Auction Show Ring 2 6:45 PM TACK AND LIVESTOCK RELEASED EXACT TIME TO BE ANNOUNCED AFTER THE LIVESTOCK AUCTION 4-H Youth Context Stage 8:00 PM 10:00	Breakfast	Center Stage	7.30 AM	AM		
Dairy Show Show Ring 1 9:00 AM	Livestock Skill-	North Cow	0.00 AM	12:00		
Dairy Steer Show Show Ring 1 Beef Show Show Ring 1 Beef Show Show Ring 1 Rabbit & Cavy Show Cow Palace Robotics Center Stage Pedal Tractor Contest Cat Show Show Ring 3 Small Engines & Garden Tractor Showmanship Showdown Show Ring 1 Bicycle Contest Clover Pet Show Clover Pet Show Center Stage Show Ring 3 Show Ring 1 Show Ring 1 Show Ring 1 Show Ring 1 Show Ring 3 Show Ring 1 Show Ring 1 Show Ring 3 Show Ring 1 Show Ring 1 Show Ring 3 Show Ring 3 Show Ring 1 Show Ring 3 Show Ring 1 S	A-Thon	Palace	9.00 AM	PM		
Show Show Ring 1 9:30 AM Beef Show Show Ring 1 10:00 AM Rabbit & Cavy South side of 10:00 Show Cow Palace AM Robotics Center Stage 10:00 AM 1:00 PM Pedal Tractor Center Stage 1:00 P PM Cat Show Show Ring 3 2:00 PM Small Engines North Cow Palace 2:00 PM Tractor Showmanship Show Ring 1 3:00 PM Bicycle Contest North Cow Palace 3:00 PM Clover Pet Show Show Ring 3 4:00 PM Livestock Buyers Center Stage 6:00 PM 6:45 PM Clover Stage Show Ring 2 6:45 PM TACK AND LIVESTOCK RELEASED EXACT TIME TO BE ANNOUNCED AFTER THE LIVESTOCK AUCTION	Dairy Show	Show Ring 1	9:00 AM			
Beef Show Show Ring 1 10:00 AM Rabbit & Cavy South side of Cow Palace AM Robotics Center Stage 10:00 AM 1:00 PM Pedal Tractor Contest Cat Show Show Ring 3 2:00 PM Small Engines & Garden Tractor Showmanship Showdown Show Ring 1 3:00 PM Bicycle Contest North Cow Palace 3:00 PM Clover Pet Show Show Ring 3 4:00 PM Livestock Buyers Center Stage 6:00 PM Reception Livestock Auction Show Ring 2 6:45 PM TACK AND LIVESTOCK RELEASED EXACT TIME TO BE ANNOUNCED AFTER THE LIVESTOCK AUCTION	Dairy Steer	Chow Ding 1	0.20 414			
Rabbit & Cavy Show Cow Palace Robotics Center Stage Pedal Tractor Contest Cat Show Show Ring 3 Small Engines & Garden Tractor Showmanship Showdown Bicycle Contest Clover Pet Show Livestock Buyers Reception Livestock Auction Rabbit & Cavy South side of Cow Palace AM 1:00 PM 1:00 PM 1:00 PM 2:00 PM 2:00 PM 2:00 PM 3:00 PM 3:00 PM 6:45 PM TACK AND LIVESTOCK RELEASED EXACT TIME TO BE ANNOUNCED AFTER THE LIVESTOCK AUCTION 1:00 PM 1:00 P	Show	Show King 1	9.30 AM			
Show Cow Palace AM Robotics Center Stage 10:00 AM 1:00 PM	Beef Show	Show Ring 1	10:00 AM			
Robotics Center Stage 10:00 AM 1:00 PM	Rabbit & Cavy	South side of	10:00			
Pedal Tractor Contest Cat Show Show Ring 3 Small Engines & Garden Tractor Showmanship Showdown Bicycle Contest Clover Pet Show Livestock Buyers Reception Livestock Auction TACK AND LIVESTOCK RELEASED EXACT TIME TO BE ANNOUNCED AFTER THE LIVESTOCK AUCTION 1:00 P PM 2:00 PM 2:00 PM 2:00 PM 3:00 PM 3:00 PM 6:45 PM 6:45 PM 10:00	Show	Cow Palace	Ам			
Contest Cat Show Show Ring 3 Small Engines & Garden Tractor Showmanship Showdown Bicycle Contest Clover Pet Show Ring 3 Center Stage North Cow Palace Show Ring 1 Show Ring 1 Show Ring 1 Show Ring 3 Clover Pet Show Palace Clover Pet Show Show Ring 3 Center Stage Center Stage Show Ring 3 Center Stage Show Ring 2 Center Stage Show Ring 2 Center Stage Center Stage Show Ring 2 Center Stage Center	Robotics	Center Stage	10:00 AM	1:00 рм		
Contest Cat Show Show Ring 3 Small Engines & Garden Tractor Showmanship Showdown Bicycle Contest Clover Pet Show Livestock Buyers Reception Livestock Auction TACK AND LIVESTOCK RELEASED EXACT TIME TO BE ANNOUNCED AFTER THE LIVESTOCK AUCTION 2:00 PM 2:00 PM 2:00 PM 3:00 PM 3:00 PM 6:45 PM 6:45 PM 6:45 PM TACK AND LIVESTOCK RELEASED EXACT TIME TO BE ANNOUNCED AFTER THE LIVESTOCK AUCTION	Pedal Tractor	Camtan Stage	1.00 D m			
Small Engines & Garden Tractor Showmanship Showdown Bicycle Contest Clover Pet Show Show Ring 3 Livestock Buyers Reception Livestock Auction TACK AND LIVESTOCK RELEASED EXACT TIME TO BE ANNOUNCED AFTER THE LIVESTOCK AUCTION 2:00 PM 2:00 PM 2:00 PM 2:00 PM 2:00 PM 6:45 PM 6:45 PM 6:45 PM TACK AND LIVESTOCK RELEASED EXACT TIME TO BE ANNOUNCED AFTER THE LIVESTOCK AUCTION	Contest	Center Stage	1:00 P PM			
& Garden Tractor Showmanship Showdown Bicycle Contest Clover Pet Show Livestock Buyers Reception Livestock Auction TACK AND LIVESTOCK RELEASED EXACT TIME TO BE ANNOUNCED AFTER THE LIVESTOCK AUCTION 10:00 10:00	Cat Show	Show Ring 3	2:00 рм			
Tractor Showmanship Showdown Bicycle Contest Clover Pet Show Show Ring 3 Livestock Buyers Reception Livestock Auction TACK AND LIVESTOCK RELEASED EXACT TIME TO BE ANNOUNCED AFTER THE LIVESTOCK AUCTION Palace 3:00 PM 3:00 PM 6:45 PM 6:45 PM 6:45 PM TACK AND LIVESTOCK RELEASED EXACT TIME TO BE ANNOUNCED AFTER THE LIVESTOCK AUCTION 4-H Youth	Small Engines	Na wila Cara				
Tractor Showmanship Showdown Bicycle Contest Clover Pet Show Show Ring 3 Livestock Buyers Reception Livestock Auction TACK AND LIVESTOCK RELEASED EXACT TIME TO BE ANNOUNCED AFTER THE LIVESTOCK AUCTION 4-H Youth Show Ring 1 3:00 PM 3:00 PM 6:45 PM 6:45 PM 6:45 PM TACK AND LIVESTOCK RELEASED EXACT TIME TO BE ANNOUNCED AFTER THE LIVESTOCK AUCTION	& Garden		2:00 рм			
Showdown Bicycle Contest North Cow Palace Clover Pet Show Show Ring 3 4:00 PM Livestock Buyers Reception Livestock Auction TACK AND LIVESTOCK RELEASED EXACT TIME TO BE ANNOUNCED AFTER THE LIVESTOCK AUCTION 4-H Youth Conter Stage 8:00 PM 10:00	Tractor	Parace				
Showdown Show Ring Showdown Show Ring Showdown Show Ring Show Ri	Showmanship	Chow Ding 1	2,00 m.			
Clover Pet Show Show Ring 3 4:00 PM Livestock Buyers Center Stage 6:00 PM 6:45 PM Reception Livestock Auction Show Ring 2 6:45 PM TACK AND LIVESTOCK RELEASED EXACT TIME TO BE ANNOUNCED AFTER THE LIVESTOCK AUCTION 4-H Youth Center Stage 8:00 PM 10:00	Showdown	Show King 1	3:00 PM			
Clover Pet Show Show Ring 3 4:00 PM Livestock Buyers Center Stage 6:00 PM 6:45 PM Reception Livestock Auction Show Ring 2 6:45 PM TACK AND LIVESTOCK RELEASED EXACT TIME TO BE ANNOUNCED AFTER THE LIVESTOCK AUCTION 4-H Youth Center Stage 8:00 PM 10:00	Bicycle Contest		3:00 pm			
Livestock Buyers Reception Livestock Auction TACK AND LIVESTOCK RELEASED EXACT TIME TO BE ANNOUNCED AFTER THE LIVESTOCK AUCTION 4-H Youth Center Stage 6:00 PM 6:45 PM 6:45 PM 6:45 PM 6:45 PM 10:00						
Buyers Center Stage 6:00 PM 6:45 PM Reception Livestock Auction Show Ring 2 6:45 PM TACK AND LIVESTOCK RELEASED EXACT TIME TO BE ANNOUNCED AFTER THE LIVESTOCK AUCTION 4-H Youth Center Stage 8:00 PM 10:00		Show Ring 3	4:00 рм			
Reception Livestock Auction TACK AND LIVESTOCK RELEASED EXACT TIME TO BE ANNOUNCED AFTER THE LIVESTOCK AUCTION 4-H Youth Contex Stage 8:00 pm 10:00						
Livestock Auction TACK AND LIVESTOCK RELEASED EXACT TIME TO BE ANNOUNCED AFTER THE LIVESTOCK AUCTION 4-H Youth Contex Store 8:00 pm 10:00	•	Center Stage	6:00 рм	6:45 рм		
Auction Show Ring 2 6:45 PM TACK AND LIVESTOCK RELEASED EXACT TIME TO BE ANNOUNCED AFTER THE LIVESTOCK AUCTION 4-H Youth Store 8:00 PM 10:00						
TACK AND LIVESTOCK RELEASED EXACT TIME TO BE ANNOUNCED AFTER THE LIVESTOCK AUCTION 4-H Youth Contact Stage 8:00 pm 10:00		Show Ring 2	6:45 PM			
EXACT TIME TO BE ANNOUNCED AFTER THE LIVESTOCK AUCTION 4-H Youth 8:00 pm 10:00						
4-H Youth Center Store 8:00 pm 10:00						
4-H Youth Center Store 8:00 pm 10:00						
Contar Store X:111 PM 10:00	L	IVESTOCK AUC	TION			
I Contor Storo X'III PM	4-H Youth	G . G.	0.00 m -	10:00		
	Entertainment	Center Stage	8:00 PM			

Sunday July 14, 2019

Closed to the Public

Event	Start Time	End Time	
Fair Clean-Up	9:00 AM	12:00 PM	
Livestock/Tack Released; Stack Pens/Cages	9:00 AM	12:00 PM	
Indoor Exhibits Released	9:00 AM	12:00 PM	

LIVESTOCK EXHIBITORS MUST BE PRESENT ON SUNDAY MORNING FOR CLEAN UP AND SIGN OUT WITH THE SUPERINTENDENT ABSENT EXHIBITORS WILL FOREFEIT PREMIUMS

2019 Baltimore County 4-H Fair Special Events Timonium State Fairgrounds

PICNIC SUPPER

Thursday, July 11

Seating begins at 5:30 PM

Tickets available at the door

Menu pending

CAKE AUCTION

THURSDAY, JULY 11 at 7:00pm FOLLOWING THE PICNIC SUPPER

4-H members auction their prize-winning desserts.

Place your bid and join the Excitement and Fun while contributing to the youth of Baltimore County!

BASKET BINGO

Friday, July 12 at 7:00 PM

Cow Palace: Admission: \$15.00 in advance, \$20.00 at the door, 20 games of bingo, jackpot games and more!!

Bring Your Friends to a Night of Fun and Laughter!

FASHION REVUE

THURSDAY, JULY 11 at 5:00pm CENTER STAGE in the COW PALACE

Watch 4-H members present a fantastic Fashion Show!

Livestock Auction SATURDAY, JULY 13th

6:00pm BUYER RECEPTION 6:45pm AUCTION

An auction of the finest quality beef, lamb, pork, poultry and goat livestock projects raised and fed by 4-H youth, evaluated for marketability and top yield

PANCAKE BREAKFAST

SATURDAY, JULY 13 7:30-10am

Pancakes, Sausage, Juice, Milk or Coffee \$5 per person Children under 3 – free

DEPARTMENT SUPERINTENDENTS 2019

Ag Commodities	Deborah Miller	410-357-8366
Animal Costume	Jamie Condon	410-960-7019
	Libby Fox	410-882-5868
Art	Megan Olson	410-409-1610
	Kris Olson	240-353-7030
Beef	Emma Foster	443-257-5061
	Amy Weinreich	443-465-2957
Bicycle Contest	Matt Leach	
	Sarah Snyder-Firestone	
Bucket of Junk	Arlene Sheats	410-292-1967
Bucket of Funk	Shelby Sheats	410-302-3778
Cats	Kevin Frick	410-433-2970
	Jill Frick	
Champion Chow	Janice Coroneos	410-215-4412
_	Kim Fox	443-527-2228
Clothing	Jamie Frank	410-215-3525
Clovers	Jolene Campbell	410-252-6860
Clover Pet Parade	Jennifer Brown	443-632-7316
Communications	4-H Office	410-887-8090
	Doug Ryndak	443-604-0639
Dairy Goats	Jennifer Ryndak	410-829-6698
	Mike Spencer	410-785-3389
Dairy Heifers &	Laura Wheeler	717-825-6304
Cows	Emma Foster	443-257-5061
D : G:	Emma Foster	443-257-5061
Dairy Steers	Amy Weinreich	443-465-2957
	Laura Wheeler	717-825-6304
Dogs – Obedience	Melissa Breidenstein	443-286-0204
Fitting & Showing	Jackie Levin	410-357-5208
	Kathy Burgesen	410-561-1582
Animal Education Posters	Sarah O'Brien	443-841-9238
	Laura Kefauver	443-604-4926
Fashion Revue	Angela Kirk	410-804-5338
	Kate Stegmayer	410-357-5994
	Terry Madigan	
Flowers	Cheryl Cashman	410-733-4499
		410-504-3143
	Diane Wright Anita Thomas	410,252,3229
Foods	David Thomas	410-877-2872
1.00ds	James Thomas	410-877-2872
	James Thomas	410-877-2872

Hobbies & Crafts	Joyce Truxel	410-458-5336	
	Ann Price-Davis	410-785-5729	
Home Environment	Karen Donahue	410-661-1693	
& Family Life	Tiffany Kaminsky		
Horse and Pony	Carrie O'Meara	410-961-3041	
English & Western	Yanett Fiedler	443-204-4217	
English & Western	Shannon Fiedler	443-204-4284	
	Shelby Sheats	410-302-3778	
Ice Cream Contest	Samantha Preston	410-357-5002	
	Janice Coroneos	410-215-4412	
T' 1	Brooke Cashman	410-252-0403	
Livestock Skill-A-Thon	Lisa Wheeler	410-800-5105	
Marksmanship	Josh Frank	443-726-4069	
Meat Goats	Laura Wheeler	717-825-6304	
	Lisa Wheeler	410-800-5105	
	Dale Wheeler	443-392-8100	
Pedal Tractor	David Thomas	410-877-2872	
Contest	James Thomas	410-877-2872	
Photography	Dani Coroneos	410-852-2362	
Thotography	Allyson Washington	443-831-4660	
Poultry	Robb & Leah Soucy	443-834-2878	
Projects by Clubs	Arlene Sheats	410-292-1967	
Rabbits & Cavies	John & Sarah	443-835-8760	
	O'Brien	410-472-3634	
Record Books	4-H Office	410-887-8090	
Scarecrow Making	Samantha Preston	410-357-5002	
Science	Michael Meadows	443-845-2635	
Sheep – Wool	Sara Ani	410-764-0074	
Sheep – Market	Lisa Wheeler	410-800-5105	
Shepherds Lead	Sara Ani	410-764-0074	
Small Engines &	Richard Strohmer	410-746-1514	
Garden Tractors	Kyle Condon	410-960-9041	
Swine	Brenda Strohmer	410-790-7248	
	Bud Strohmer	410-922-5060	
Vegetables	Wendy Dilworth	410-887-8090	
Visual Presentations	4-H Office	410-887-8090	



2019 BALTIMORE COUNTY 4-H FAIR COMMITTEES

	Laura Kefauver	443-604-4926
Agro Land	Ruth Ann Langlotz	410-329-6370
	Lynne Thomas	410-877-2872
	Brenda Strohmer	410-790-7248
Audit/Budget/Finance	Bill Langlotz	410-329-6370
	Amy Weinreich	443-465-2957
Bingo	Arlene Sheats	410-292-1967
Cake Auction	Donna Gill	410-922-5193
Cake Auction	Mary Meadows	410-795-9556
Corn Hole Tournament	Shelby Sheats	410-302-3778
Flea Market	Nicki Coroneos	410-215-4412
Entertainment & Youth	Doug Ryndak	443-604-0639
Activities	Jennifer Ryndak	410-829-6698
	-	
Evaluation of Fair	Tracey Adams	301-335-3313
	Brenda Strohmer	410-790-7248
Fair Catalog	Arlene Sheets	410-292-1967
Tall Catalog	Jenifer Ryndak	410-829-6698
	Tracey Adams	301-335-3313
Fair Oversight Commi		
Brenda Strohmer – C		410-790-7248
Amy Weinreich – Co		443-465-2957
Carrie O'Meara – He		410-961-3041
John O'Brien – Cow		443-835-8760
Vernelle Hawkins –	•	410-887-8090
Bob Powers – Altern	ate	443-865-5420
Fair Show Recorder	Jim & Valerie Harlan	410-561-1217
Flea Market	Dave Heart	
Food Vendor	Jennifer Ryndak	410-829-6698
	Jamie Condon	410-960-7019
Fundraising	Donna Brown	443-632-7316
	Arlene Sheats	410-292-1967
Ingunonas	Bill Langlotz	410-329-6370
Insurance	Tracey Adams	301-335-3313
Judges Dinner	Ruth Ann Langlotz	410-329-6370
Liaison – Indoor	Janice Coroneos	410-215-4412
Liaison - Livestock	Dale Sheats	443-714-2399

	Dale Sheats	443-714-2399
Livestock Auction	Bob Powers	443-865-5420
	Brenda Strohmer	410-790-7248
Livestock Buyers	I C I	410.060.7010
Reception	Jamie Condon	410-960-7019
Livestock	Dale Sheats	443-714-2399
Department	Brenda Strohmer	410-790-7248
Logistics	Amy Weinreich	443-465-2957
Nominating	Tracey Adams	301-335-3313
OCC - M	Jim & Valerie	
Office Manager	Harlan	410-561-1217
Operating		
Procedures	Bill Langlotz	410-329-6370
Troccdures	_	
Overnight	Dani Coroneos	410-785-2413
Overnight	John O'Brien	443-835-8760
Pancake Breakfast	Dale Sheats	443-714-2399
Picnic Supper	4-H All Stars	
	Tracey Adams	301-335-3313
	John O'Brien	443-835-8760
	Jamie Condon	410-960-7019
Scheduling	Janice Coroneos	410-215-4412
	Jennifer Ryndak	410-829-6698
	Brenda Strohmer	410-790-7248
	Anita Thomas	410-877-2872
	Jamie Condon	410-960-7019
Social Media	Brenda Strohmer	410-790-7248
	Brooke Cashman	410-252-0403
Sponsorship	Donna Brown	443-632-7316
ı r	Jamie Condon	410-960-7019
Tours of the Fair	4-H Office	410-887-8090
Website Manager	Kyle Condon	410-960-9041

GENERAL RULES AND REGULATIONS

- 1. Alcoholic beverages and controlled dangerous substances (drugs) are **not** allowed on the fairgrounds. Violators will be removed from premises. No smoking permitted in buildings & barns.
- 2. Anyone exhibiting or participating in activities at the Baltimore County 4-H Club Fair MUST abide by all General Rules and Department Rules and is responsible to the Baltimore County 4-H Club Fair Association Officials.
- 3. Disorderly or disrespectful conduct will not be permitted.
- 4. Any violation of the 4-H Behavioral Expectations and Code of Conduct will be addressed to the Fair Association Board and may result in one or more of the following:
 - a. Exhibitor will be placed on probation for duration of the Fair.
 - b. Exhibitor will be removed from activity or event.
 - c. Exhibitor will forfeit all ribbons, premiums and trophies.
 - d. Exhibitor will be disqualified from the Fair.

The Fair Board reserves the right to interpret all rules and regulations and resolve situations which may arise and is not restricted by the lack of a rule or regulation.

- 5. All Exhibitors must have been enrolled in a Baltimore County 4-H Club on or before May 1 of the current year.
- 6. All exhibits must be the result of the current year's club work. (August 2018 July 2019).
- 7. Only entries in Class Lists will be accepted. Each entry must meet the specification of the class in which it is entered.
- 8. Competent Judges will be selected and their decisions will be final.
- 9. No department or exhibitor is to use latex balloons in decorations.
- 10. Indoor project exhibits will be judged on Dual System. Exhibits within a class are judged according to set of standards, and Gold, Silver or Bronze ribbons awarded. The exhibits will then be compared to each other and ribbons awarded to top placements. This group receives premium money. If warranted, Judges have privilege of not awarding first place.
- 11. **PREMIUMS:** Due to proposed Maryland budgetary constraints that are beyond the control of the Baltimore County 4-H Fair Board, the Board reserves the right to withhold a portion of premium monies, up to and including all of an exhibitor's earned premium payment, for the 4-H Fair.
- 12. Except where stated in a Department's rules, exhibitors will forfeit all Premium Money, Ribbons and Trophies, on all of their projects exhibited if they remove any one or all of their Indoor Exhibit(s) or Animal Exhibit(s) BEFORE designated release times stated in the Fair Schedule, NO EXCEPTION WILL BE MADE FOR AN EARLIER RELEASE.
- 13. Not more than (1) entry per class may be exhibited by any (1) exhibitor except: Beef, Cats, Dairy Goats, Dairy Steers, Sheep, Swine, Meat Goats, Rabbits & Poultry. See Department rules for

exceptions. Exhibitors with more than one entry in a class may have another 4-H exhibitor of the same age or younger show an animal.

- 14. All reasonable precautions will be taken for the safety of people while on the Fairground's property but the Fair Board Association will not be responsible for injury to any person.
- 15. Every animal and article upon the grounds will be under the control of the Fair Board Association, and while every precaution will be taken for the safekeeping of same, the Association will not be responsible for any damage or accident which may occur.

16. ENTRY Deadline June 1ST

- a. Entries made online at www.baltimorecounty4hfair.com. Online Entries close June 1st at 11:59pm.
- b. Exhibitors will be limited to one entry per class unless otherwise indicated.
- c. Entry fees must be paid in full by June 1st. Cash, check or money order is to be mailed to: VALERIE HARLAN, 129 Greenmeadow Drive, Timonium, MD 21093-3454, and <u>RECEIVED</u> BY JUNE 1st of the current year.
- d. Youth entering animals must include a signed MD 4-H Show Ring Code of Ethics. Access the form at www.baltimorecounty4hfair.com or contact your Club Leader.
- e. All animal exhibits must obtain approved health papers for their species. Exhibitors must submit a copy of their health papers on arrival. Health papers must be available for the entire time the animal is housed on the fairgrounds for inspection by official veterinarian.
 - Entries for <u>Fashion Revue</u> DEPT 42 must be mailed and received by June 1st in accordance with department rules.
 - Contests accept entries up to ½ hour prior to event at the Information Desk or to Superintendent:

DEPT 36 – Pedal Tractor Contest
 DEPT 37 - Bicycle Safety
 DEPT 49 - Scarecrow Making
 DEPT 39 - Clover Pet Show/Parade
 DEPT 51 - Small Engines/Garden Tractors

- 17. In Departments divided into Junior and Senior classes: A Junior is between the ages of 8 and 13 years and a Senior is between the ages of 14 and 18 years as of January 1 of the current year. For Departments with Junior, Intermediate and Senior classes: A Junior is between the ages of 8 and 10 years, an Intermediate is between the ages of 11 and 13 years, and a Senior is between the ages of 14 and 18 years as of January 1 of the current year. A 4-H member may exhibit in a Class above his/her age level, but may not enter in a Class designated for a younger age group. The 4-H member may not enter the same type item in two different age divisions.
- 18. Only the 4-H exhibitor will be permitted to work on his or her own entries.
- 19. Exhibitors of animals must furnish their own food and bedding. Animals should be kept in their pens or designated areas at all times except for show time or walking to the wash racks. Animals should never be walked or ridden in other areas of the barns or Fairgrounds. This is for the safety of both the General Public and the Animal.
- 20. Animal Exhibitors must have registration and health papers available at all times.
 - ALL REQUIRED EAR TAGS (farm tag, 4-H tag, RFID tag, scrapie tag) MUST BE IN PLACE PRIOR TO ARRIVAL AT THE FAIRGROUNDS. Animals without required tags upon arrival to the Fairgrounds will not be permitted on the grounds. In the event that any animal loses the

- tag prior to the Fair, the 4-H Extension Educator must be notified immediately.
- In addition, ALL Cattle and Swine (registered or commercial) must have the US official RFID tag via the producer or vet as required by MDA.
- All sheep and goats are required to have appropriate scrapie identification.
- Horses must be accompanied by a valid Coggins Test done within 12 months.
- Poultry must arrive with test results of negative testing for Pullorum-Typhoid & Avian Influenza.
- Rabbits must arrive with an individual identification of each animal; a tag, tattoo or microchip if the exhibitor provides the reader.

21. NO SALE OR ADVERTISEMENT OF ANIMALS PERMIITED EXCEPT THROUGH THE LIVESTOCK SALE.

- 22. With prior approval of the exhibitor, exhibits may be used for judging classes during Judging Contests.
- 23. **SHOW ATTIRE:** The following prescribed show attire is required for all exhibitors in Fitting and Showmanship, Breed classes, Market classes and Livestock Sale:
 - No farm names or other identification shall appear on show uniforms.
 - Exhibitor should portray a clean, neatly groomed and attired appearance.
 - Safe, appropriate attire, including footwear is required at all times.
 - Shirts must have collars. No spaghetti straps, tank tops, or exposed midriffs.
 - Shirts must be tucked in and no undergarments may be showing.
 - No shorts will be allowed.
 - Caps or other headwear shall not be worn in the show ring, except for approved headgear in the Horse Show.

EXHIBITORS NOT ADHERING TO THE SHOW ATTIRE requirements will be excused from the show ring and forfeit their premiums.

- a. **Livestock Exhibitors (alpaca, beef cattle, sheep, meat goats, and swine**) are required to wear the following uniform for all classes:
- Male -Khaki or green trousers. Belt, if trousers have belt loops. White shirt with collar, tucked in. Green or black neckpiece. Approved neckpieces include: neck tie, bow tie, bolo tie or a tied bandana. Jewelry does not qualify as a neckpiece no exceptions.
- Female- Khaki or green slacks or skirt (not above the knees). Belt, if slacks have belt loops. White shirt with a collar (no tight fit), tucked in. Green or black neckpiece. Approved neckpieces include: neck tie, bow tie, bolo tie or a tied bandana. Jewelry does not qualify as a neckpiece no exceptions.
- b. **Dairy cattle and dairy goat exhibitors** are required to wear the following uniform for all classes:
- Male White trousers. Belt, if trousers have belt loops. White shirt with a collar, tucked in. Green or Black neckpiece. Approved neckpieces include: neck tie, bow tie, bolo tie or a tied bandana. Jewelry does not qualify as a neckpiece no exceptions.
- Female White slacks or skirt (not above the knee). Belt, if slacks have belt loops. White shirt (no tight fit) tucked in. Green or black neckpiece. Approved neckpieces include: neck tie, bow tie, bolo tie or a tied bandana. Jewelry does not qualify as a neckpiece no exceptions.

- 24. <u>PREMIUM AND SALE CHECKS MUST BE CASHED WITHIN 90 DAYS OF ISSUE DATE OR</u> CHECKS WILL BE VOIDED AND NOT RE-ISSUED.
- 25. Bicycles will be allowed at the Fair only during the Bicycle Safety Contest. At all other times they must be parked.
- 26. NO COMPANION ANIMALS ALLOWED. Only animals (beef, cat, dairy, goat, horse, poultry, rabbit, sheep, swine) entered and being shown are permitted on the fair grounds. Only Dogs entered in the Dog Show will be allowed on the Fairgrounds and only during the Dog Show. Public's use of Assistant and Seeing Eye Dogs is permitted.
- 27. The Fairgrounds will be closed to the public, vendors and exhibitors not authorized to remain overnight (as per rule #28) between 11pm and 6 am each night.
- 28. Protests must be submitted in writing to a member of the Baltimore County 4-H Club Fair Association Board within 24 hours of the incident or appeal in dispute. The reason that prompted the complaint or appeal must be clearly stated and supported by fact. A fee of \$100.00 must accompany the complaint or appeal. The Fair Board will render a decision as soon as possible after receiving the protest. The fee will be returned if the decision is in favor of the complainant. The decision of the Board will be final.
- 29. No skateboards, roller blades, scooters, skates or glass beverage containers are allowed on the Fairgrounds at any time.

30. Overnight - Exhibitors & Adults: Objective of Staying Overnight

To reinforce the responsibility of animal care and ownership and to ensure the safety and health of animals in their respective area. Overnight is not intended as a social event.

ONLY LIVESTOCK EXHIBITORS WILL BE ALLOWED TO STAY OVERNIGHT.

OVER NIGHT HOURS: The Fairgrounds will be closed between 11:00pm and 6:00am **for anyone not authorized to remain overnight.**

<u>VIOLATIONS</u>: Any violation of the rules will be addressed to the Fair Board and may result in one or more of the following:

- 1. Member will be placed on probation for the duration of the Fair.
- 2. Member will be removed from activity or event.
- 3. Member will forfeit all ribbons, premiums, and trophies.
- 4. Member will be disqualified from the Fair.
- 5. Member will be disqualified from entering the Livestock Sale.

CHAPERONES:

- 1. There shall be a ratio of one adult for every three members regardless of members' ages.
- 2. All adult Chaperones must be UME approved volunteers.
- 3. Parents are welcome to stay with their own children, but cannot be responsible for other children if not a UME approved volunteer.
- 4. All UME Volunteers and Parents staying overnight must mail to Valerie Harlan by June 1 a completed Health Form and Adult Release Form.
- 5. Parents or emergency contact MUST remain available in the event a child must be sent home for any reason. The parent/child remains responsible for the welfare of their animal(s).

RULES OF CONDUCT FOR MEMBERS:

- 1. A curfew of 11:00pm will be enforced. All members must be in their designated area by that time, and remain there until morning.
- 2. Grooming of animals must cease at least 30 minutes prior to the 4-H'ers reporting to their designated sleeping areas.
- 3. Anyone not staying overnight must be off the Fairgrounds at least 30 minutes prior to 4-H'ers reporting to their designated sleeping areas.
- 4. Alcohol and other recreational and/or controlled dangerous substances are prohibited.
- 5. Smoking will NOT be allowed.
- 6. Members must have completed the Health Form and Behavioral Expectations Agreement through the MD 4-H online enrollment system. You must abide by the requirements of your Behavioral Expectations agreement. The Youth Release Form must be mailed to Valerie Harlan by June 1st.
- 7. Members are discouraged from bringing vehicles to the Fairgrounds. Those who do must give the keys to the designated Chaperone by 10:00 pm.
- 8. Members are responsible for cleaning up their areas, trash from the Fairgrounds and the bathrooms.

FAIR OVERSIGHT COMMITTEE

DECISIONS MADE BY THE FAIR OVERSIGHT COMMITTEE SHALL BE FINAL AND BINDING

The Fair Oversight Committee will be established by the Board of Directors of the Baltimore County 4-H Fair Association. The committee shall have the authority to decide the following:

- Cases of alleged violations of the practices & procedures as defined in the MD 4-H Code of Animal Science Ethics.
- Cases of alleged rules and regulations violations and incidents involving alleged misconduct or unsportsmanlike behavior which are pertinent to the livestock and small animal shows and competitions held at and/or in connection with the Baltimore County 4-H Fair.

The Fair Oversight Committee will consist of five (5) members as follows:

Two (2) members shall be appointed from the Board of Directors of the Baltimore County 4-H Fair Association. Of these two members, one shall be the Fair Board President who shall be the Chairman of the Fair Oversight Committee and one shall be one other member of the Board.

Two (2) members shall be appointed from animal Departments of Beef, Dairy, Goats, Horse, Poultry, Rabbits, Sheep, Swine, Dogs and Cats. Members may not be from the same Department. One (1) member shall be appointed from the Baltimore County 4-H Faculty (or their designated alternate). One alternate will be selected to replace any committee member when the violation/incident under review is either from the Department of the member or concerns a person related to the member.

A quorum of the Fair Oversight Committee will require three (3) of the five (5) appointed members to be present at convened meetings. Minutes shall be taken at all meetings of the Fair Oversight Committee and will become a permanent record of the business of the Fair Association. The minutes shall be given to and permanently kept by the current Secretary of the Board of Directors.

Violations of practices and procedures as defined in the MD 4-H Code of Animal Science Ethics will

result in the following immediate actions carried out by the Fair Oversight Committee:

- Expulsion of the exhibitor as well as the animal(s) to be shown by the exhibitor in all 4-H/FFA shows and competitions at and/or in connection with the current Baltimore County 4-H Fair.
- Forfeiture of all Baltimore County 4-H Fair Premiums and awards given for Baltimore County 4-H Fair entries.

Baltimore County 4-H Fair Eligibility Requirement

To further achieve the goals of the Maryland 4-H Youth Development Program, the Baltimore County 4-H Fair Board has adopted an eligibility requirement for 4-H County Fair Exhibitors.

All 4-H youth, ages 8 to 18, who exhibit in the **2019 Baltimore County 4-H Fair** are required to complete and submit to the Baltimore County 4-H Office one completed project record in order to be eligible to show at the **2020 Baltimore County 4-H Fair**.

- All 4-H Horse exhibitors are required to complete the horse project as per Maryland State 4-H rule.
- All 4-H Livestock Sale participants are required to complete one project per species sold at auction per Livestock Sale rule #1.

Note: 4-H exhibitors who fulfill one or both of the above rule requirements meet the Fair Board's eligibility requirement.

All non-horse/non-Livestock Sale 4-H exhibitors are required to complete at a minimum, one project record on a fair exhibit or competition (e.g., Bicycle contest) of their choice. All 4-H youth are encouraged to exceed the Fair Board's required 1 project completion by completing a Record Book or a Sr. Portfolio.

NOTE: Fair participation includes competitions held prior to the Fair including: Fashion Revue; Champion Chow, Public Speaking, Demonstration & Visual Presentation, and Marksmanship.

Project Record Completion Requirements

- 1. Complete the Project Record Form
- 2. Record project exhibits or competition
- 3. Give a project related demonstration or illustrated talk to an audience of 3 or more non-related people



2019 MARYLAND ANIMAL HEALTH FAIR AND SHOW REQUIREMENTS (COMAR 15.11.14.06)

MDA Website: http://mda.marvland.gov/AnimalHealth/Pages/default.aspx

Effective: January 1, 2019

Order 05-2018: Order of the Secretary Governing the Movement of Poultry and Hatching eggs into Maryland, and Implementing Certain Biosecurity Requirements

Order 06-2018: Order of the Secretary Governing Auction Markets, Live Bird Markets and Other Markets Where Poultry Is Brought For Exhibition or Sale

IMPORTANT 2019 ANIMAL HEALTH REQUIREMENTS TO MENTION:

1. LIVESTOCK- NO CHANGE

- ➤ All cattle and swine must have a RFID ear tag for official identification.
- Livestock petting zoos will be allowed with proper CVI and self-certification documents.

2. POULTRY-AI TESTING

- ➤ IN-STATE AI TESTING: Maryland poultry will require 15 birds or up to 15 birds in the flock if fewer than 15 birds within 21 days prior to the exhibition.
- > OUT OF STATE AI TESTING: Out of state poultry will require 30 birds or up to 30 birds in the flock within 21 days prior to the exhibition.

The Maryland Department of Agriculture's (MDA), Animal Health Program strives to safeguard Maryland's animal industries at our fairs and shows. With an increased potential of disease transmission occurring when large numbers of animals gather for exhibition, MDA has set forth requirements for exhibitors to follow at Maryland fairs and shows. As an exhibitor, you can help reduce the potential risk of introduction and spread of infectious and/or contagious diseases by following the species-specific health requirements as below.

Maryland Law provides penalties for violations of Animal Health Law and Regulations.

LIVESTOCK AND POULTRY FAILING TO MEET COMPLETE DOCUMENTATION OF ALL REQUIREMENTS WILL BE DENIED ENTRY OR REMOVED FROM THE EXHIBITION - "REJECTED." SEE ANIMAL REJECTION POLICY UNDER GENERAL REQUIREMENTS FOR EXHIBITORS.

REQUIREMENTS FOR SPONSORS OF A LIVESTOCK/POULTRY EXHIBITION (COMAR 15.11.14.05)

- 1. Notification: Exhibit sponsors must notify the Maryland Department of Agriculture (MDA), Animal Health Program Headquarters, 50 Harry S. Truman Parkway, Annapolis, MD 21401, of intent to sponsor an event that includes the exhibition of livestock or poultry no less than 30 days before the proposed event. Call 410-841-5810 to request an EXHIBITION NOTIFICATION form or go to MDA's website: http://mda.maryland.gov/animalhealth/pages/fairs -shows.aspx
- 2. **Reporting:** Sponsors must report to the Department any animal from the exhibition suspected of having or showing obvious, apparent, or known signs of a contagious or infectious disease and/or deaths; and exclude from the exhibition premises any animals having obvious, apparent, or known signs of a contagious or infectious disease. A summary of all disease events shall be provided to MDA, in the form of an **ANIMAL INCIDENT REPORT**. Call 410-841-5810 to request an **ANIMAL INCIDENT REPORT** form or go to MDA's website:

http://mda.maryland.gov/AnimalHealth/Pages/Fairs-Shows.aspx

- Records: Exhibit sponsors must maintain a report of the owner, premises, location and species of all
 animals attending the exhibition and provide this report upon request by
 MDA.
- 4. **Exemptions:** Exemptions of this regulation may be granted. (Refer to *COMAR* 15.11.14.05)

GENERAL REQUIREMENTS FOR EXHIBITORS OF ALL ANIMAL SPECIES (COMAR 15.11.14.04-06)

Exhibitors at state, county, and district fairs, along with other livestock exhibitions, expositions, and shows are required to comply with regulatory provisions of the State of Maryland relating to animal health as noted in COMAR 15.11.14.04-06. These general requirements are summarized below. **Requirements Apply to All Livestock and Poultry**: Livestock is defined as those species of animals used for human food or fiber or those species of animals used for service to humans. This includes but is not limited to cattle, sheep, new world camelids (llamas, alpacas, vicunas, and guanacos), goats, bison, privately owned cervids, swine, equine, and rabbits. Livestock does not include dogs, cats and exotic pets. Poultry is defined as any living domestic bird raised for food or other purposes including, but not limited to, chicken, turkeys, ostriches, emus, rheas, cassowaries, any other ratite, waterfowl and game birds.

 DOCUMENTATION: Documentation is required for entry of all livestock and poultry and is described below. Examples of forms can be obtained by visiting MDA website: http://mda.maryland.gov/animalhealth/pages/fairs -shows.aspx

For out of state animals, see species specific out of state requirements. **Upon request, a person who exhibits livestock shall present for inspection all reports, test charts, and appropriate health certificates required to accompany the livestock and poultry.**

- 2. CERTIFICATE OF VETERINARY INSPECTION is required for most entries.
 - a. **MARYLAND ENTRIES:** All Maryland entries must be accompanied by a Maryland Certificate of Veterinary Inspection (CVI) for show, except poultry, equine and rabbits.
 - The Maryland CVI is valid for 120 days for fairs and shows, providing that the status of the herd or animal(s) does not change.
 - The Maryland CVI is a legible record, made on an official Maryland State form, issued by an accredited veterinarian, issued for animals being shown within the state and not crossing a state line, which shows that the animals listed thereon meet the health requirements of the state of Maryland.
 - The Maryland CVI must be filled out, completed and signed by a Maryland accredited veterinarian using the proper selected report on the CVI form. Each animal must be properly

- identified on the CVI. The veterinarian must select if this document is for interstate travel, fair and exhibition season, equine, sale or other (with explanation).
- The veterinarian is required to send the original top (white) copy to MDA Headquarters within 7 days of completion, the middle (yellow) transport copy is to be retained by the owner of the livestock and the last (pink) copy is for the veterinarian's records.
- b. **OUT-OF-STATE ENTRIES:** All out-of-state entries must be accompanied by an **Interstate Certificate of Veterinary Inspection**, except poultry and rabbits, or equine originating from Delaware, New Jersey, Pennsylvania, Virginia or West Virginia (equine coming from these states must have a valid Equine Infectious Anemia test report to enter).
 - The Interstate CVI is valid for no more than 30 days from the date of inspection.
 - An **Interstate CVI must be legible**, made on an official form of the state of origin, issued by an accredited veterinarian, and issued for animals being imported to this state within 30 days before the entry of the animals, which shows that the animals listed thereon meet the health requirements of the state of Maryland.
- 3. **SELF CERTIFICATION**: A completed *Self Certification* is required for all entries except for equine entering equine only events.
 - Self-Certification forms must be filled out within 24 hours prior to loading and presented upon request to the designated representative.
 - A Self Certification is an official Maryland document signed by the owner/caretaker/transporter stating that the animals presented for exhibition are not showing any signs of, or having recent exposure to (within 21 days) infectious or contagious diseases.
 - Self Certification forms are species-specific for livestock (ruminants, swine), equine, poultry and rabbits. These forms are available on MDA's website:
 - http://mda.maryland.gov/animalhealth/pages/fairs-shows.aspx
- 4. **TEST REPORT FORMS.** Testing is required for some species, and if so, a test report form will be required unless otherwise documented on the CVI. See species-specific requirements for details of testing and test report requirements.

Examples of test reports are shown below:

- Avian Influenza Testing Report
- Pullorum-Typhoid Testing Report
- Coggins Test Report (Equine Infectious Anemia)
- Tuberculosis Test Report
- 5. **MARYLAND POULTRY PREMISES IDENTIFICATION** All Maryland premises with poultry are required to be registered with the Maryland Department of Agriculture. The Poultry Premises number must be noted on the Test Report or other documentation of NPIP U.S. Pullorum-Typhoid and U.S. H5/H7 Avian Influenza Clean or State H5/H7 Monitored status.
- 6. **ANIMAL REJECTION POLICY.** Animals may be rejected from an exhibition, either denied entry or removed from the exhibition, as described below:
 - a. FAILURE TO PROVIDE COMPLETED DOCUMENTATION IS GROUNDS FOR REJECTION.
 - b. <u>A SKIN LESION SUSPICIOUS OF RINGWORM TO BE CONSIDERED NO LONGER CONTAGIOUS TO OTHER ANIMALS OR PEOPLE, NEW WOOL OR HAIR MUST COMPLETELY COVER THAT LESION.</u>
 - c. Livestock with clinical signs of infectious or contagious diseases or external parasites are not permitted entry or allowed to remain at the exhibition. Clinical signs include but are not limited to: active lesions of ringworm with resulting loss of hair, sore mouth, sore nose, caseous lymphadenitis, prolapse, mange or multiple warts easily visible without close examination.
 - d. Suspicion of communicable disease is adequate grounds for rejection. Confirmed diagnosis is not required, since timely removal of suspicious animals is required by law to protect the remaining animals.

- e. Exposed animals may be rejected: If it is believed that there is a potentially serious communicable disease present, all animals originating with the suspect animal may be rejected. Vesicular diseases are of particular concern.
- f. All decisions are final.
- g. All parties involved will be notified of all rejections, including exhibit sponsors and supervisors.
- h. Animal rejections can be made by MDA Animal Health veterinarians or field inspectors, private veterinarians contracted by the show, Maryland Extension employees or individuals designated by the fair or show as a 'responsible person.'

SPECIES SPECIFIC REQUIREMENTS

In addition to the general requirements above, specific requirements by species are shown for the following species:

Cattle	Swine
Sheep	Goats
Rabbits	Camelids
Horses, Ponies, Mules and other Equidae	Poultry

Fair and Show Requirements: Cattle

ALL CATTLE

IDENTIFICATION: INDIVIDUAL IDENTIFICATION OF EACH ANIMAL SHALL BE A RFID OFFICIAL EAR TAG.

Maryland Cattle

<u>Brucellosis</u>: Maryland is a Bovine Brucellosis Class-Free State. Brucellosis testing is not required for Maryland cattle.

<u>Tuberculosis</u>: Maryland is an Accredited Tuberculosis-Free State. Tuberculin test is not required for Maryland cattle.

<u>Immunization</u>: Bovine Respiratory Complex is required on all Maryland cattle to include Bovine Respiratory Syncytial Virus, Bovine Viral Diarrhea, Infectious Bovine Rhinotracheitis and Parainfluenza. Leptospirosis vaccination is recommended.

Out-of-State Cattle

Brucellosis:

- 1. Bovine Brucellosis Class Free State, Region or Zone
 - a. No brucellosis test required.
- 2. Non-Bovine Brucellosis Class Free State, Region or Zone
 - a. Official vaccinates under 24 months old with vaccination dates recorded on the Interstate CVI permitted, or
 - b. Test negative within 30 days before entry.

Tuberculosis:

- 1. Accredited Tuberculosis Free States, Region or Zone
 - a. No tuberculin test required.
- 2. Modified Accredited Advanced or lower Tuberculosis Free Areas or States (Not TB Free)
 - a. All cattle over 6 months of age shall comply with the following:

- i. Cattle must originate from a herd where a complete herd test was conducted within the past 12 months; progeny from such herds born since that test may be imported without a tuberculin test, or
- ii. Any individual animal, over 6 months, entering Maryland must have a negative tuberculin test within 60 days before import.
- b. Status of herd and area must be shown on certificate.

Fair and Show Requirements: Swine

ALL SWINE

IDENTIFICATION: INDIVIDUAL IDENTIFICATION OF EACH ANIMAL SHALL BE A RFID OFFICIAL EAR TAG.

Maryland Swine

Brucellosis: Maryland is a Brucellosis Class-Free State. Brucellosis testing is not required for Maryland swine.

<u>Tuberculosis</u>: Maryland is an Accredited Tuberculosis-Free State. Tuberculin test is not required for Maryland swine.

Immunization: Leptospirosis vaccination is recommended.

Out-of-State Swine

Brucellosis: All swine, except barrows, 6 months of age and older shall be negative to an official test for brucellosis within 30 days prior to exhibition entry, *or* originate directly from a validated brucellosis-free herd or brucellosis-free state.

<u>Pseudorabies</u>: Swine over 6 months of age shall be negative to an official test for Pseudorabies conducted within 30 days prior to exhibition entry, *or* originate immediately and directly from a qualified Pseudorabies negative herd or Stage 4 or Stage 5 Pseudorabies Free State.

<u>Immunization</u>: Leptospirosis vaccination is recommended.

Fair and Show Requirements: Sheep and Goats

ALL SHEEP

Identification for Sheep: All sheep must be identified with USDA-approved Scrapie ear tags.

Out-of-State Sheep

No additional requirements.

Market Lambs

It is recommended that all lambs be slick shorn prior to entry for inspection for club lamb fungus.

ALL GOATS

<u>Identification for Goats</u>: All goats must be officially scrapie-identified. Official identification for goats includes the following:

- 1. USDA-approved Scrapie ear tags;
- 2. Legible registration tattoos, for which the registration paper shall accompany the animals; or

- 3. Legible tattoos consisting of an individual animal number unique within the flock in one ear and the official scrapie premises identification number (flock ID) in the other ear, except that the tail web or flank may be used for earless animals or animals with damaged ears and must be accompanied by an owner statement.
- 4. A microchip ID with official scrapie identification is acceptable if the owner provides the reader.

Maryland Goats

Brucellosis: Maryland is a Brucellosis Class-Free State. Brucellosis testing is not required for Maryland goats.

<u>Tuberculosis</u>: Maryland is an Accredited Tuberculosis-Free State. Tuberculin test is not required for Maryland goats.

Out-of-State Goats

Tuberculosis:

- 1. Accredited Tuberculosis Free States, Region or Zone: No tuberculin test required.
- 2. Modified Accredited Advanced or lower Tuberculosis Free Areas or States (Not TB Free)
 - a. All goats over 6 months of age shall comply with the following:
 - i. Goats must originate from herds in which all animals are tested negative within past 12 months; progeny from such herds born since that test, may be imported without a tuberculin test, or
 - ii. Any individual animal entering Maryland must have a negative tuberculin test within 60 days before import.
 - b. Status of herd and area must be shown on certificate.

Fair and Show Requirements: Horses, Ponies, Mules and Other Equidae ALL EQUINE

Identification: Individual official identification shall include the following as applicable: EIA test report with photo or drawing of the animal, tattoo, brand or microchip. *Animals using tattoos or brands for official identification must be accompanied with the breed registration papers*.

Equine Infectious Anemia (Coggins) Testing: All equine for exhibition shall be accompanied by a valid Coggins Test done within 12 months prior to exhibition entry.

Self Certification Requirement and Exemption: *Exhibitor's Self Certification of Animal Health* is required for each equine entering a fair/show-type event where multiple livestock species are present. The form must be available for inspection if requested. Those participating in equine-only shows and events are exempt from this requirement; however, it is good practice to thoroughly double check the health and skin condition of the animal before departing for the event. The form provides an easy checklist to do this. Exhibitors may not bring an animal having apparent or known signs of a contagious or infectious disease to a show.

Maryland Equine

- 1. All horses and other equidae, 9 months of age and older, shall be accompanied by a negative test for equine infectious anemia (EIA) made within the 12 months before the date of the event. A copy of this test shall accompany every animal.
- 2. A Maryland CVI is not required for Maryland equine.

Out-of-State Equine

- 1. All horses and other equidae, 9 months of age and older, shall be accompanied by a negative test for equine infectious anemia (EIA) made within the 12 months before the date of the event. A copy of this test shall accompany every animal.
- 2. All horses and other equidae shall be accompanied by a CVI issued within 30 days prior to entry.
- 3. The following contiguous states and New Jersey are exempted from the CVI requirement: Delaware, Pennsylvania, Virginia, and West Virginia.

Fair and Show Requirements: Poultry

ALL POULTRY

- 1. PRIVATE SALES WILL BE ALLOWED WITH PROPER DOCUMENTATION OF THE SALE BY THE EXHIBITION SPONSOR AND MAINTAINED FOR ONE YEAR.
- 2. IDENTIFICATION: Poultry entering an exhibition shall be identified with a numbered leg or wing band.
- 3. ALL POULTRY EXHIBITORS SHALL COMPLETE A *POULTRY EXHIBITOR'S SELF-CERTIFICATION OF ANIMAL HEALTH*.
- 4. DOCUMENTATION of test results must be provided on MDA-E06 and MDA-E20, VS Form 9-2, VS Form 93 or comparable form approved by the State Veterinarian.

Maryland Poultry

- 1. <u>Premises Registration</u>: All poultry exhibitors originating from Maryland must have valid proof of a registered Maryland Poultry Premises ID Number.
- 2. <u>AI Testing Requirements</u> of poultry **including wild birds** except pigeons and doves shown at public exhibitions in this state shall meet one of the following AI testing requirements:
 - Originate directly from an NPIP U.S. H5/H7Avian Influenza Clean Flock as defined in Title 9 of the Code of Federal Regulations, or from a State Avian Influenza Monitored Flock as defined by the state of origin, OR
 - ii. Have a negative Avian Influenza test conducted on at least <u>15 birds</u> from their flock <u>(or complete flock if fewer than 15)</u> within <u>21 days</u> prior to event and remain segregated from all birds of unknown or positive Avian Influenza test status.
- 3. <u>Salmonella Pullorum-Typhoid Testing Requirements:</u> All poultry except waterfowl, wild birds, pigeons and doves shown at public exhibitions in this state shall meet one or more of the following requirements:
 - i. Originate directly from a U.S. Pullorum-Typhoid Clean flock as defined in Title 9 of the Code of Federal Regulations, OR ii. Have a negative official test for Salmonella Pullorum-Typhoid within 90 days before fair, exhibitions, exposition, or show facility and remain segregated from all poultry of unknown or positive Salmonella Pullorum-Typhoid test status.

Out-of- State Poultry

- 1. <u>AI Testing Requirements</u> of poultry **including wild birds** except pigeons and doves shown at public exhibitions in this state shall meet one of the following AI testing requirements:
 - i. Originate directly from an NPIP U.S. H5/H7Avian Influenza Clean Flock as defined in Title 9 of the Code of Federal Regulations, or from a State Avian Influenza Monitored Flock as defined by the state of origin, OR

- ii. Have a negative Avian Influenza test conducted on at least 30 birds from their flock (or complete flock if fewer than 30) within 21 days prior to event and remain segregated from all birds of unknown or positive Avian Influenza test status.
- 2. <u>Salmonella Pullorum-Typhoid Testing Requirements:</u> All poultry except waterfowl, wild birds, pigeons and doves shown at public exhibitions in this state shall meet one or more of the following requirements:
 - i. Originate directly from a U.S. Pullorum-Typhoid Clean flock as defined in Title 9 of the Code of Federal Regulations, OR
 - ii. Have a negative official test for Salmonella Pullorum-Typhoid within 90 days before fair, exhibitions, exposition, or show facility and remain segregated from all poultry of unknown or positive Salmonella Pullorum-Typhoid test status.

Fair and Show Requirements: Rabbits

ALL RABBITS

- 1. See 2019 Rabbit Waiver: Rabbits are not required to have a Certificate of Veterinary Inspection.
- 2. Identification: Individual identification of each animal shall be a tag, tattoo or microchip if the exhibitor provides the reader.
- 3. All rabbits for exhibition shall complete a *Rabbit Exhibitor's Self Certification of Animal Health*.

Fair and Show Requirements: Camelids

ALL CAMELIDS

Identification: Individual identification of each animal shall be an official metal ear tag or microchip if the exhibitor provides the reader.

Maryland Camelids

Brucellosis: Brucellosis testing is not required for Maryland camelids. Tuberculosis: Tuberculin test is not required for Maryland camelids.

Out-Of-State Camelids

Brucellosis: Brucellosis testing is not required for out-of-state camelids.

Tuberculosis:

- 1. Accredited Tuberculosis Free States, Region or Zone
 - a. No tuberculin test required.
- 2. Modified Accredited Advanced or lower Tuberculosis Free Areas or States (Not TB Free)
 - a. All camelids over 6 months of age shall comply with the following:
 - i. Camelids must originate from a herd not under restriction or quarantine for tuberculosis and from which a complete herd test was conducted within the past 12 months; progeny from such herds born since that test may be imported without a tuberculin test, or
 - ii. Any individual animal, over 6 months, entering Maryland must have a negative tuberculin test within 60 days before import.
 - b. Status of herd and area must be shown on certificate.

Michel W. Redebaux 1 VmD	1/3/19	
Michael W. Radebaugh, VMD	Date	
State Veterinarian		

Maryland 4-H Animal Science Program Guidebook





University of Maryland Extension (UME) 4-H Code of Animal Science Ethics

4-H members enrolled in animal science projects (*e.g.*, beef, camelids, dairy, dog, goat, horse, poultry, rabbit, sheep, small pet, and swine) shall, at all times, conduct themselves with honesty and good sportsmanship, including while with their projects and at all 4-H animal science activities and events. Their conduct should always reflect the highest standards of honor and dignity to promote the advancement of 4-H and its animal science program. 4-H members, as well as parents, UME volunteers and others working with them, are under an affirmative responsibility to do more than avoid improper conduct or questionable acts; and their conduct and values must serve as a positive influence on others.

This Code of Ethics applies to all 4-H members who are enrolled in animal science projects, and to others (4-Hers, parents, volunteers, owners, etc.) who participate in the animal science program; and it covers daily animal care, as well as participation in competition and other 4-H animal activities and events.

4-H members and others who violate this Code of Ethics demean the integrity of 4-H and its animal science program. 4-H members who violate the code of animal science ethics are subject to sanctions including, but not limited to, forfeiture of premiums, awards, and/or auction proceeds and may be prohibited from participation in 4-H or 4-H/UME events or activities; other violators may also be subject to sanction, as appropriate. Infractions may be reviewed by 4-H and/or UME (on the local or state level, as appropriate to the infraction and to the event and/or activity in question), and/or may be subject to a fair oversight committee or other entity that oversees an activity or event. In addition, some acts may also be subject to review based upon the 4-H Behavioral Expectations (4-H 418) and/or other UME policies.

The following is a list of standards and requirements for all 4-H animal science projects, at all times, whether at home, at animal exhibitions or events, or any other 4-H event or activity.

- 1. The care of all 4-H project animals is the responsibility of the 4-H member. 4-H members must properly care for and groom their animals for the duration of their project.
- 2. All project animals are expected to be housed at the 4-H member's residence unless a different location is submitted to and approved in writing by the local 4-H staff. Any change in location must be approved in writing by the local 4-H staff; however, it is not necessary to report direct transport to and from shows or other events.
- 3. Upon request of 4-H, UME, or other program, fair, event or animal officials, 4-H members must present proof of ownership, length of ownership, identity and/or age of all 4-H project animals owned or leased. Misrepresentation of ownership, age, or identity of animal, or any facts relating thereto is prohibited. If a 4-H project animal is sold in a livestock sale, it is no longer eligible to be shown in a 4-H event in Maryland in that year.
- 4. 4-H members must provide appropriate animal health certificates upon request of 4-H, UME, or other program, fair, event or animal officials.
- 5. 4-H project animals must be presented to competition, activities and/or events, where they will enter the food chain, free of volatile drug residues. Animals which are presented to competition, events and/or activities that do not culminate with the animal entering the food chain, shall not be administered drugs other than in accordance with applicable federal, state, and local laws, regulations and rules. 4-H project animals shall not be exhibited if drugs administered in accordance with federal, state, and local regulations and rules may affect the animal's performance or appearance at the event. At any time after an animal arrives on a fair or other 4-H activity or event premises, a licensed veterinarian must administer or, in consultation with fair, event, UME, or 4-H officials, direct the administration of any treatments involving the use of drugs and/or medications.
- 6. The act of enrolling in a 4-H animal science project, and/or entering a project animal in a 4-H competition, show, activity, or other event, gives consent for 4-H or UME or event authorities to obtain any specimens of urine, saliva, blood, hair, tissue, or other substance from the animal to be used for testing purposes including, but not limited to, drugs or identification. It is presumed that the sample of urine, saliva, blood or other substance tested by the approved laboratory to which it is sent is the one taken from the animal in question, its integrity is preserved, and all procedures of said collection and preservation, transfer to the laboratory and analysis of the sample are correct and accurate, and the report received from the laboratory pertains to the sample taken from the animal in question and correctly reflects the condition of the animal at the time the sample was taken, with the burden on the 4-H owner to prove

otherwise at any review in regard to the matter conducted by a fair or other event or the 4-H program. If the laboratory report on the chemical analysis of saliva, urine, blood, hair, tissue or other sample, taken from a 4-H animal science project, indicates the presence of forbidden drugs or medication, this shall be prima facie evidence such substance has been administered to the animal either internally or externally.

- 7. Any surgical procedure or injection of any foreign substance or drug or the external application of any substance (irritant, counter irritant, or similar substance) which could affect the animal's performance or alter its natural contour, conformation, or appearance, except external applications of substances to the hoofs or horns of animals which affect appearance only and except for surgical procedures performed by a duly licensed veterinarian for the sole purpose of protecting the health of the animal, is prohibited.
- 8. Using ice, ice packs, cold packs, or cold compresses, internally or externally, other than those prescribed to relieve heat stress or a medical condition as diagnosed by a duly licensed veterinarian for the sole purpose of protecting the health of the animal, is prohibited.
- 9. The use of showing and/or handling practices or devices, such as striking animals to cause swelling, using electrical devices, or other similar practices, are not acceptable and are prohibited.
- 10. All judges, fair and event officials and/or UME/4-H staff and volunteers shall be treated with courtesy, cooperation, and respect, and no person shall direct abusive or threatening conduct toward them or toward exhibitors or others participating in the activity. In addition, direct criticism or interference with a judge, fair, show or event official, exhibitor, breed representative, or UME/4-H staff or volunteer before, during, or after an event or other activity is prohibited.
- 11. No one shall violate this Code of Animal Science Ethics or conspire with another person or persons to intentionally violate this Code of Ethics or knowingly contribute or cooperate with another person or persons either by affirmative action or inaction to violate this Code of Ethics.
- 12. The application of this Code of Ethics provides for absolute responsibility for an animal's condition to the 4-H member whether or not he or she was actually instrumental in or had actual knowledge of the treatment of the animal in contravention of this Code of Ethics.
- 13. By enrolling in an animal science project and/or entering an animal in a fair or other 4-H event or activity, the 4-H member, and his/her parent or guardian, consent to have disciplinary action taken by appropriate authorities (including UME, 4-H, fair, event and/or other activity officials) for violation of this Code of Animal Science Ethics and/or any other applicable rules of UME, 4-H, a fair, activity or other event, without recourse against UME, 4-H and/or other authorities. In addition, the 4-H member, and his/her parent or guardian, further understand and agree that any action which contravenes these rules, and is also in violation of federal, state, or local laws, statutes, regulations, or rules, may be released to appropriate law enforcement authorities with jurisdiction over such infractions.

Note: By signing this form the 4-H member, and his/her parent or guardian, each verify that he or she has read and understands the **UME 4-H Code of Animal Science Ethics** and the consequences of and penalties provided for violations of the Code.

4-H ANIMAL SCIENCE PROJECT ENROLLMENT STATEMENT

I have read and understand the UME 4-H Code of Animal Science Ethics, and, in consideration of being permitted to enroll in a 4-H animal science project and/or participate in Maryland 4-H animal events or activities, I consent to and agree to abide by the UME 4-H Code of Animal Science Ethics. I understand this Statement must be signed by the 4-H member and his/her parent or guardian and will be on file in the local 4-H office and will apply to all 4-H animal science activities and events. By not signing, I may not receive all associated materials and will not be eligible to enroll in an animal science project or to exhibit or participate in covered activities.

4-H Member Signature	Date	Printed Name of 4-H Member	Date
Parent or Guardian of the 4-H Member	Date	Printed name of Parent or Guardian	Date

This Code of Ethics has been adapted from the IAFE Code of Show Ring Ethics; LMH; JWS; JWL 2001; JWL 2002; JWL 2007; CWA, Reviewed by DA 3/2009; Updated for Extension name and logo change –CWA 11/2009.

Equal opportunity employer and equal access programs.

2019 Baltimore County 4-H Livestock Sale

Thank You to Our 2018 Buyers & Supporters

2018 Champion Buyers

Champion Beef Steer – Wagner Meats, Allan Shipley & Michael Wagner Reserve Champion Beef Steer - Kinsley Construction, Bob Kinsley Champion Market Hog – Saubel's Market, Greg Saubel

Reserve Champion Market Hog – Baltimore County Farm Bureau # ^
Champion Market Lamb– Wegman's Food Markets, Hunt Valley, Gerry

Troisi *

Reserve Champion Market Lamb – People's Bank, John Eaton, Jr.

Champion Market Goat - People's Bank, John Eaton, Jr.

Reserve Champion Market Goat - Wegman's Hunt Valley, Gerry Troisi *



Special Thanks to Auctioneers

Andy Cashman

Steve Dance

Spencer Davis

Paul Miller

Photographer

Dee Cutler

Other 2018 Buyers & Supporters

Kenneth Schlee

Andy and JoAnn Cashman Billy Warns Breezeview Farm, Richie & Joan Lawrence # >

Dale and Jolene Campbell
Diana Cardillo
Double D Trucking, Dale & Diane Wheeler
Doug & Jill Bumgardner
Grauls' Market - Hereford, Bryan Graul
Grauls' Market - Ruxton, Harold Graul
Hidden Hills Hauling, Dale Smith
Nicki & Janice Coroneos
Josh & Jamie Frank

Mid Atlantic Farm Credit, Keith Wills
Paul Miller
Playtime Pastures Farm, Jamie Condon
Reservoir Trails Vet Services, Dr. Megan Levin
Steve and Nancy Dance >
Senator J.B. Jennings
Strohmer's Farm, Bud and Brenda Strohmer
The Mill, Henry Holloway
Tracey Adams
West Liberty United Methodist Church

Donated to:

*4-H Program

^ 4-H Fair

4-H Fair Livestock Fund

> 4-H Livestock Sale

CAKE AUCTION

Thursday, July 11, 2019 Cow Palace 7:00pm

SUPERINTENDENTS - DONNA GILL and MARY MEADOWS

RULES:

- 1. All cakes, pies, loaves of bread, coffee rings, coffee cakes and cookie gift baskets that received a Gold Award and First and Second placing, and possibly Third, will be sold at the Cake Auction, at the discretion of the Cake Auction Committee.
- 2. Exhibitors selling their prize winning foods are encouraged to be present on the night of the Cake Auction. You will have the privilege of presenting your food item to the buyers during the Auction.
- 3. PLEASE NOTE: Exhibitors presenting baked goods at the Cake Auction are required to be clean and neatly dressed. Show clothes are acceptable.
- **4.** A Clover Cookie Basket will be auctioned. Clovers who entered cookies in the Clover Department may help present the Basket at auction.
- 5. The adult winner's baked item will be auctioned at the end of the Cake Auction. Please be present to display your item.
- 6. Exhibitors are encouraged to recruit buyers for the Cake Auction. Consider businesses in your area, relatives or friends. You may want to invite your prospective buyer to attend the picnic supper before the Auction. The picnic supper will begin at 6:00 pm in the Cow Palace.
- 7. "Thank You" note information, for the exhibitors selling items in the Cake Auction, will be available on Saturday morning at the entrance to the foods department. "Thank You" notes from the exhibitors to the buyers are expected to be written as soon as possible after the Auction. See the Cake Auction Committee for more information.

4-H CLUB - BUILDING MONITORING SCHEDULE

We Need to Keep an Eye on the Indoor Exhibits

At least two <u>Adults</u> from each local 4-H Club are asked to donate time to monitor the **Indoor Exhibit area in the Cow Palace** and answer questions. Please note the date and time for your Club.

Thursday, July 11, 2019

10 am to 1 pm - Hunt Valley Robotics Clubs 1 pm to 4 pm - White Hall & Archery Clubs 4 pm to 7 pm - Horsin' Around

7 pm to 10 pm - Silver Stirrups

Friday, July12, 2019

10 am to 1 pm - Dairy Goat 1 pm to 4 pm - Baldwin 4 pm to 7 pm - Liberty

7 pm to 10 pm - Rabbit

Saturday, July 13, 2019

10 am to 1 pm - Parkton & Teen Council

1 pm to 4 pm - Perry Hall & Woodstock Equine

4 pm to 7 pm - Chestnut Ridge

7 pm to 10 pm - Greater Loch Raven & Sparks

Sunday, July 14, 2019

9 am to noon - Department Superintendents

INDOOR EXHIBITS

Department 0	T-Shirts – Free & Retail	Department 9	Flowers
Department 1	Adult Exhibits	Department 10	Foods
Department 2	Agricultural Commodities	Department 11	Hobbies & Crafts
Department 3	Art	Department 12	Home Environment & Family
Department 4	Bucket of Junk	Department 13	Photography
Department 5	Clothing	Department 14	Projects for Clubs (i.e., Booth,
Department 6	Clovers	Department 15	Science
Department 7	Animal Education Posters	Department 16	Vegetables


INDOOR RULES AND REGULATIONS:

- 1. See General Rules & Regulations Rules #16 and #17. On-Line Entries due June 1st.
- 2. To enter, bring your exhibits to the registration table in the 4-H Indoor Exhibits Building. You will receive your entry tags. Attach your entry tags securely to your exhibit. Then take your tagged exhibits to the appropriate Department. The Department Superintendent will accept your exhibit.
- 3. Only Judges, Superintendents, and those having officially designated duties will be allowed in the 4-H Exhibit Building during the time of judging.
- 4. Age Divisions are determined by 4-H'ers age as of January 1st of the current year: CLOVERS-ages 5-7; JUNIORS-ages 8-10; INTERMEDIATES-ages 11-13; SENIORS-ages 14–18.
- 5. NO DEPARTMENTS OR EXHIBITORS ARE TO USE LATEX BALLONS IN THEIR DECORATIONS.
- 6. **PREMIUMS:** Due to proposed Maryland budgetary constraints that are beyond the control of the Baltimore County 4-H Fair Board, the Board reserves the right to withhold a portion of premium monies, up to and including all of an exhibitor's earned premium payment, for the 4-H Fair.

Proposed Premiums: 1st - \$3, 2nd - \$2.50, 3rd - \$2, 4th - \$1.50, 5th - \$1

PREMIUMS WILL BE FORFEITED IF EXHIBITS ARE REMOVED PRIOR TO 9 AM ON SUNDAY! EXHIBITORS ARE RESPONSIBLE FOR REMOVING ALL ITEMS AND LEAVING AREAS CLEAN ON SUNDAY BY NOON

ANY EXHIBIT REMAINING ON THE FAIRGROUNDS PAST NOON, SUNDAY, WILL BE DISPOSED OF!



DEPARTMENT 0 – 4-H SHIRTS SUPERINTENDENT - DONNA GILL

Criteria:

- 1. Each 4-H'er that exhibits or participates in a competition at the Fair is eligible for a free, 4-H Fair T-Shirt.
- 2. Additional T-Shirts can be purchased for retail pricing.
- 3. Payment for retail shirts ordered online must be mailed to Valerie Harlan by June 1st. **129 Greenmeadow Drive, Timonium, MD 21093-3454.**
- Checks are made payable to Baltimore County 4-H Fair Assn.

SEE MEASUREMENTS BELOW BEFORE YOU ORDER

SECTION A - Free 4-H Fair T-Shirt for 4-H'er

Classes (check size info below)

1	Child Small - Free
2	Child Medium - Free
3	Child Large - Free
4	Adult Small - Free
5	Adult Medium - Free
6	Adult Large - Free
7	Adult Extra Large – Free
8	Adult 2XL - Free

SECTION B - Retail 4-H Fair T-Shirt

Classes (check size info below)

9	Child Small – Retail	\$9
10	Child Medium – Retail	\$9
11	Child Large – Retail	\$9
12	Adult Small – Retail	\$9
13	Adult Medium – Retail	\$9
14	Adult Large – Retail	\$9
15	Adult Extra Large – Retail	\$9
16	Adult 2XL – Retail	\$12
17	Adult 3XL – Retail	\$15
18	Adult 4XL – Retail	\$15
19	Adult 5XL – Retail	\$15

These are measurements across chest, 1" below armhole when laid flat.

Youth Measurements – (in inches)

	S	M	L
Body Width	16	17	18
Full Body Length	19	21	23

Adult Measurements – (in inches)

	S	M	L	XL	2XL	3XL	4XL	5XL
Chest	18	20	22	24	26	28	30	32
Body Length at Back	27 1/2	29	30	31	32	33	34	35

PATRON ADS

Bring home the BLUES Jordan!

Good luck 4Hrs at Fair 2019

Go Jordan! Love Mom & Dave

Thanks to all the volunteers

Good luck exhibitors

Huge thank you to our sponsors

Seaglescapes LLC. your complete property maintenance solution

- · Mowing
- · Mulching

Justin Seagle

· Plant Installation

(410) 504 - 3820

- · Spring and Fall Clean-up Justin@Seaglescapes.com
- · Aeration and Seeding
- Pressure Washing
- Snow Clearing
- FREE Estimates

DEPARTMENT 1 - ADULT CLASSES

SPECIFIC RULES:

- 1. All exhibitors must meet the rules and regulations in the department of the item they are entering (ex. Photography).
- 2. Exhibitors must be age 19 or over as of January 1 of the current year.
- 3. An adult may enter one item in each class except Ag Commodities and Photography.
- 4. Classes will be judged Gold, Silver and Bronze, then 1st, 2nd, 3rd, 4th, 5th.
- 5. Judge may divide the class if warranted. Premium: None. Placing ribbons will be given in each class

Class	s Section	Class Description
1101	A - Ag Commodities	An exhibit of grain, hay, honey, eggs, or wool fleece; 2 items allowed, BUT must be from different classes
1102	B - Art	Original painting or drawing using one medium
1103	C - Clothing	Any item in the senior division
1104	D - Family Life	Homemade toy, doll or stuffed animal, no kits
1105	E - Flowers	Fresh flower arrangement, line, mass, or miniature
1106	E - Flowers	Flowering or non-flowering houseplant (no hanging baskets)
1107	F - Foods	Apple, Cherry, or Blueberry Pie, double pastry crust, no cream filling, no other fruit, no canned pie fillings
1108	G - Hobbies &	Any type of craft, no kits
1109	H - Home	Any type of home accessory
1110	I - Photography	Color pictures, any subject, may enter several pictures, but only one (1) in each class
1111	J - Science	Woodworking item
1112	- Vegetables	Collection, a display of at least 5 different kinds of vegetables from the home garden
1113	K - Vegetables	Vegetable art, all natural



Ryndak Ridge Farm would like to wish all of the youth of Baltimore County 4-H a fun and successful 2019 Fair Season.

Make Friends, Make Memories & Make The Best Better!!

410.829.6698 Marriottsville, MD www.RyndakRidgeFarm.com Facebook @RyndakRidgeFarm



DAWSON GAP NATURALS

PREMIUM NON-GMO LIVESTOCK FEED



University of Maryland ExtensionBaltimore County Office ASTER ASTER ADDITION

1114 Shawan Road, Suite 2 Cockeysville, MD 21030 **Phone:** 410-8871-8090 **Fax:** 410-785-5950

Website: www.baltimorecounty.umd.edu

OFFICE HOURS: Monday-Friday 8:00 a.m. - 4:30 p.m.

Best of luck to all of our 4-H'ers at this year's County Fair.

Dr. Mandaan Virle Baleau Aran Extension Discator



مراجع والمراجع والمراجع والمراجع والمراجع

Dr. Mandeep Virk-Baker	Area Extension Director	mvirkbak@umd.edu
Agriculture		Email
Erika Crowl Dan Carroll	Agent, Agriculture & Natural Resources Nutrient Management Advisor	ecrowl@umd.edu jcarro10@umd.edu
Urban Horticulture Progre	ams for Gardeners and Homeowners	
Alexa Smarr	Urban Horticulturalist, Master Gardener Coordinator	asmarr@umd.edu
Sea Grant		
Kelsey Brooks	Regional Watershed Restoration Specialist	kebrooks@umd.edu
Family & Consumer Scie	nces	
Dr. Shauna Henley Lauren Williams Karen Turner Charae Harris Amy Wolpert Michelle Gutberlet Sharon Winters	Extension Educator FSNE Project Leader/Nutrition Educator FSNE Nutrition Educator FSNE Nutrition Educator FSNE Gardening for Nutrition Education FSNE Nutrition Program Assistant FSNE Nutrition Program Assistant	shenley@umd.edu lwilli26@umd.edu kburrelt@umd.edu charae@umd.edu awolpert@umd.edu mgutberl@umd.edu wendydil@umd.edu
4-H Youth Development		
Vernelle Mitchell-Hawkins Andrea Miotto	Senior Agent, Extension Educator MOST Intern	vmh@umd.edu amiotto@umd.edu
Office Staff		
Wendy Dilworth Trish Moore	Administrative Assistant Graphic Designer	wendydil@umd.edu pmoore@umd.edu

We hope to see you at the 5K Fun Run on September 29, 2019

The University of Maryland Extension programs are open to any person and will not discriminate against anyone because of race, age, sex, color, sexual orientation, physical or mental disability, religion, ancestry, national origin, marital status, genetic information, political affiliation, and gender identity or expression.

DEPARTMENT 2 – AGRICULTURAL COMMODITIES SUPERINTENDENT - DEBORAH MILLER

SECTION $\mathbf{A}-\mathbf{GRAIN}$ - Grain entries shall consist of one quart in a clear glass container.

Classes

JR INT SR

2101	2201	2301	Barley, 1 qt.
2102	2202	2302	Oats, 1 qt.
2103	2203	2303	Rye, 1 qt.
2104	2204	2304	Wheat, 1 qt.
2105	2205	2305	Soybeans, black, 1 qt.
2106	2206	2306	Soybeans, yellow, 1 qt.
2107	2207	2307	Corn, shelled, 1 qt.
2108	2208	2308	Corn, ten ears
2109	2209	2309	Corn, longest ear
2110	2210	2310	Corn, best single ear
2111	2211	2311	Popcorn, 10 ears
2112	2212	2312	Indian corn, 10 ears

SECTION B - HAY

Hay must be cured below 20% moisture. Alfalfa, clover or lespedeza hay with more than 10% grass will be classified as mixed. Entry consist of a bundle approximately 18" x 18" x 6" and should be securely tied 4 ways for hanging over other displays.

Classes

JR	INT	SR	
2113	2213	2313	Alfalfa
2114	2214	2314	Lespedeza
2115	2215	2315	Red Clover
2116	2216	2316	Timothy, first cutting
2117	2217	2317	Alfalfa grass
2118	2218	2318	Red Clover grass
2119	2219	2319	Other grasses, 1 st cutting
2120	2220	2320	Other grasses, 2 nd or 3 rd cuttings

SECTION C - HONEY

- Honey and Beeswax must have been produced by the exhibitor's bees within a 15 month period prior to entry.
- Honey exhibited must have been gathered and ripened in a natural way by Honey Bees.
- 3. Extracted honey entry must be exhibited in 1 lb. glass jar.
- Chunk & finely granulated honey entry must be exhibited in jars of 1 lb. or more capacity.
- 5. Section comb honey must be wrapped in clear cellophane.

Classes

JR INT SR

2121	2221	2321	Extracted honey, 1 lb. Jar
			Section comb honey, light or dark
2123	2223	2323	Chunk honey, 1 lb. Jar

SECTION D – EGGS - Chicken Eggs only - No Duck Eggs classes

JR	INT	SR	
2124	2224	2324	One dozen, white, extra large
2125	2225	2325	One dozen, white, large
2126	2226	2326	One dozen, brown, extra large
2127	2227	2327	One dozen, brown, large
2128	2228	2328	One dozen colored eggs

SECTION E – WOOL FLEECE

- Member may enter fleece, provided the sheep was owned by the exhibitor at time of shearing.
- Fleeces must be from the current wool crop and represent no more than 15 months growth. Each fleece must be clean, free of chaff, burrs, tags and second cuts.
- 3. Fleece tied with paper twine or untied, in clear plastic bag.
- Section EI, White Wool and Section E2, Natural Colored Wool: Fleeces will be judged on suitability for hand spinning.
- Section E3, Breed Class and Commercial Fleece: Breed Class Fleeces
 will be judged on fleece characteristics clearly
 representative of the breed. Commercial Fleece will be
 judged on fleece qualities expected by the industry including
 uniformity, cleanliness and yield.
- In case of controversy, the decision of the department superintendent and the judge shall be final.
- 7. PREPARATION
- a. Fleece must be clean, free of chaff, burrs, tags and second cuts. Fleeces must be skirted and rolled flesh side out as to allow adequate handling, yet not affect the character or attractiveness.
 - b. Fleece must be tagged with breed, sex, # of months growth

SECTION E1 - WHITE WOOL

Classes

JR	INT	SR	
2129	2229	2329	Fine and medium wool - Fleece counts above 60 and counts 58's to 50's.
2130	2230	2330	Long and coarse wool – Fleece counts 48's – 44's and counts 40's and below.

SECTION E2 - NATURAL COLORED WOOL

Classes NIT SR

JR	INT	SR	
2131	2231	13331	Fine and medium wool – Fleece counts above 60's and counts 58's to 50's.
2132	2232	じょくくい	Long and coarse wool – Fleece counts 48's – 44's and counts 40's and below.

SECTION E3 – BREED CLASS AND COMMERCIAL FLEECE Classes

	,,,		SR
2133	2233 2333 P H	Purebred - Example: Suffolk, Southdown, Hampshire, etc. or commercial fleece.	
2133		2333	Hampshire, etc. or commercial fleece.

SECTION F - EDUCATIONAL DISPLAY

An Educational Display or Poster with information that would help educate the public about any phase of Agricultural Commodities. ${\bf Classes}$

JR	INT	SR	
2134	2234	2334	Educational display



After that first rainy, cold Sunday October lesson seven years ago, we knew you had fallen in love with riding; and, your love of horses makes your heart sing!

We are so proud of you, and love you very much!

Mommy & Daddy



Belfield Farm Show Management

Streett and Amy Moore
of Belfield Farm Show Management
are a husband and wife team, who, since
2014, have been committed to providing quality,
exhibitor-friendly horse shows throughout Maryland.

www.bfshowmanagement.com

DEPARTMENT 3 – ART SUPERINTENDENTS - MEGAN OLSON, KRIS OLSON and LIBBY FOX

SPECIFIC RULES:

- 1. All art work should be ready to hang, either framed with wire and screw eyes for hanging or mounted on mat board with materials for hanging.
- 2. Size limit is 36" either way, including frame.
- 3. Entries are limited to original artwork in all media. Non-original (i.e. traced artwork, paint-by-number or pre-made kits) artwork will be judged accordingly.
- 4. All art work that uses more than one medium should be entered in Mixed Media.

SECTION A - Junior SECTION B - Intermediate SECTION C - Senior

Classes

JR	INT	SR	
3101	3201	3301	Collage, framed and ready to hang
3102	3202	3302	Original painting, oil or acrylic
3103	3203	3303	Original painting, watercolor
3104	3204	3304	Original painting, poster paints
3105	3205	3305	Original drawing. chalk or pastels
3106	3206	3306	Original drawing, pencil
3107	3207	3307	Original drawing, colored pencil
3108	3208	3308	Original drawing, charcoal
3109	3209	3309	Original drawing, crayon
3110	3210	3310	Original drawing, pen and ink
3111	3211	3311	Original drawing, cartoon
3112	3212	3312	Original artwork, computer generated/graphic design
3113	3213	3313	Block printing, original design, block must accompany exhibit
3114	3214	3314	Miscellaneous art – includes 3-D art or sculpture
3115	3215	3315	Mixed media, artwork that combines two or more of the art classes
3116	3216	3316	Educational display or poster about art

PATRON ADS

Janice & Nicki Coroneos

You got this, Wyatt!

Good luck Fox Family Farm!

W-Be the ROCK STAR you are!

Andy & JoAnn Cashman

Go get 'em, Wyatt!

Anita Thomas

PATRON ADS

Ed & Cheryl Cashman

Brooke & Eddie Cashman

Wyatt- Do your BEST!

You've got this Carolyn!


Cody & Megan Cashman

Wyatt Cashman

Casey Cashman

To all 4H'ers and their families, Best of luck at the 2019 fair!

Made With Love Crafts, LLC
Wendy Single, Owner
Handcrafted Home Décor & Signs
www.madewithlovecraftsllc.com
or find us on Facebook



DEPARTMENT 4 – A BUCKET OF JUNK SUPERINTENDENT - SHELBY SHEATS ASSISTANT SUPERINDENTENT - ARLENE SHEATS

DESCRIPTION:

- > Create a One-Of-A-Kind sculpture to be displayed at the fair.
- A five-gallon bucket of unique pieces, otherwise known as "junk", will be provided.
- All the buckets will include the same number of items and be as close to identical as possible.
- > The goal is to use all the items in the bucket. Be creative with the contents of the bucket.
- > Buckets will be available for pick up on Saturday July 6th from 10:00am to 4:00pm at the Fairgrounds.
- Please return Bucket.

SPECIFIC RULES:

- 1. Limited to the first 10 entries. Register online and by e-mail to shelbyanna619@yahoo.com.
- 2. Exhibitor may participate as an individual or as a Club entry, not both.
- 3. Club entry consists of 3 members.
- 4. Each Club can have one entry.
- 5. Must use all items inside of the bucket to create a SINGLE masterpiece. (Do not use bucket.)
- 6. Clean, sand, weld, glue, cut, bolt, fasten, bend, shape, paint, or finish the items provided, **BUT** no pieces can be added. If item is cut, all pieces must be used.
- 7. Creations will be accepted Wednesday, 3:00 to 7:30pm in the Projects by Club Department.
- 8. Creations judged on creativity, workmanship and inclusion of ALL pieces of the bucket Prizes awarded to the top three designs.

SECTION A - Bucket of Junk

Class

4101	Individual Entry
4102	Club Entry – only one member enters class; Include other Club members' names in e-mail to shelbyanna619@yahoo.com

Shaw Chiropractic &Nutrition Center Dr. Chalyse H. Shaw www.shawchirohereford.com 17112 York Rd Parkton, MD 21120 Phone: (410) 357-4889 Fax: (410) 357-4435

PATRON ADS

Melissa Coroneos

Wyatt, you can do this!

Yay Lilly! Love, Kelsey

Lynn Thomas

Where is Porch Cat?

Let's Go Playtime Pastures!

Congratulations Kelsey & Jake!

So proud of you Scarlette! - Mom



Baltimore County Miss Farm Bureau Contest 2019

Do you want to compete for the title of Baltimore County Miss Farm Bureau? Baltimore County will be hosting a "Little Miss" and "Miss" Farm Bureau contest! See below for contest details

To qualify:

- Girls ages 6-10yrs or 16-19yrs
- Must be Interested in agriculture
- Be enthusiastic and have a great attitude!

All applicants must dress professionally (sundress or shirt/skirt)

Applicants must RSVP by July 1st

All agriculture interests are welcome to participate! You do not have to be in 4H! A parent must Become a member of Farm bureau.

Sign-in begins at 4:30pm and will end at 5pm

Location: Timonium fairgrounds, show ring

Date: Friday July 12th

Time: 5pm

Contact: Haley Wilson

Haleywilson22@gmail.com or call 443-895-0901

THE HEREFORD FARM MARKET SUPPORTS OUR LOCAL 4H'ERS!

FRESH PRODUCE
MEATS
CHEESES
EGGS
HONEY
SPICES
BAKED GOODS
JEWELRY
SOAPS
JAMS
OILS
CRAFTS



SATURDAYS, 9AM-12PM | MAY-OCTOBER 17004 YORK ROAD, PARKTON, MD

LOCALLY GROWN. LOCALLY MADE. LOCALLY CRAFTED.

GOOD LUCK 4-Her's AT THE FAIR From THE WARNS FAMILY

DEPARTMENT 5 - CLOTHING SUPERINTENDENT – JAMIE FRANK

SPECIFIC RULES:

- 1. All garments must be sewn or knitted.
- 2. The Fair is not responsible for returning exhibitors' hangers, but will make every effort to do so. If you would like your hanger returned, PLEASE PUT YOUR NAME ON IT!!
- 3. A 4-H member may exhibit in a class above his or her age level, but may not enter a class designated for a younger age group.
- 4. A 4-H'er cannot enter the same type of garment in two different age classes.
- 5. All garments entered in Fashion Revue and Shepherd's Lead must be marked "FASHION REVUE" or 'SHEPHERD'S LEAD" on the back of the entry tags. Only tags so marked will be permitted to be removed from the department for the Fashion Revue or Shepherd's Lead.
- 6. The "Group Entry" class may be entered by: (a) a team of two (2) or more youth; (b) a family of one (1) or more youth and one (1) adult; (c) a 4-H club of three (3) or more youth and one (1) adult. Groups may not have more than one adult participant.

SECTION A – Junior SECTION B – Intermediate SECTION C – Senior

Classes JR INT SR

5101			Sewing kit – include at least 8 different
			notions a beginning sewer needs in a "Sewing
			Basket" you have decorated.
	5201		Sewing kit – include at least 12 different
			notions a beginning sewer needs in a
			"Sewing Basket" you have decorated.
5102	5202	5302	Clothing accessory - tote bag, purse, apron
5103	5203	5303	Clothing accessory – belt, scarf, necktie, hat
5104	5204	5304	Knitted accessory – scarf, mittens, hat, etc.
5105	5205	5305	Knitted garment – sweater, vest, jacket, etc.
5106	5206	5306	Blouse or shirt – any style
5107	5207	5307	Vest
5108	5208	5308	Skirt – any style
5109	5209	5309	Shorts, pants or skort – any style
5110	5210	5310	Sportswear – sweat/jogging suit or beach cover up/bathing suit
5111	5211	5311	Pajamas, nightgown or other sleepwear
5112	5212	5312	Sundress or other simple dress without collar or sleeves
5113	5213	5313	Jumper – cannot be worn alone
5114	5214	5314	Dress – one piece
5115	5215	5315	Two-piece outfit
5116	5216	5316	Outerwear - simple jacket, poncho, etc.

Classes JR INT SR

JK	11/11	SК		
5117	5217	5317	Tailored jacket or coat, lined	
	5218	5318	Evening wear – short or long	
	5219	5319	Garment for child age 4 and under	
5120	5220	5320	Costume – identify activity for which garment was created and worn: attach photo showing costume being worn	
5121	5221	5321	Purchased garment decorated with sewn design – appliqué, ribbon, needlework or other fabric trim	
5122	5222	5322	Doll clothes – attach photo of garment on doll	
		5323	Group entry (team, family, club)** see rule #6.	
		5324	Outfit – original design, attach brief description of how designed	
5125	5225	5325	Revitalized Outfit – an altered and redesigned ready to wear garment. Example: combine elements from 2 garments; recreate a bodice for an existing dress skirt. Include before picture.	
5126	5226	5326	Miscellaneous Sewing Item (Entry can not be shown in any other Clothing Department Class)	



3450 Ellicott Center Dr. Suite 102 | Ellicott City, MD 21043 Phone: 410.465.2000 | Fax: 410.465.0570

DEPARTMENT 6 - CLOVER SUPERINTENDENT – JOLENE CAMPBELL

RULES AND REGULATIONS

- 1. Each enrolled clover—age 4-H'er (children ages 5-7 as of Jan. 1) is permitted to enter a total of ten (10) exhibits. There can only be one exhibit per class.
- 2. Member must be enrolled as a "Clover" in the Baltimore County 4-H Office on or before May 1 of the current year.
- 3. The size of each exhibit should be such that the clover-age participant can manipulate and show it themselves
- 4. Consult the regular Department for guidelines to enter each class of clover exhibit.
- 5. Clover Superintendent or Assistant will receive entries and ask appropriate questions about how the item was made and make advisory comments. Superintendent has the discretion to determine acceptability of item presented for exhibition.
- 6. All Clover Exhibits **except Foods** would be received on "indoor" entry day and displayed together by Class in the Clover Department. **The Foods (cookies) will be received in the Foods Department when Food Exhibits are received.** All Cookie entries must include a recipe that lists all ingredients. Please refer to the rules and regulations for the Foods Department.
- 7. Clover cookie entries will be used to create a "Clover Cookie Basket" for Thursday night's Cake Auction. Clovers who enter cookies in the Clover Department may help present the Basket at auction.
- 8. Exhibits will be released at the close of the Fair.
- 9. Exhibitors will receive a ribbon and \$1 participation premium for each entry.

Section A -CLOVER EXHIBITS

C	lasses

6101	Art
6102	Clothing
6103	Flowers
6104	Family Life*
6105	Foods (6 baked cookies only)
6106	Hobbies & Crafts
6107	Home Environment**
6108	Photography
6109	Vegetables
6110	Science – Woodworking only

DEPARTMENT 7 – ANIMAL EDUCATION POSTERS SUPERINTENDENT - SARAH O'BRIEN

SPECIFIC RULES:

- 1. Two Classes:
 - a. Large Animal Project Educational Poster (*alpacas, cattle, goats, horses, sheep, swine, etc.)
 - b. Small Animal Project Educational Poster (*cats, dogs, guinea pigs, poultry, rabbits, other birds, etc.)
- 2. *The listed animals are suggestions for each class. Other animal species will also be accepted. Please enter your poster in the correct class.
- 3. One poster per exhibitor, per class.
- 4. Posters will be judged on educational criteria and quality of the visual concept.
- 5. Any size poster or tri-fold is acceptable.
- 6. No Club Names allowed on posters.
- 7. Attach exhibitor tag to upper-right hand corner of the poster/trifold using paper clip or tape.
- 8. On Thursday, after judging, exhibitors may take their poster/trifold to animal exhibit area for educational purposes. Winning posters must display ribbons for duration of the fair.

For questions, please contact Sarah O'Brien at monktonsarah@gmail.com.

Prizes: 1st -\$10; 2nd - \$7; 3rd - \$3 **Section A – Animal Education Poster** Classes

7101	Large Animal Project Educational Poster
7102	Small Animal Project Educational Poster

BASKET BINGO



To Benefit the Baltimore County 4H Fair Come join us for a night of fun!!

Date: Friday, July 12, 2019

Time: Doors open at 5:30 p.m. Bingo starts at 7:00

p.m.

Location: Cow Palace at the MD State Fairgrounds

Admission: \$15.00 in advance, \$20.00 at the door

20 games of bingo, jackpot games and more!!

Food and drinks available for purchase!!!

For information or to reserve your tickets in advance and pick them up at the door Contact Arlene at 410-292-1967 (call or text) or arlenesheats@yahoo.com



Grass-Fed Beef & Pasture-Grazed Poultry

Reserve your Thanksgiving Turkey today!

www.PlaytimePastures.com

Playtime Pastures proudly supports
Baltimore County 4H,
wishing a fantastic Fair Week
to each and every 4H'er!

DEPARTMENT 9 - FLOWERS SUPERINTENDENTS - CHERYL CASHMAN, TERRY MADIGAN and DIANE WRIGHT

SPECIFIC RULES:

- 1. Specimen Flowers, except for Gladiolus, Rose and Dahlia Classes which require only one bloom, must be exhibited with three (3) single blooms on separate stems and must be of the same variety, color, and size.
- 2. Some foliage is required on all specimen flowers.
- 3. Exhibitors must provide suitable containers for their specimen exhibits.
- 4. Flower arrangements may be constructed of home grown or hot house flowers. No artificial material is permitted except for the silk flower classes, and no artificially colored or dyed materials may be used in fresh flower arrangement classes.
- 5. Entry tags must be attached to exhibits.
- 6. The collection classes should be placed in water in a container -1 stem of each variety.

SECTION A – CUT FLOWERS

Classes

SECTION C – ARRANGEMENTS & CORSAGES

Classes

JR	INT	SR		
9101	9201	9301	Large Zinnias – Specimen	
9102	9202	9302	Small Zinnias – Specimen	
9103	9203	9303	Large Marigolds – Specimen	
9104	9204	9304	Small Marigolds – Specimen	
9105	9205	9305	Petunias – Specimen	
9106	9206	9306	Cosmos – Specimen	
9107	9207	9307	Salvia – Specimen	
9108	9208	9308	Gladiolus – Specimen	
9109	9209	9309	Dahlias – Specimen	
9110	9210	9310	Rose – Specimen	
9111	9211	9311	Perennial Collection, 5 different varieties in one container, labeled	
9112	9212	9312	Annual Collection, 5 different varieties in one container, labeled	

SECTION B - HOUSE PLANTS

Classes

JR	INT	SR		
9113	9213	9313	African Violet	
9114	9214	9314	House Plant, flowering in bloom, labeled, no African violets	
9115	9215	9315	House Plant, non flowering, labeled	
9116	9216	9316	Hanging Basket, flowering in bloom, labeled	
9117	9217	9317	Hanging Basket, non-flowering, Classe labeled	
9118	9218	9318	House Plant Collection - 3 different varieties of non-flowering house plants, labeled, not over 6" pots	
9119	9219	9319	Dish Garden, tropical, must have at least 3 different varieties	
9120	9220	9320	Dish Garden, succulent, must have at least 3 different varieties	
9121	9221	9321	Terrarium, tropical or forest, have at least 3 different varieties and lid	
9122	9222	9322	Terrarium, succulent, have at least 3 different varieties, no lid	

	JR	INT	SR
9123	9223	9323	Fresh flower arrangement, line
9124	9224	9324	Fresh flower arrangement, mass
9125	9225	9325	Fresh flower arrangement, center piece, with candles
9126	9226	9326	Fresh flower arrangement, holiday, not Christmas
9127	9227	9327	Silk flower arrangement, line or mass, some dried materials may be used
9128	9228	9328	Silk flower arrangement, miniature, not to exceed 6", some dried materials may be used
9129	9229	9329	Dried flower arrangement, line or mass, no treated material
9130	9230	9330	Dried door or wall decoration, no treated or dyed material
9131	9231	9331	Fresh flower corsage, single flower
9132	9232	9332	Fresh flower corsage, spray
9133	9233	9333	Fresh flower corsage, nosegay
9134	9234	9334	Silk flower corsage, nosegay
9135	9235	9335	Silk flower corsage, single flower
9136	9236	9336	Silk flower corsage, spray

SECTION D - MISCELLANEOUS

JR	INT	SR	
9137	9237	9337	Designer Class, backdrop needed, 3' high, 2' wide
9138	9238	9338	Patio pot, window box, or fairy garden, identify plants used
9139	9239	9339	Plot plan, annual or perennial garden, 8 ½" X 11", to scale, identify all plants used
9140	9240	9340	Poster or display, educational, flowers or plants, be creative

DEPARTMENT 10 – FOODS

SUPERINDENDENT - ANITA THOMAS, ASST. SUPERINDENDENTS - DAVID & JAMES THOMAS SPECIFIC RULES:

- 1. ALL FOOD ENTRIES MUST BE MADE FROM "SCRATCH" (no mixes) except classes 10154, 10254 and 10354.
- 2. ALL FOODS MUST BE ENTERED ON A PAPER PLATE AND IN A PLASTIC BAG IF POSSIBLE.
- 3. ATTACH ALL ENTRY TAGS TO PLATES WITH STRING.
- 4. Bring whole product (or number stated) to be judged.
- 5. Any item requiring refrigeration is not acceptable. Baked goods containing perishable ingredients such as a curd, whipped cream, cream cheese, meringue-type topping, custard, or fresh fruit WILL NOT BE ACCEPTED.
- 6. No entries will be accepted unless there is a specific class for them. MAKE SURE YOUR ENTRY IS PRE-ENTERED IN THE CORRECT CLASS. THERE WILL BE NO CLASS CHANGES!
- 7. Recipes must be submitted with each food entry. A recipe should include the list of ingredients, the amounts and procedures for preparing the product. **EXHIBITS WITHOUT RECIPES WILL NOT BE JUDGED.**
- 8. NO COMMERCIAL FROSTING.
- 9. All cakes, pies, loaves of bread, coffee rings and coffee cakes receiving gold awards and first or second place will be sold at the Cake Auction, at the discretion of the Cake Auction Committee. Exhibitors selling their prize winning foods should plan to present their baked goods at the auction on Thursday night. Proceeds will benefit the Baltimore County 4-H Fair.
- 10. NO ALCOHOLIC BEVERAGES MAY BE USED AS AN INGREDIENT IN ANY FOOD ENTRIES.
- 11. PLEASE CALL THE SUPERINTENDENT IF YOU HAVE A OUESTION ABOUT A CLASS!

SECTION A - QUICK BREADS

Classes

JR INT SR

10101	10201	10301	Muffins, 4, plain, no liners, no mini muffins
10102	10202	10302	Muffins, 4, other, no liners, no mini
			muffins; identify type on tag
10103	10203	10303	Baking powder biscuits, 4, plain, rolled
10104	10204	10304	Fruit or fruit & nut bread, loaf, 8 inches or
			larger (banana, etc.); identify type on tag
10105	10205	10305	Vegetable or vegetable & nut bread, loaf, 8
			inches or larger (pumpkin, etc.);
			identify type on tag
10106	10206	10306	Cinnamon coffee cake, no frosting,
			square or rectangle shape, must be
			removed from pan
10107	10207	10307	Fruited coffee cake, square or
			rectangle shape, must be removed
			from pan; identify type on tag

SECTION B - YEAST BREADS

No yeast breads entered in this section may be made in a bread machine! See Section I – Special Classes for Bread Machine Class.

JR	INT	SR
JK	INT	SK

10108	10208	10308	Dinner rolls, 4, plain	
10109	10209	10309	Fancy sweet rolls, 4, no raisins, nuts, etc., with or without icing; identify type on tag	
10110	10210	10310	Loaf bread – white	
10111	10211	Novelty yeast breads; identify type on tag		
10112	10212	10312	Loaf bread, other than white (rye, wheat, raisin, etc.); identify type on tag	

SECTION C - CAKES

All cakes (except decorated cakes) must fit under 10" cake dome.

All cakes must be removed from the pan.

SEE RULE #5 ABOVE.

Classes

JR	1111	R	
10113	10213	10313	Chocolate batter cake, 2 or 3 layers,
			any frosting (no German chocolate)
10114	10214	10314	Golden batter cake, 2 or 3 layers,
			any frosting
10115	10215	10315	Cupcakes - 4, golden batter, no
			frosting

Section C - CAKES CONTINUED

Classes

JR INT SR

3	11		,
10116	10216	10316	Cupcakes - 4, Chocolate batter, no frosting
10117	10217	10317	Chiffon cake, no frosting
10118	10218	10318	Marble batter cake, 2 or 3 layers, any frosting
10119	10219	10319	Pound Cake, plain, no frosting, no nuts (no loaf cake) - must be baked in a round tube or bundt pan
10120	10220	10320	Applesauce cake, no frosting, bundt pan acceptable
10121	10221	10321	Angel food cake, no frosting - must be baked in a round tube
10122	10222	10322	Chocolate pound cake, no frosting (no loaf cake) - must be baked in a round tube or bundt pan
10123	10223	10323	Spice batter cake, 2 or 3 layers, any frosting
10124	10224	10324	Decorated cake, 1, will be cut/tasted, all decorations must be edible
10125	10225	10325	Decorated cupcake, 1, standard size, will be cut & tasted, all decorations must be edible

${\bf SECTION}\ {\bf D}-{\bf COOKIES}$

PLEASE FOLLOW CLASS DEFINITIONS:

- > 6 on paper plate, in plastic bag
 - Only Fancy Cookies may have filling or icing.
- Drop Cookies: Dough is dropped by rounded teaspoons onto cookie sheet
- Rolled Cookies: Must be rolled out on board & cut into shapes with a cookie cutter.
- Pressed Cookies: formed into shapes with cookie press.
- Refrigerator Cookies: Dough is formed into a roll, refrigerated, then thinly sliced.
- Molded Cookies: Dough is formed into desired shape with your hands & can be flattened with a fork.
- Bar Cookies: Dough is spread into a pan, baked & cut.

ALL COOKIES must be baked & must have flour as an ingredient.

SECTION D - COOKIES CONTINUED

Classes

JR INT SR

10126	10226	10326	Drop Cookies other than Chocolate Chip
10127	10227	10327	Chocolate Chip Cookies TRADITIONAL ONLY – No Chocolate Batter
10128	10228	10328	Molded Cookies ex. Snickerdoodles, peanut butter cookies
10129	10229	10329	Pressed Cookies
		10330	Pizelle or Swedish Rosettes & Timbales (Senior Exhibitors Only)
		10331	Pfeffernuess, Tea Cakes, Bon Bons, or other ball shaped Cookies (Senior Exhibitors Only)
10132	10232	10332	Miscellaneous Bar Cookies, no icing
10133	10233	10333	Fancy Cookies, filled, iced, etc., no brownies
10134	10234	10334	Traditional Brownies, no icing
10135	10235	10335	Rolled Cookies, must be uniform in shape, all alike
10136	10236	10336	Refrigerator Cookies (the dough is formed into a roll & is sliced after being refrigerated – just chilling the dough does not make a cookie a refrigerator cookie)

SECTION E - CANDY

6 pieces on paper plate, in plastic Bag

All fudge must be cooked on top of stove. Cooking the fudge <u>DOES NOT</u> mean just melting the chocolate and/or

other ingredients.

See Section I –Special classes for fudge cooked in the microwave oven.

Classes

JR	INT	SR	
10137	10237	10337	Fudge, peanut butter, cooked, no nuts,
			no chocolate, peanut butter
			only
10138	10238	10338	Fudge, chocolate, cooked, no nuts, no
			peanut butter, chocolate only
10139	10239	10339	Mints, uncooked , no chocolate,
			must be uniform in shape & color

SECTION F – PIES MUST be in disposable foil pans OTHERS NOT ACCEPTED

Classes

Classes						
JR I	NT SR					
10140	10240	10340	Apple pie, double pastry crust, no cream filling, no other fruit, no canned pie fillings			
10141	10241	10341	Cherry pie, double pastry crust, no cream filling, no other fruit, no canned pie fillings			
10142	10242	10342	Blueberry pie, double pastry crust, no cream filling, no other fruit, no canned pie fillings			
10143	10243	10343	Baked pastry crust, no filling			

SECTION G - NUTRITION POSTER CONTEST

Classes

JI	R I	NT S	R
10144	10244	10344	Poster 14" x 22" displaying information
			on food groups, nutrition, diets or
			balanced meals. To be judged on
			originality, neatness, nutritional
			message & eye appeal.

SECTION H - FOOD PRESERVATION

All entries must be processed & sealed in standard canning jars, including jams & jellies. Label jar with processing methods & time. Recipes not required. No rusty lids.

• Any size jar is acceptable. See "Ball Blue Book" or (Alltrista Consumer Products Co (www.homecanning.com) for standards (headspace, processing time, etc.)

Classes


JR INT SR

10145	10245	10345	Fruits (1/2 inch headspace)
10146	10246	10346	Fruit juices (1/4 inch headspace)
10147	10247	10347	Vegetables (low-acid = 1 inch head- space; high-acid = 1/2 inch headspace)
10148	10248	10348	Vegetable juices (1/4 inch headspace)
10149	10249	10349	Pickles (1/2 inch headspace)
10150	10250	10350	Relishes (1/2 inch headspace)
10151	10251	10351	Jams or preserves, no wax (1/4 inch headspace)
10152	10252	10352	Jellies, no wax (1/4 inch headspace)

SECTION I – SPECIAL CLASSES

Classes

JR	INT	SR	
10153	10253	10353	Loaf of Yeast Bread Must be made & baked in a bread machine. Do not
			use prepared mix. Recipe must be included. identify type on tag
10154	10254	10354	Cake made with cake mix & additional ingredients, frosted or plain. Recipe must be included. identify type on tag
10155	10255	10355	Cookie gift basket or box, 5 different kinds of cookies, 6 each, arranged in decorated box or basket as you would use as gift. Place 1 additional cookie of each kind in plastic bag for judging. If selected to be sold at cake auction, container will not be returned.
10156	10256	10356	Fudge, chocolate, cooked in microwave oven, no nuts, no peanut butter, chocolate only – 6 pieces on paper plate, in plastic bag.
10157	10257	10357	Fudge, peanut butter, cooked in the microwave oven, no nuts, no chocolate, peanut butter only – 6 nieces on paper plate. in plastic bag.





Choose & Cut Your Christmas Tree at a 4-H Family's Farm This Holiday Season!

A Snowball's Chance Tree Farm, LLC. 10760 Marriottsville Rd. Randallstown, MD 21133

www.aSnowballsChanceTreeFarm.com

Mention this advertisement, and receive \$10 off your purchase of trees, fresh wreaths & holiday décor!

DEPARTMENT 11 - HOBBIES AND CRAFTS SUPERINTENDENTS - JOYCE TRUXEL and ANN PRICE-DAVIS

SPECIFIC RULES:

- 1. Craft entries will be evaluated in terms of the following definition of a quality craft: "A QUALITY craft reflects the craftsman's imagination & skill in creating decorative &/or useful handmade items from appropriate designs & materials.
- 2. Each item MUST be marked KIT or NOT KIT. If not marked it will be judged as a kit.
- 3. Entries for miscellaneous will be accepted only if there is not a class listed for the article entered.
- 4. Craft items SHALL NOT contain food items, i.e., wrapped or unwrapped candy, gum drops, ginger bread, etc.

Section A – Junior Section B – Intermediate Section C – Senior

Classes

JR	INT	SR	
11101	11201	11301	Basketry (Indicate reed or paper twist, yarn, fiber cloth)
11102	11202	11302	Candle
11105	11205	11305	Ceramics –painted, stained or glazed
11106	11206	11306	Collage – cloth or paper
11107	11207	11307	Decorative Painting – (painting/stenciling on glass, wood, china, basketry), (no clothing)
11108	11208	11308	Decoupage Item
11109	11209	11309	Educational Display or Poster about crafts ("how to") Eggery – All eggs must be blown
1110	11210	11310	Eggery – All eggs must be blown (no cooked or raw eggs)
11111	11211	11311	Fabric Craft (not wearable)
11112	11212	11312	Hobby Collection
11113	11213	11313	Holiday Craft – Christmas (no wreaths)
11114	11214	11314	Holiday Craft – Other (no wreaths)
11115	11215	11315	Jewelry – (indicate original or kit with instructions)
11116	11216	11316	Leather Work – Stamped or Tooled (indicate if kit)
11117	11217	11317	Mask Making
11118	11218	11318	Metal Craft
11119	11219	11319	Miniatures – (i.e.: Doll House Furniture, Scale 1in. to 1ft.)
11120	11220	11320	Miscellaneous – (does not fit in any of the other categories)
11121	11221	11321	Modeling – clay or plaster (molded)
11122	11222	11322	Models – (no model rockets, no Legos)
11123	11223	11323	Mosaics – (tiles, seeds, glass, etc.)
11124	11224	11324	Nature Craft – (i.e.: cornhusk dolls, no terrarium or wreath)

Classes

JR	INT	SR	
11125	11225	11325	Paper Craft – (Quilling, cut designs, twist, etc.)
11126	11226	11326	Paper Mache – (no masks)
11127	11227	11327	Puppet
11128	11228	11328	Recycled Craft
11129	11229	11329	Rock or Shell Craft – (not a collection)
11130	11230	11330	Sand Art
11131	11231	11331	Scrapbook
11132	11232	11332	Sculpture – clay or plaster
11133	11233	11333	Sculpture – stone, metal, wire
11134	11234	11334	Shadow Box
11135	11235	11335	Soap Making (clarify process)
11136	11236	11336	Stained Glass – (leaded Type)
11137	11237	11337	Stamping – monoprint
11138	11238	11338	Stamping – rubber – Paper Craft – No Clothing
11139	11239	11339	String Art or Wire Art
11140	11240	11340	Wearable Art – liquid embroidery, batik, stencil,
11141	11241	11341	Weaving – (must state loom or
11142	11242	11342	Wreaths
11143	11243	11343	Wreaths – holiday themed
11144	11244	11344	Duck Tape – craft must be 90% duck tape, any colors, no
11145	11245	11345	Weaving- rubber band style- -i.e., rainbow loom, twist-n-
11146	11246	11346	Legos – create any item using legos, not to exceed 12";
11147	11247	11347	Pottery - Hand-thrown, original,
11148	11248	11348	Blown Glass

DEPARTMENT 12 – HOME ENVIRONMENT AND FAMILY LIFE SUPERINTENDENTS - KAREN DONAHUE and TIFFANY KAMINSKY

SPECIFIC RULES:

1. Craft and wooden items must be entered in the Hobbies & Crafts and Science departments, respectively.

Section A – Junior Section B – Intermediate Section C – Senior

Classes

JR INT SR

			L
12101	12201	12301	Decorative bulletin board - may have wooden frame
12102	12202	12302	Decorative trash can
12103	12203	12303	Storage item - fabric only - (locker caddy, laundry bag, covered hanger, etc.)
12104	12204	12304	Table coverings – (table cloth, 4 place mats, 4 napkins or table runner)
12105	12205	12305	Desk Accessories - 2 different items (blotter, bookends, pencil holder, etc.)
12106	12206	12306	Kitchen accessories - fabric only (toaster, blender or mixer cover, pot holder, etc.)
12107	12207	12307	Bedroom accessories (bedspread, comforter, dust ruffle, pillow sham, etc.)
12108	12208	12308	Window treatments (balloon shade, valance, curtain, drapery, etc.)
12109	12209	12309	Decorative hand or guest towels - 2, needlework, appliqué or other fabric trimmed
12110	12210	12310	Decorative pillowcase – needlework
12111	12211	12311	Framed needlework picture – counted cross stitch
12112	12212	12312	Framed needlework picture – candle wicking
12113	12213	12313	Framed needlework picture – other type of needlework
12114	12214	12314	Framed needlework picture – holiday design
12115	12215	12315	Needlework plastic canvas - flat item
12116	12216	12316	Needlework plastic canvas - 3 dimensional item
12117	12217	12317	Framed fabric picture – needlework used in design
12118	12218	12318	Framed fabric picture – may use paints, sequins, fabric trims (not needlework)
12119	12219	12319	Wall hanging - latch hook - no frame or hoop
12120	12220	12320	Wall hanging – fabric (no needlework or latch hook, no frame or hoop)
12121	12221	12321	Wall hanging – pieced or appliquéd and quilted, no frame
12122	12222	12322	Decorative pillow – patchwork design, machine pieced or hand-pieced, quilted
12123	12223	12323	Decorative pillow - patchwork design, machine pieced or hand pieced, not quilted
12124	12224	12324	Decorative pillow - pre printed fabric design, machine or hand-quilted
12125	12225	12325	Decorative pillow - fabric painted
12126	12226	12326	Decorative pillow - counted cross stitch
12127	12227	12327	Decorative pillow - other types of needlework
12128	12228	12328	Decorative pillow - needlework, holiday design
12129	12229	12329	Decorative pillow - latch hook
12130	12230	12330	Decorative pillow – plain
12131	12231	12331	Decorative pillow - novelty shapes, usually from kit/pattern, no latch hook
12132	12232	12332	Pillow sham or pillowcase - no needlework
12133	12233	12333	Afghan, knitted or crocheted
12134	12234	12334	Other accessory for the home – knitted or crocheted
12135	12235	12335	Bedspread, quilt or comforter

12136	12236	12336	Quilt top only, pieced or appliquéd, 45" x 56" for JRs. & INTs. 45" x 56" or larger for SRs.
12137	12237	12337	Miniature quilt, smaller than 20" x 24" - pieced or appliquéd and quilted
12138	12238	12338	Club or small group project - Quilt, etc. Items can be worked on by one or more 4-H members of the same club. Project entered by one 4-Her. Attach card with following: number working on project, their names – Intended use – (ex. Children's hospital, raffle, etc.)
12139	12239	12339	Student gift basked or box - a collection of five home environment items for a student arranged in a decorated box or basket you would use for a gift. Indicate grade level of the recipient. A max. of 3 purchased nonperishable items may be included (pencils, silk flowers, etc.)
12140	12240	12340	Educational poster or display (how to make curtains, types of yarns, etc.)
12141	12241	12341	One large scrapbook containing suitable pictures for children 2-3 years of age
12142	12242	12342	One large scrapbook containing suitable pictures for children 4-5 years of age
12143	12243	12343	Homemade Toy, original
12144	12244	12344	Homemade Toy, made from kit
12145	12245	12345	Homemade Doll, original, no kits
12146	12246	12346	Homemade stuffed animal, original, no kits
12147	12247	12347	Homemade game (exhibit 1), attach instructions on how to play the game and give the age level, must fit on 12" deep shelf.
12148	12248	12348	Babysitting Kit – A bag of games, books and toys that can be taken to each babysitting job. Minimum of 10 articles, at least 3 of which must be homemade
12149	12249	12349	Child care reference book containing articles, pictures, and other information on child care and babysitting. May include information on feeding, play and preparation for nap and bedtime.
12150	12250	12350	Original story book - needs to tell a story - specify age of child
12151	12251	12351	Original education book or skit, not a story, identify age level
12152	12252	12352	First-aid kit: include list of basic content
12153	12253	12353	Visual aid – create an item (picture book, puppet, flannel board, etc.) to use when telling a story to a child. Attach card on how it will be used.
12154	12254	12354	Family life or babysitting display (example: toy safety, child safety, child care). It must stand alone and cannot exceed 32" wide x 17" deep x 42" high.



Chris Knight
Farrier Services
20+ years exp.
443.293.2700 (text or call)

Serving Baltimore County / Southern York area.



DEPARTMENT 13 - PHOTOGRAPHY SUPERINTENDENTS - DANI CORONEOS and ALLYSON WASHINGTON

SPECIFIC RULES:

- 1. EXHIBITORS WILL BE LIMITED TO A TOTAL OF **6 ENTRIES.**
- 2. Refer to the 4-H State Fair rules concerning class descriptions so while preparing for exhibition in the County Fair, exhibitors may plan to meet State Fair requirements to have a qualified entry at the State Fair.
- 3. All photos must be at least 5" x 7" in size and not larger than 11" x 14", except sequence/story classes, which should be a minimum 4" x 6", max of 5" x 7" in size. (Example: buildings, flowers, people)
- 4. All photos must be mounted on a firm mat weight board using spray adhesive, heat seal or other permanent mounting medium. Use pre-cut mat if needed. Poster Board and Foam Core not acceptable. Do not frame photos and do not use clips of any kind. Photos may be mounted horizontally or vertically. Mat size should correspond to photo size: Photo: 5" x 7" Mat: 8" x 10"; Photo: 8" x 10" Mat: 11" x 14"; Photo: 11" x 14" Mat: 16" x 20"
- 5. In sequence class the mounting may be wide enough to attractively accommodate all of the photos in the sequence.
- 6. Do NOT cover photos with plastic, cellophane, or ANY other covering.
- 7. The following information must be printed on the <u>upper left-hand corner of the back</u> of the mount: Exhibitor's Name, Age, 4-H County and Phone. A white 3" x 5" card must be taped to the top, back, right corner of the mount. The following information must be <u>typed</u> on the card: Title of Picture; Date Picture Taken; Name of Camera; Type of Camera; Kind of Film Used.
- 8. The entry tag should be attached with string and taped to the back to hang on the right side (top front) of the photo.
- 9. All photos must be the current year's work (August 2018 through July 2019) and must be taken by the exhibitor.

SECTION A - BLACK AND WHITE PHOTOS

Classes

SECTION B – COLOR PHOTOS (cont'd)

Classes

JR	INT	SR	
13101	13201	13301	Single picture, any subject other than
			those listed in this section
13102	13202	13302	Single picture, building
13103	13203	13303	Single picture, people
13104	13204	13304	Single picture, landscape or waterscape
13105	13205	13305	Single picture, animals, birds or insects
13106	13206	13306	Single picture, action
13107	13207	13307	Single picture, flowers or plants
13108	13208	13308	Sequence of 2 to 5 pictures telling a story
13109	13209	13309	Collage, overlapping photos
13110	13210	13310	Single picture, digitally altered photo
13111	13211	13311	Miscellaneous, pinhole camera pictures, photo grams, others that have merit but do not conform with any other class

J	R II	NT SI	₹
13120	13220	13320	Single picture, flowers or plants
13121	13221	13321	Single picture, "Picture Baltimore County", a picture that depicts a scene or life in Baltimore County
13122	13222	13322	Single picture, "County Fair", a picture taken at last year's Baltimore County 4-H Fair
13123	13223	13323	Single picture, "Picture 4-H", a picture of someone working with their projects, club event, meeting, etc.
13124	13224	13324	Sequence of 2 to 5 pictures telling a story
13125	13225	13325	Collage, overlapping photos
13126	13226	13326	Single picture, digitally altered photo.
13127	13227	13327	Miscellaneous, pinhole camera pictures, photo grams, others that have merit but do not conform with any other class

SECTION B - COLOR PHOTOS

SECTION C – ENLARGEMENTS (Not divided into Jr., Int., or Sr.)

Classes

JR	INT S	R	
13112	13212	13312	Single picture, any subject other than those listed in this section
13113	13213	13313	Single picture, building
13114	13214	13314	Single picture, people, 1 person
13115	13215	13315	Single picture, people, 2 or more persons
13116	13216	13316	Single picture, landscape
13117	13217	13317	Single picture, waterscape
13118	13218	13318	Single picture, animals, birds or insects
13119	13219	13319	Single picture, action

Classes

Ī	13001	Black and White Enlargement	
ſ	13002	Color Enlargement	
ſ	13003	03 Digital Photo Enlargement	

SECTION D - EDUCATIONAL POSTER OR DISPLAY

Displaying information pertaining to photography, i.e., tips for taking good photographs, types of cameras, what makes pictures more interesting, etc.

Classes

JR	INT	~	
13128	13228	13328	Educational poster or display

DEPARTMENT 14 - PROJECTS FOR CLUBS

Booths, Banners, Scrapbooks, Shoe Box Floats, Graphic Design, Promotional Posters SUPERINTENDENT - ARLENE SHEATS

SECTION A - 4-H CLUB BOOTH EXHIBITS

At least 2 booths will be selected to represent Baltimore County at the MD State Fair. Alternates will be chosen.

ALL CLUB ENTRIES MUST BE ENTERED BY THE LEADER OR AN OFFICER.

SPECIFIC RULES:

1. Only one entry may be made by any one club.

Two classes: A) Annual-Themed "Ready, Set, Go" & B) Open-Themed - features any theme Promoting 4-H

- 2. Booths received between 3:00 and 8:00 pm on Wednesday.
- 3. Size and Construction: (for diagram see

http://www.marylandstatefair.com/uploads/files/2017%204H%20DIV%20T%204H%20FFA%20PROMO(1).pdf

- **NEW booth dimensions: 36" W x 30" D x 16" H** will be phased in during this year. New and old booth sizes will be judged together.
- The sides must be in the shape of a right triangle using the following dimensions: 16" tall x 30" long/deep.
- Old booth dimensions 47" W x 36" D x 22" H will be accepted during the phase in of the new size.

4. ID CARD:

- Identification card must be typed not hand written. Font size minimum 16pt.
- Card should be (business card size) 2"x3.5" in size and displayed horizontally.
- Securely attached to the bottom board, on the right front corner.
- The ID card must include the Club/Chapter Name and the county.
- Booths that do not have the proper ID will be judged, but will not qualify to go to State Fair.

5. Booth Details:

- Nothing in the booth may be taller than the sides of the booth where the item is placed. Booths will be covered with clear
 plastic to protect contents.
- No Electrical hookups will be provided.
- Structure MUST be constructed of durable materials that will look good for the duration of the fair.
- 7. Booth items MUST be securely fastened to prevent damage, loss or to prevent items from shifting if moved. Booths are often relocated after they are dropped off, if items shift due to poor design they will be left where they fall.

8. Booths MUST Display:

- Booth Title
- Minimum of one OFFICIAL 4-H Clover crest must be displayed with the minimum size of 4 inches horizontal or vertical.
- Suggestions: Use readable font choices and sizes, make sure to use proper clover and crest in readable formats, colors and sizes. This is marketing/promotional display, make sure to highlight your organization. When displayed can we tell who is promoting this booth and what for? Be creative with placements of logos, text, graphics, and 3-dimensional items.
- 5. Management will not be responsible for items damaged or stolen.
- 6. All work is to be done by the 4-H CLUB MEMBERS ONLY! Leaders may supervise work being done.
- 7. Clubs should have someone responsible for cleaning and keeping the booth in order throughout the Fair.

Proposed Premiums:

Blue - \$25 Red - \$22 White - \$20

BOOTH CLASSES

1401	Club Booth Exhibit – Annual Theme Club Booth Exhibit – Open Theme
1402	Club Booth Exhibit – Open Theme

BOOTH 4-H Score Card Categories			
Design and Structure Ratings			
Overall craftsmanship and cleanliness.			
Durability, Items securely fastened.			
Items fit into the booth.			
Visual Appearance			
Fonts are easy to read, large enough, and a pleasing color.			
The official 4-H Clover or FFA crest is clearly displayed.			
Creativity and imagination.			
Promotion Power Ratings			
Effective title and suitable subject content.			
Ability to convey a clear message related to the title.			
Ability to attract attention and hold interest.			

SPECIFIC RULES:

- 1. Only one (1) entry may be made by any one (1) club.
 - Two classes: A) Annual-Themed -"Ready, Set, Go" & B)Open-Themed features any theme promoting 4-H
- 2. Banners received between 3:00 and 8:00 pm on Wednesday.

3. Size and Construction:

- Banners must be 50" wide and 38" long.
- Banners must be able to be hung using a wooden dowel, curtain rod or pipe. The opening for the pole should to be a minimum of 3", and is included in the overall size of 38" long.
- The wooden dowel, curtain rod or pipe must be included with the banner for display purposes.
- Banners not meeting these size designations will be disqualified at the Judge's discretion.
- Banners may be constructed of any type of durable material with any type of application. Appliqué and embroidery are suggested applications.
- Must be able to be folded or rolled.
- Design must be on one side of the banner only and should be two dimensional, expressing one idea.

4. Banner MUST Display:

- Banner Title
- Minimum of one OFFICIAL 4-H Clover

5. ID CARD:

- Identification card must be typed not hand written. Font size minimum 16pt.
- Card should be (business card size) 2"x3.5" in size and displayed horizontally.
- Securely attached with safety pins, sewn, or glued on the back side of the banner on a bottom corner.
- The ID card must include the Club/Chapter Name and the county.
- Banners that do not have the proper ID will be judged, but will not qualify to go to State Fair.
- 6. 4-H members are responsible for constructing the banner. Parents and leaders may assist but not assume total responsibility. Banner should illustrate a phase of work of the 4-H club.

Proposed Premiums: Blue - \$25 Red - \$22 White - \$20

BANNER CLASSES

1403	Club Banners – Annual Theme
1404	Club Banners – Open Theme

BANNER 4-H Score Card Categories		
Design and Structure Ratings		
Overall craftsmanship and cleanliness.		
Durability, Items securely fastened.		
Items fit into the booth.		
Visual Appearance		
Fonts are easy to read, large enough, and a pleasing color.		
The official 4-H Clover or FFA crest is clearly displayed.		
Creativity and imagination.		
Promotion Power Ratings		
Effective title and suitable subject content.		
Ability to convey a clear message related to the title.		
Ability to attract attention and hold interest.		

SECTION C - 4-H CLUB SCRAPBOOKS


SPECIFIC RUES:

- 1. A Club may enter a scrapbook containing several years of information. The book will be judged on the current year, July 2018 to July 2019 only. Your scrapbook should tell a story about what your club has done the past year.
- 2. Books may be separated into different categories according to the judge's discretion (ex. Clubs with larger than 20 members, clubs with smaller than 20 members, clubs with 3 or more years, clubs in existence 2 years or less).
- 3. Scrapbooks received between 3:00 and 8:00 pm on Wednesday

Proposed Premiums: Blue - \$25 Red - \$22 White - \$20

Scrapbook Class

405 Club Scrapbooks





WAGNER'S MEATS, LLC.

MOUNT AIRY LOCKER CO. 301-829-0500









To our Chloe, Brayden, and Timothy,

Serve your fellow club members, work hard, and strive to make your best better.

All of us at the Kelly Rae Ranch are cheering for you!

SECTION D - 4-H CLUB SHOEBOX FLOATS

SPECIFIC RULES:

- 1. Floats must be made of a cardboard shoebox. Turn box over and use the bottom as your float bed.
- 2. They may be decorated with any theme. Decorative materials such as paper mache, cloth and foil work best.
- 3. The size of the float should be no bigger than 14" x 9".
- 4. All shoebox floats received between 3:00 and 8:00 pm on Wednesday.
- 5. Judging criteria for shoebox floats: Originality, Craftsmanship, Neatness, Use of Materials, & Overall Appearance.

Proposed Premiums: Blue - \$25 Red - \$22 White - \$20

Shoebox Class

Club Shoebox Floats
Club Shoebox Floats

SECTION E – INDIVIDUAL SHOEBOX FLOATS

SPECIFIC RULES:

- 1. Floats must be made of a cardboard shoebox. Turn box over and use the bottom as your float bed.
- 2. They may be decorated with any theme. Decorative materials such as paper mache, cloth and foil work best.
- 3. The size of the float should be no bigger than 14" x 9".
- 4. All shoebox floats received between 3:00 and 8:00 pm on Wednesday.
- 5. Judging criteria for shoebox floats: Originality, Neatness Craftsmanship, Use of Materials, & Overall Appearance.

Shoebox Classes

JR	INT	SR	
1407	1408	1409	Individual Shoebox Floats

SECTION F - Graphic Art Design

Section Rules

1. Entry Qualification:

- Each 4-H member may only enter 1 design per class.
- 2. Graphic Art Designs received between 3:00 and 8:00 pm on Wednesday.

3. Size and Specifics:

- Designs may not be larger than an 8" x 10" and may be horizontal or vertical.
- Designs must be computer generated. Final file types can be: jpg, png, pdf, esp, or psd.
- All artwork created must be original, do not use images or photos from the internet.
- Suggested software to use could be Photoshop, Microsoft Publisher, or related.
- Final Graphic Art Designs should be: Printed on 8.5" x 11" Heavy White Card Stock/Coated Papers or 8" x 10" photographic paper. Glossy and matte finishes are accepted.
- All Designs must be mounted on a firm mat weight board. Designs must use an 11" x 14" mat. Use pre-cut mats if needed.
- Note: Files such as jpg can be printed at local 1 hour photo shops.
- Be creative with the design, use readable fonts, send a clear message.

4. Graphic Art Designs will be divided into three classes:

- **County** create a design promoting your county 4-H program.
- Maryland create a design promoting the Maryland 4-H program.
- **Open** create a design promoting any 4-H project area or 4-H in general.

5. MUST Include:

- Include a minimum of one OFFICIAL 4-H Clover emblem.
- The following information must be printed on the back of the poster: Exhibitor's Name and 4-H County/City.

Proposed Premiums:

$$1^{\text{st}}$$
 - \$5.00 2^{nd} - \$4.50 3^{rd} - \$4.00 4^{th} - \$3.50 5^{th} - \$3.00 6^{th} - \$2.50 7^{th} - \$2.00 8^{th} - \$1.50 9^{th} - \$1.00

Graphic Design Classes

s JK	INT	SK	
1410	1411	1412	Graphic Design – County
1413	1414	1415	Graphic Design – Maryland
1416	1417	1418	Graphic Design – Open

SECTION G - PROMOTIONAL POSTERS

Section Rules & Regulations

1. Entry

• Promotional Posters received between 3:00 and 8:00 pm on Wednesday.

2. Size and Construction:

- Posters must be exactly 14" x 22" and may be horizontal or vertical.
- Posters must be drawn on or affixed to standard poster board and must be two-dimensional. Exhibitors may use any med. including: marker, crayon, acrylic, oil, ink or collage.

3. Posters may feature any theme promoting 4-H.

4. Posters MUST Include:

- The OFFICIAL 4-H Clover emblem or FFA crest, and the theme title on the front side.
- The following information must be printed on the upper left-hand corner of the back of the poster: Exhibitor's Name and 4-H County/City.

Proposed Premiums: Blue - \$5.00 Red - \$4.00 White - \$3.00

Classes

JR	INT	SR	
1419	1420	1421	Promotional Poster

PATRON ADS

Wyatt-Relax, have fun & enjoy!

Go Lilly, Sophia & Scarlette

Drew & Christy Cashman

GO(AT) get them Wyatt!

Let's Go JAKE! Love, Kelsey

Dani Coroneos

Let's go Wyatt!



DEPARTMENT 15 - SCIENCE SUPERINTENDENT - MICHAEL MEADOWS

SPECIFIC RULES:

- 1. Exhibitors must comply with Department Rules and Regulations.
- 2. Exhibits must be constructed or developed by exhibitor in the current year. NO REPEAT ENTRIES!
- 3. ENTRIES WILL BE ACCEPTED AND RETURNED IN ACCORDANCE WITH THE PUBLISHED FAIR SCHEDULE.

Rules for All Classes - EXCEPT Woodworking, Metalworking, and Electrical

- 1. Use Project Guides for exhibiting information.
- 2. Where exhibits are the result of self-directed projects, include a brief description of how the exhibitor developed the project, from original idea to the finished project.
- 3. Where collections are made up of a number of specimens, the minimum number for a County 4-H Fair exhibit will be 10, except for Insect Collection, which will have at least 15 specimens. Refer to the State Fair for rules concerning various collections, so while preparing for exhibition in the County Fair, exhibitor may plan to meet State Fair requirements to have a qualified entry at the State Fair. Follow Project Guides wherever possible.
- 4. Exhibits must have a statement of the intended purpose of the exhibit and should be accompanied by schematics or diagrams where necessary to show how the exhibit relates to the Science area in which it is entered.
- 5. Display exhibits should be self-explanatory.

Rules for Woodworking, Metalworking and Electrical Classes

- 1. Use Project Guides for exhibiting information.
- 2. Each article must be accompanied by the plans, blueprints, working drawings, sketches, etc., used for construction. Include a statement as to the intended use of the article. These items should be placed in an envelope and fastened securely to the exhibit by string or tape.
- 3. If items were made in a shop class at school (no plans given out), make your own set & include a statement as above.
- 4. Birdhouses with perches attract unwanted, nonnative birds, not native birds such as blue birds. Therefore birdhouses should be made without perches.

*Computer technology exhibits will be judged as soon as possible after entry, and may be removed by the exhibitor at any time after judging. Superintendent's initials must appear on exhibitor's copy of his/her entry form.

SECTION A – PHYSICS

(Motion, Heat, Light, Sound, Electricity) Classes

JR	INT	SR	
15101	15201	15301	Practical electrical application
15102	15202	15302	Electronic kit
15103	15203	15303	Electronic game / quizzes
15104	15204	15304	Rocketry, single stage
15105	15205	15305	Rocketry, multi stage
15106	15206	15306	Heat, light, sound or motion display
15107	15207	15307	Miscellaneous physics exhibits

SECTION B - GEOLOGY

(Earth's Crust Structure, Rock and Soil Formation)

Classes

JR	INT	SR	
15108	15208	15308	Soil collection (min. 10 different samples)
15109	15209	15309	Diorama/model of a section of earth's crust
15110	15210	115310	Rocks and mineral collection (min. 15 unpolished samples)
15111	15211	15311	Diorama/model of a volcano
15112	15212	15312	Miscellaneous geology exhibit

SECTION C - ECOLOGY

(Relationship of Living Things to their Environment, including Entomology, Biology, Zoology)

Classes

JR INT SR

15113	15213	15313	Insect collection (min. 25 specimens in 3 or more orders)
15114	15214	15314	Bark/wood collection (min 15 species)
15115	15215	15315	Leaf/leaf print collection (min. 25 different samples)
15116	15216	15316	Seashell collection (min 15 different samples)
15117	15217	15317	Animal/veterinary science display
15118	15218	15318	Health/safety display
15119	15219	15319	Fishing lure and/or fly collection, label lures and tell for what kind of fish it would be used, state whether flies are wet or dry and for what kind of fishing it would be used
15120	15220	15320	Educational poster, display, etc. about fishing, such as water safety, equipment used, fish habits
15121	15221	15321	Miscellaneous ecology display

SECTION D - ASTRONOMY (Composition, Position, Size and Movement of Heavenly Bodies, including Earth Atmosphere)

Classes

Classes

JR	INT	SR	
15122	15222	ロラインフ	Weather/Atmosphere Display -
13122			Earth or Other Planet
15123	15223	15323	Models or Solar System, Planets
13123	13223	13323	and their Moons, etc.
15124	15224	15324	Telescope Models/Diagrams
15125	15225	15325	Miscellaneous Astronomy Exhibits

SECTION E - BOTANY (Plants, their Classifications, Life Cycles, Growth, Structure)

Classes

Classes JR	INT	SR	
15126	15226	15326	Weed collection (min. 25 different samples)
15127	15227	15327	Herbaceous wildflower collection (min. 25 different samples)
15128	15228	15328	Annual/perennial garden diagram/plan
15129	15229	15329	Miscellaneous botany exhibit

SECTION F - CHEMISTRY (Composition, Properties, **Conversion and Formulas of Substances)**

Classes

JK	11 1 1	SR	
15130	15120 15220	15330	Display, chemical composition of common substances
15131	15231	15221	Display, basic chemistry applied for everyday use
13131	13231	13331	for everyday use
15132	15232	15332	Diagram/model, dry cell battery
15133	15233	15333	Diagram/model, wet cell battery
15134	15234	15334	Miscellaneous chemistry exhibit

APPLIED SCIENCE (Examples of the Sciences at Work for People)

SECTION G - WOODWORKING

Classes					
JR	INT	SR			
15135	15235	15335	Wooden bird house/feeder – (without perch, rule #4)		
15136	15236	15336	Small wooden furniture, longest dimension less than 22 inches		
15137	15237	15337	Large wooden furniture, longest dimension more than 22 inches		
15138	15238	15338	Farm or shop woodwork item		
15139	15239	15339	Wooden toy or game		
15140	15240	15340	Single piece item, only 1 piece of wood		
15141	15241	15341	Multi-piece item, two or more pieces of wood		

15142	R I 15242	NT S 15342	Utility items – grilles, plant holders, trays
15143	15243	15343	Fireplace accessories
15144	15244	15344	Hand tools
15145	15245	15345	Machined parts
15146	15246	15346	Miscellaneous fabricated/welded exhibit

SECTION J - ELECTRICAL

JR	INT	SR	
15147	15247	15347	Lamps
15148	15248	15348	Extension cords
15149	15249	15349	Drop lights
15150	15250	15350	Miscellaneous electrical/electronic exhibit

SECTION K - COMPUTER TECHNOLOGY

Classes

JR	INT	SR	
15151	15251	15351	Hardware - external I/O device,
			running, with computer
15152	15252	15252	4-H project, running, with listing an
13132	15152 15252	10002	loading instructions
15153	15153 15353 1	15353	Software - game/other, running, willisting and loading instructions
10100	10200		listing and loading instructions
			Documentation - user manual,
15154			instructions, flow charts, listings
			display format

SECTION L - EDUCATIONAL SCIENCE EXHIBIT An Educational Display or Poster with information that would help educate the public about any phase of Science.

Classes

INT JR SR

			Science educational exhibit, ex.
15155	15255	15355	shooting sports, sports
			fishing.recycling, bicycle safety.

SECTION M - ROBOTICS CONTEST **Assistant Superintendent TBA**

- 1. Contest held Saturday 9am to Noon
- 2. Contest will follow game rules published for the State contest. See below.
- 3. Team consist of 3-8 members
- 4. Registration Deadline May 15th.

Class – For Office Use Only

15000	Robotics Contest Team – 3-8 members	
-------	-------------------------------------	--

Premium - 1st Place Team - \$10 Club Check

DEPARTMENT 16 – VEGETABLES SUPERINTENDENT - WENDY DILWORTH

SPECIFIC RULE:

1. Entries must be home grown.

$\label{eq:section} \textbf{Section A-Junior Section B-Intermediate Section C-Senior}$

Classes JR INT SR

JK	INT	SR		
16101	16201	16301	Beets, pickling, under 1 ½" 3 with tops off	
16102	16202	16302	Beets, slicing, 1 1/2" - 2 1/2", 3 with tops off	
16103	16203	16303	Cabbage, 1 head	
16104	16204	16304	Carrots, 3 with tops off	
16105	16205	16305	Cucumbers, pickling, 3	
16106	16206	16306	Cucumbers, slicing, 3	
16107	16207	16307	Eggplant	
16108	16208	16308	Onions, white, 3	
16109	16209	16309	Onions, yellow, 3	
16110	16210	16310	Peppers, bell, 3 with stems	
16111	16211	16311	Peppers, banana, 3 with stems	
16112	16212	16312	Peppers, Hot, 3 with stems	
16113	16213	16313	Peppers, any other variety, 3 with stems	
16114	16214	16314	Potatoes, 4	
16115	16215	16315	Tomatoes, 3 red without stems	
16116	16216	16316	Tomatoes, 6 red salad, without stems	
16117	16217	16317	Tomatoes, 3 green without stems	
16118	16218	16318	Tomatoes, 6 green salad, without stems	
16119	16219	16319	Tomatoes, Heirloom, 3 without stems. Variety and source of seeds must be identified	
16120	16220	16320	Sweet corn, 3 with husk, yellow or white	
16121	16221	16321	String beans, 12 green	
16122	16222	16322	String beans, 12 wax	
16123	16223	16323	Summer squash, yellow bush, 3 with stems	
16124	16224	16324	Summer squash, patty pan, scallop, 3 with stems	
16125	16225	16325	Summer squash, zucchini, 3 with stems	
16126	16226	16326	Broccoli, in jar of water	
16127	16227	16327	One melon, any variety	
			1	

Classes

JR	IN	Γ SR	
	16228	16328	Herbs, leaf, identify
16129	16229	16329	Herbs, seed, identify
16130	16230	16330	Herb collection in container of water, 5 items, can be both leaf and seed. Must identify . At least 2 must be entered in their individual classes.
16131	16231	16331	Vegetable, any other variety. Must identify.
16132	16232	16332	Vegetable, any other variety different from one entered in classes 14128, 16228, 16328. Must identify.
	16233	16333	Vegetable collection, a display of at least 5 different kinds of vegetables. At least 3 must be entered in their individual classes.
16134	16234	16334	Vegetable oddity, no man made alterations or decorations
16135	16235	16335	Creative vegetable art, use one or more real vegetables, add odds and ends and let your imagination create a work of art
	16236	16336	Creative vegetable art, use one or more real vegetables, no other items allowed
	16237	16337	Any fruit, 3 of one variety
16138	16238	16338	Any berry, 6 of one variety
	16239	16339	Vegetable plant (whole) in store bought container- include at least one mature plant potted in soil
	16240	16340	Vegetable plant (whole) in recycled/handmade container-include at least one mature potted plant in soil
16141	16241	16341	Vegetable or fruit educational poster or display - include information pertaining to vegetables or fruits such as preparing your garden, eat healthy with vegetables, how to transplant cuttings, etc.

Dairy/Tack/Displays released Saturday night 10:00 – 11:00pm & Sunday 9:00am to noon. No Dairy/Displays/Tack to be taken down/packed up/removed from building before 10:00pm Saturday (Includes decorations, tools, supplies, animals, etc.)

HOWEVER, ALL DAIRY EXHIBITORS MUST BE PRESENT SUNDAY morning by 9:00am to clean up and help fold/stack pens.

Then, sign out with Department Superintendent. EXHIBITORS who fail to comply with the above or fail to sign out will FORFEIT PREMIUMS

DAIRY DEPARTMENT RULES

DEPT 17 Dairy Cows and Heifers DEPT 18 Dairy Steers DEPT 19Dairy Goats

Dairy General Rules:

- 1. See General Rules and Regulations
- 2. **Show Attire:** 4-H exhibitors must wear approved uniforms at all times while in show ring, as clearly stated in Rule #23 of the General Rules and Regulations.
- 3. Note: All entries are subject to Animal Health Requirements for Admission to MD Fairs and Shows. Ringworm, Warts, and Skin Infections will be reasons for rejection from the show. Health papers are required and will be checked.
- 4. All Dairy breeding animals must be registered with the appropriate breed association in the name of the 4-H member exhibiting the animal by July 1 of the current year. Registration papers are required and will be checked.
- 5. All Dairy Market and Feeder Steers must be owned and registered by January 1 of the current year, except Dairy Feeder Steers in Class #1801 which must be owned and registered by May 1 of the current year.
- 6. **Leased Dairy animals** must have a Lease Agreement signed and on file in the County Extension Office by June 1 of the project year which will be in effect for a twelve (12) month period. The Lease Agreement will be reviewed by the Sponsor and Lessee prior to entering the animal at any Dairy Show to ensure that responsibilities are being carried out by the Lessee. The sponsor will sign for Lessee Compliance in the Lease Agreement and a **copy of the Lease Agreement must be mailed to Valerie Harlan.**
- 7. Exhibitors are limited to one (1) entry per Dairy Cow and Heifer classes, two (2) entries per Dairy Goat classes, (2) Market Steers, and (2) Feeder Steers. Each animal must be shown by the owner. Exhibitors with more than one entry in a class may have another 4-H exhibitor of the same age or younger show an animal. A leased animal may be exhibited in the appropriate Calf and Yearling Classes. An animal may be shown in the Cow classes only if the 4-H youth leased the animal as a Calf or Yearling.
- 8. All 1st & 2nd place Market Animals must be presented for selection of Grand & Reserve Grand Champions.
- 9. All exhibits must be in place on Wednesday by 9:00pm, except Dairy Cows.
 - Animal Exhibitors must have registration and health papers available at all times.
 - ALL REQUIRED EAR TAGS (farm tag, 4-H tag, RFID tag, scrapie tag) MUST BE IN PLACE PRIOR TO ARRIVAL AT THE FAIR GROUNDS. Animals without required tags upon arrival to the Fair Grounds will not be permitted on the grounds. In the event that any animal loses the tag prior to the Fair, the 4-H Extension Educator must be notified immediately.
 - In addition, all Cattle (registered or commercial) must have the US official RFID tag via the producer or vet as required by MDA. **NO NON-RFID TAGS WILL BE ACCEPTED.**
 - All goats are required to have appropriate scrapie identification.

- 10. Exhibitors are responsible for the care and feeding of their animals while on the Fairgrounds. All stalls must be cleaned before the exhibitors' animals will be released by the Department Superintendent or premiums will be forfeited.
- 11. Exhibitors must do their own fitting, including clipping, to be eligible to exhibit in fitting and showing and breed classes. Another 4-H member may assist with fitting. A UME approved volunteer or parent may provide direction and/or assist with the control of the animal only while being fitted.
- 12. Animals are to be kept in their pens or designated areas at all times except for show time or walking to the wash racks. Animals should never be walked in other areas of the barns or Fairgrounds. This is for the safety of both the General Public and the Animal.
- 13. Animals being shown in Fitting & Showing classes must be entered and shown in individual breed & age class.
- 14. Exhibits may be used for judging classes during the Dairy Judging Contest.

GOD BLESS CAROLYN MARGARET & LIAM MARTIN HAPPY FAIR WEEK!




LOVE, NANNY & MICKEY

Best of Luck to all 4H members & their families!

S&S Services Group, LLC

(Rich Single Jr., Pres.)



- FULL BUILDS
- FABRICATION
- MECHANICAL
- UPHOLSTERY
- COLLISION

- **ENHANCED** INSPECTIONS
- GENERAL REPAIR
- ASE CERTIFIED
- I-CAR CERTIFIED
- FACTORY & FLEET MAINTENANCE









15180 BARRENS ROAD NORTH STEWARTSTOWN, PA 17363 717.993.0*777*

The Purebred Dairy Cattle Association Show Ring Code of Ethics

Adopted May 5, 2015

The showing of registered dairy cattle stimulates and sustains interest in the breeding of registered dairy cattle. It is also an important part of the promotion, merchandising and breeding program of many breeders. For these reasons, the Purebred Dairy Cattle Association (PDCA) believes that it is in the best interest of all breeders of registered dairy cattle to maintain a reputation of integrity in dairy cattle shows and to present a wholesome and progressive image of dairy cattle in the show ring.

PDCA endorses this Show Ring Code of Ethics for all dairy breed shows and pledges its full cooperative support for its enforcement to show management, show judges, and the national breed associations.

The application of this Code of Ethics provides for absolute responsibility for an animal's condition by an owner, exhibitor, fitter or participant whether or not he or she was actually instrumental in or had actual knowledge of the treatment of the animal in contravention of this Code of Ethics. Dairy cattle exhibitors shall, at all times, deport themselves with honesty and good sportsmanship.

It is recognized that there are certain practices in the proper care and management of dairy cattle that are necessary in the course of moving dairy cattle to and between shows that are advisable to keep them in a sound, healthy state so they might be presented in the show ring in a natural, normal condition. At all times, exhibition livestock shall be treated in a humane manner and in accordance with dairy quality assurance practices so as to protect the health, safety and welfare of the livestock and the consuming public. No person shall present for exhibition or exhibit an animal which he or she knows, or has reason to suspect, is affected with or has been exposed to a dangerously contagious or infectious disease, or illegal or non- approved use of drugs, medication and/or prohibited substance, or residue.

The position of the Purebred Dairy Cattle Association is that all animals presented for exhibition shall be in their natural conformation and structure, free of any alteration or modification by injection or internal or external administration of any substance or by any involvement in unethical fitting.

Grooming and Preparation

Dairy cattle exhibitions are conducted under standards for evaluating conformation established by the PDCA *Unified Score Card* (2009), with specific breed characteristics taken into consideration by the show judge. In this connection, animals will be groomed and prepared for the judge's evaluation in order to display the animal's natural contour, conformation, performance and mobility. Specifically:

1. Changing the natural color of the animal is prohibited (*effective 6/1/2015*). However, external applications

- 1. Changing the natural color of the animal is prohibited (*effective 6/1/2015*). However, external applications of cosmetics that affect only appearance may be used, including by way of example hoof polishes and false switches.
- 2. The maximum allowable length of naturally growing hair anywhere on the topline is not to exceed 1". Exhibitors will be required to comply with this rule before the animal is allowed to enter the ring.
- 3. Addition of foreign objects, including but not limited to hair or hair substitutes, cloth or fiber, to change the natural contour or appearance of the animal's body is prohibited.
- 4. Externally sealing the teat end with a preparation that does not harm the animal's skin is permissible. Natural teat placement will be given preference over artificially positioned teats.

Violations: False, Deceptive or Unacceptable Practices

These practices are violations of the Code of Ethics and will be reported to show management and may be reported to the respective national breed associations:

- 1. Misrepresenting the age and/or milking status of the animal for the class in which it is shown.
- 2. Treating the animal, particularly the udder, internally or externally:
 - a. with an irritant or counter-irritant,
 - b. using a device to artificially create or enhance the udder crease,
 - c. using other substances as detected by testing that causes changes in the udder to artificially improve the conformation.
 - d. plugging of teat canal with foreign substances.
- 3. Surgical or unethical insertion of any matter under the skin or into body cavities, performed to change the natural contour or appearance of the animal's body (e.g., administration of fluid via a stomach tube or other similar apparatus to fill the rumen), though not to preclude practices required or involved in normal management.
- 4. Criticizing or interfering with the judge, show management or other exhibitors while in the show ring or other conduct detrimental to the breed or the show.
- 5. Challenging, threatening or interfering with an ethics committee appointed by show management to

monitor the animals on exhibit on the show grounds.

Exhibitor Responsibility

The act of entering an animal in a livestock show is the giving of consent by the owner, exhibitor, fitter and/or absolutely responsible person (hereinafter referred to as "Exhibitor") for show management to obtain any specimens of urine, saliva, blood, milk, or other substances from the animal to be used in testing. Materials may also be collected by ultrasound and photographic methods and by direct examination of animal.

The act of entering an animal is the giving of consent by the owner, exhibitor, fitter and/or absolutely responsible person (the "Exhibitor") to have disciplinary action for violation of this Show Ring Code of Ethics taken by show management, the state in which the show occurs, and/or the national dairy breed association without recourse.

Show Ethics Committee

Each show should have an Ethics Committee. The make-up of this committee should include official breed representatives, representative(s) of show management (e.g., dairy cattle show superintendent, General Manager), the official show veterinarian, and Extension representative.

The Ethics Committee will be responsible for monitoring violations of the Show Ring Code of Ethics. The Ethics Committee will investigate the report of any violation and determine the accuracy of the allegation. The Ethics Committee will have the authority to inspect animals and related material to determine if violations have occurred

Violations: Reporting and Investigation

Complaints of alleged violations can be reported to the breed superintendent, the show superintendent, show management, and/or the Ethics Committee.

Before An Animal is Shown

If the Ethics Committee suspects that a violation of the Show Ring Code of Ethics will occur if the animal is shown, and that violation is reasonably well established before the animal is shown, the Ethics Committee will submit a report to show management.

Show management will discuss the violation with the Exhibitor:

- 1. If, at the Exhibitor's discretion, the animal in question is not shown, no violation will have occurred.
- 2. If the Exhibitor wishes to challenge that a violation occurred, he/she/they will have opportunity to appeal to the Ethics Committee. If its decision is not changed, the Exhibitor will be denied opportunity to exhibit the animal in question.

During and After An Animal is Shown

All animals are subject to examination during judging. The judge and Ethics Committee are instructed to examine the top five (5) animals in each class closely for violations of the Show Ring Code of Ethics. When a violation may have occurred, a milkout may be called for. This call may be by breed association rule, or by request of an authorized representative of the national breed association, the judge, the Ethics Committee, or show management.

If an animal is exhibited and a violation of the Show Ring Code of Ethics is subsequently suspected, investigated, and determined to have occurred, the violation will be reported to the Ethics Committee and show management for action. The Exhibitor will be notified of the violation and the supporting evidence and invited to defend or explain the allegations.

Violations are subject to the disciplinary provisions of show management, the state in which the show occurs, and the national dairy breed association. Sanctions may include any one, or combination of the following:

- forfeiture or return of awards, prizes, premiums or proceeds;
- written letter of reprimand to the owner, exhibitor, fitter and/or absolutely responsible person (the "Exhibitor");
- disqualification of the exhibition livestock from an exhibition;
- disqualification of the Exhibitor from the show:
- publication of offense.

Disqualification may include any or all shows and classes and may be for any number of years.

Dairy/Tack/Displays released Saturday night 10:00 – 11:00pm & Sunday 9:00am to noon No Dairy/Displays/Tack to be taken down/packed up/removed from building before 10:00pm Saturday (Includes decorations, tools, supplies, animals, etc.)

DAIRY EXHIBITORS MUST BE PRESENT SUNDAY morning by 9:00am to cleanup/fold/stack pens Then, sign out with Department Superintendent.

EXHIBITORS who fail to comply and fail to sign out will FORFEIT PREMIUMS

DEPARTMENT 17 – DAIRY COWS AND HEIFERS SUPERINTENDENTS - EMMA FOSTER and LAURA WHEELER

SPECIFIC RULES:

- 1. **Note:** All entries are subject to Health Regulations for Livestock Exhibited in Maryland. Exhibitors must comply with all General Rules and Regulations, all Dairy Department Rules and Regulations both general and specific, and 4-H and PDCA codes of ethics.
- 2. **Show Attire:** 4-H exhibitors must wear approved uniforms at all times while in show ring, as clearly stated in Rule #23 of the General Rules and Regulations.
- 3. A \$2.00 fee will be assessed for each animal entered. THESE NON-REFUNDABLE FEES <u>MUSTBEMAILED</u> to Valerie Harlan by June 1st.
- 4. All exhibits must be in place on Wednesday by 9:00pm.
 - Animal Exhibitors must have registration and health papers available at all times.
 - ALL REQUIRED EAR TAGS (farm tag, 4-H tag, RFID tag, scrapie tag) MUST BE IN PLACE PRIOR TO ARRIVAL AT
 THE FAIR GROUNDS. Animals without required tags upon arrival to the Fair Grounds will not be permitted on the
 grounds. In the event that any animal loses the tag prior to the Fair, the 4-H Extension Educator must be notified
 immediately.
 - In addition, all Cattle (registered or commercial) must have the US official RFID tag via the producer or vet as required by MDA. NO NON-RFID TAGS WILL BE ACCEPTED.
- 5. Exhibitors are required to wear a harness for their numbers.
- 6. Exhibitors are expected to be ready and at ringside with their animals during the class prior to which they are exhibiting or when they are called for. It will be at the judge's discretion to allow/place entries that arrive late.
- 7. Exhibitors must do their own fitting, including clipping, to be eligible to exhibit in fitting, showing and breed classes. Another 4-H'er may assist with fitting. A UME approved volunteer or parent may provide direction and/or assist with the control of the animal only while being fitted.
- 8. Exhibitors are encouraged to bring their own original displays and signage.

Proposed Premiums: \$16.00 participation per animal

ONLINE ENTRIES—be prepared to type

Animal Name Sire/Dam Registry # Farm Tag# DOB – date of birth Gender

SECTION A - FITTING & SHOWMANSHIP

Classes

JRINRSR171011720117301Fitting and Showmanship

BREED SHOW

SECTION B – AYRSHIRE
SECTION C – BROWN SWISS
SECTION D – GUERNSEY
SECTION E – HOLSTEIN
SECTION F – JERSEY
SECTION G – LINEBACK
SECTION H – MILKING SHORTHORN

1701	Heifer, Spring Calf Born March 1, 2019 through April 30, 2019
1702	Heifer, Winter Calf Born Dec 1, 2018 through Feb 28, 2019
1703	Heifer, Fall Calf Born Sept 1, 2018 through Nov 30, 2018
1704	Heifer, Summer Yearling Born June 1, 2018 through Aug 31, 2018
1705	Heifer, Spring Yearling Born March 1, 2018 through May 31, 2018
1706	Heifer, Winter Yearling Born Dec 1, 2017 through Feb 28, 2018
1707	Heifer, Fall Yearling Born Sept 1, 2017 through Nov 30, 2017
1706	Cow, Junior, 2 yr. Old Born March 1, 2017 through Aug 31, 2017
1709	Cow, Senior, 2 yr. Old Born Sept 1, 2016 through Feb 28, 2017
1710	Cow, 3 Years Old Born Sept 1, 2015 through Aug 31, 2016
1711	Cow, 4 Years and older, Born before Sept 1, 2015
1712	Dry Cow, Any Age, Must have calved at least once

Get a taste of the good life

Grab your friends and host a free* wine tasting today. Ask me how.

Host a free* wine tasting

Gather up all your friends, pop open some great Traveling Vineyard wine, and learn a little too-all without the stuffiness you expect from a typical tasting.

- Five FREE exclusive wines at each tasting
- Just \$14-\$29 a bottle so you can afford to fall in love.
- Like what you taste? We ship direct to you.

*subject to state laws and restrictions



Diana Cardillo

Independent Wine Guide

WinesWithDiana@gmail.com,

(443) 956-5807

www.WinesWithDiana.com

Baltimore County 4-H Dairy Goat Club



Join the club that rises above all the "udders"!

When: 3rd Tuesday of each month.....7PM

Where: 1114 Shawan Rd. Cockeysville, MD 21030

Contact: 4-H Office-410-887-8090

Share your interest for dairy goats with other youth...Have fun learning about dairy goats...Show dairy goats at the fair...Explore the world of 4-H and all that it has to offer!!!!

Learn how to: Raise and Care for Dairy Goats... Show Dairy Goats ... and so much more.....

Steer/Tack/Displays released Saturday night 10:00 – 11:00pm & Sunday 9:00am to noon.

No Goat/Displays/Tack to be taken down/packed up/removed from building before 10 pm Saturday (Includes decorations, tools, supplies, animals, etc.)

EXHIBITORS MUST BE PRESENT SUNDAY morning by 9:00am to cleanup/fold/stack pens Then, sign out with Department Superintendent.

EXHIBITORS who fail to comply and fail to sign out will FORFEIT PREMIUMS

DEPARTMENT 18 - DAIRY STEERS AMY WEINREICH, EMMA FOSTER & LAURA WHEELER SUPERINTENDENTS

ONLINE ENTRIES

be prepared to type
Animal Name
Ear Tag#

DOB – date of birth

SPECIFIC RULES:

 Note: All entries are subject to Health Regulations for Livestock Exhibited in MD. Exhibitors must comply with General Rules and Regulations and Livestock Department and Dairy Department Rules and Regulations.

- 2. **Show Attire:** 4-H exhibitors must wear approved uniforms at all times while in show ring, as clearly stated in Rule #23 of the General Rules and Regulations.
- 3. A \$2.00 fee will be assessed for each animal entered. THESE NON-REFUNDABLE FEES <u>MUST BE MAILED TO</u> Valerie Harlan by June 1st. NOTE: This fee is separate from the tagging fee assessed by the Maryland 4-H Program to purchase the animal ear tag.
- 4. Market and Feeder steers must be the bona fide property of the exhibitor and must have been owned and registered with the County Extension Office.
- 5. Exhibitor must be present for health paper check.
- 6. Steers must be dehorned, castrated and healed before the show.
- 7. All cattle must display required Maryland 4-H Market Livestock Ear Tag or identification tag or tattoo. Tags must be in place on cattle upon arrival.
- 8. All exhibits must be in place on Wednesday by 9:00pm.
 - Animal Exhibitors must have registration and health papers available at all times.
 - ALL REQUIRED EAR TAGS (farm tag, 4-H tag, RFID tag, scrapie tag) MUST BE IN PLACE PRIOR TO ARRIVAL AT THE FAIR GROUNDS. Animals without required tags upon arrival to the Fair Grounds will not be permitted on the grounds. In the event that any animal loses the tag prior to the Fair, the 4-H Extension Educator must be notified immediately.
 - In addition, all Cattle (registered or commercial) must have the US official RFID tag via the producer or vet as required by MDA. **NO NON-RFID TAGS WILL BE ACCEPTED.**
- 9. Exhibitors may enter a total of two Feeder Steers and two Market Steers, Section B.
- 10. Feeder calves must be under 1 year of age. Market Steers must be born January 1, 2018 or after.
- 11. Provisions for Light and Heavy Weight Classes will be made only if the number of entries warrant.
- 12. All 1st & 2nd place Market Animals must be presented for selection of Grand & Reserve Grand Champions.
- 13. Grand Champion Steer must grade and be sold at the Livestock Sale. Exhibitor of the Reserve Grand Champion Steer may elect to sell if the animal grades. The animals must meet quality standards and be graded by the Grading Committee.
- 14. All exhibitors who sell in the Livestock Sale must comply with the Livestock Sale rules. Only steers exhibited in the show may sell if they meet quality standards as determined by the Grading Committee.

Proposed Premium: \$16 participation per animal shown.

SECTION A - FITTING AND SHOWMANSHIP

Classes

18101	Novice – 1 st year showing, any age
18201	Jr. Fitting and Showing
18301	Int. fitting and Showing
18402	Sr. Fitting and Showing

SECTION B - MARKET DAIRY STEERS

Note: Weight classes to be determined after weigh-in Class

1801	Feeder Dairy Steer – Born between 1/1/2019
1801	& 4/30/2019 (Tagged May 2019)
1802	Feeder Dairy Steer – Born between 8/1/2018
	& 12/31/2018
1803	Market Dairy Steer – 1,000 lbs. to 1,500 lbs. Born on or after 1/1/2018
	Born on or after 1/1/2018

Goat/Tack/Displays released Saturday night 10:00 – 11:00pm & Sunday 9:00am to noon. No Goat/Displays/Tack to be taken down/packed up/removed from building before 10:00pm Saturday (Includes decorations, tools, supplies, animals, etc.)

GOAT EXHIBITORS MUST BE PRESENT SUNDAY morning by 9:00am to cleanup/fold/stack pens Then, sign out with Department Superintendent.

EXHIBITORS who fail to comply and fail to sign out will FORFEIT PREMIUMS

DEPARTMENT 19-DAIRY GOATS SUPERINDENTENTS -MIKE SPENCER, DOUG RYNDAK & JENNIFER RYNDAK

SPECIFIC RULES:

- Note: All entries are subject to Health Regulations for Livestock Exhibited in MD. Exhibitors must comply with all General Rules and Regulations and all Dairy Department Rules and Regulations.
- 2. **Show Attire:** 4-H exhibitors must wear approved uniforms at all times while in show ring, as clearly stated in Rule #23 of the General Rules and Regulations.
- 3. A \$2.00 fee will be assessed for each animal entered. NON-REFUNDABLE FEES MUST BE MAILED TO Valerie Harlan by June 1st.
- 4. All Dairy goats must be registered with the American Dairy Goat Association by July 1.
- 5. **Leased dairy goats** must comply with Dairy General Rules. The Sponsor must sign the section on Lessee Compliance in the Lease Agreement and a copy of the signed Lease Agreement must be attached to entry.
- 6. All goats must be officially scrapie identified and have a <u>READABLE TATTOO</u>. Any goat not scrapie identified or with a tattoo that is <u>not clearly readable will not be accepted for entry in the Fair. Only LaMancha goats will be identified by tattoos in the tail web.</u>
- 7. All goats must be hornless or dehorned.
- 8. All exhibits must be in place on Wednesday by 9:00pm.
 - Animal Exhibitors must have registration and health papers available at all times.
 - All goats are required to have appropriate scrapie identification

- 9. Breed classes are divided according to age of animal. Fitting and showing classes are divided by age of exhibitor.
- 10.Exhibitors are permitted to make two entries per class in Section B, regardless of breed. Entries in classes 1909 to 1915 must have been shown individually in a class 1901 to 1908
- 11. Exhibitors are permitted to substitute one animal for another in the same class.
- 12. Companion animals are not permitted on the fairgrounds, only animals entered in a show.
- 13. All animals must remain on the grounds until the prescribed release time. If animals are removed early, exhibitor will forfeit all premiums and ribbons.
- 14. Animals are to be kept in their pens or designated areas at all times except for show time. Animals should never be walked in other areas of the barns or Fairgrounds. This is for the safety of the General Public and the animal.
- 15. Agility Class is open only to animals listed on the presented health form. Goats will be required to pass through a series of obstacles led by exhibitor. The class will be judged on the number of obstacles completed coupled with elapsed time.

Proposed Premiums: \$14 participation per animal shown.

ONLINE ENTRIES—be prepared to type

Animal Name; Breed; Sire/Dam Breed Registry #
Tattoo/Ear Tag# Scrapie# DOB – date of birth

PATRON ADS

Good Luck Wyatt Luv, Up&Grandy

Jen & Scott Neil

We love you W! Love Mom & Dad

Good luck W! We love you!

We are rooting for you Wyatt!

Nice job, Agent-al-con-tr-air!

You can do this Carly!



SECTION A - FITTING & SHOWING

1st Year	JR	INT	SR	
19100	19101	19201	19301	Fitting & Showing

SECTION B - DAIRY BREEDING GOATS

Classes

1901	Junior Kid – Born between 4/1/19 and 6/1/19
1902	Senior Kid – Born between 1/1/19 and 3/31/19
1903	Dry Yearling – Born between 1/1/18 and 12/31/18
1904	Milking Yearling, Born between 1/1/18 and 12/31/18
1905	Doe in Milk, 2 years old
1906	Doe in Milk, 3 years old
1907	Doe in Milk, 4 and 5 years old
1908	Aged Doe in Milk, 6 years and older

SECTION D- AGILITY CLASS/BATTLE OF THE BEAST

Fun Only – (Ribbons Awarded) Any dairy goat (kid, doe or wether) any age. See Rule #14.

SECTION E - SPECTATOR CLASS

Fun Only class for spectators - any adults or youth not already showing during the day. No pre-registration. If you would like to show in this class, contact a Dept. Superintendent the day of the show. All entries given a ribbon and top animals will be placed by the show judge.

SECTION C - GROUP & COMMERCIAL CLASSES (Subject to change on day of the show) Classes

1909	Dam & Daughter All Breeds (shown individually)
1910	Get of Sire - 3 does (shown individually) fathered by same sire. (Sire need not be owned by Exhibitor)
1911	Produce of Dam – 3 does (shown individually) mothered by same Dam. (Dam need not be owned by Exhibitor)
1912	Best Uddered Doe - May require milking out of doe, at the Judge's discretion. (shown individually)
1913	Dairy Herd – 3 does (shown individually)
1914	Doe Bred & Owned (show individually) (Dam owned by exhibitor at time of birthing & doe currently owned by exhibitor)
1915	Leased Goat - judged on general appearance of animal and Exhibitor knowledge of project (shown individually)
1916	Commercial Dairy Goat



The Blue Ridge Arabian Horse Association

Proudly Supports Baltimore County 4H!

Visit our website at **www.4BRAHA.com** for information on our **OPEN** shows held 8/6 and 8/24

Become a BRAHA member to compete for Year End Awards & attend the annual High Point Banquet in November!

LIVESTOCK

DEPT 20 Alpaca DEPT 23 Poultry DEPT 27 Swine

DEPT 21 Beef DEPT 24 Rabbits & Cavies

DEPT 22 Meat Goat DEPT 25 & 26 Sheep

RULES AND REGULATIONS:

- 1. See General Rules and Regulations
- 2. All entries are subject to Animal Health Requirements for Admission to MD Fairs and Shows.
- 3. All Beef, Goat, Sheep and Swine breeding animals must be registered with the appropriate Breed Association in the name of the 4-H Club Member exhibiting the animal by July 1. This includes all bred and owned animals as well as purchased. Registration papers are required and will be checked.
- 4. **Leased breeding animals** must have a Lease Agreement signed and on file in the County Extension Office by June 1 of the project year which will be in effect for a twelve (12) month period. The Lease Agreement will be reviewed by the Sponsor and Lessee prior to entering the animal at any Show to ensure that responsibilities are being carried out by the Lessee. The sponsor will sign for Lessee Compliance in the Lease Agreement and a copy of the Lease Agreement will be attached to the entry form.
- 5. **Show Attire:** 4-H exhibitors must wear approved uniforms at all times while in show ring, as clearly stated in Rule #23 of the General Rules and Regulations.
- 6. Exhibitors are limited to one (1) entry per class except Beef, Hogs, Market Goats, Rabbits, Sheep, and Poultry. See Department Rules for exceptions. Each animal must be shown by the owner. Exhibitors with more than one entry in a class may have another 4-H exhibitor of the same age or younger show an animal. No leased animals allowed in market classes.
- 7. All exhibits must be in place on Wednesday by 9:00pm, except Poultry & Rabbits which are received on Wednesday from 3:00 6:00pm, and Cavies which are received on Friday from 4:00 6:00pm.
- 8. Ownership Registration Deadlines:
- a. Beef Steers January 1, 2019
- b. Market Lambs, Swine, Goats May 1, 2019
- c. Meat Pen Rabbits May 1, 2019
- 9. All exhibits must be in place on Wednesday by 9:00pm.
 - Animal Exhibitors must have registration and health papers available at all times.
 - ALL REQUIRED EAR TAGS (farm tag, 4-H tag, RFID tag, scrapie tag) MUST BE IN PLACE PRIOR TO
 ARRIVAL AT THE FAIR GROUNDS. Animals without required tags upon arrival to the Fair Grounds
 will not be permitted on the grounds. In the event that any animal loses the tag prior to the Fair, the 4-H Extension
 Educator must be notified immediately.
 - In addition, all Cattle and Swine (registered or commercial) must have the US official RFID tag via the producer or vet as required by MDA. NO NON-RFID TAGS WILL BE ACCEPTED ON CATTLE AND SWINE.
 - All sheep and goats are required to have appropriate scrapie identification.
 - Poultry must arrive with test results of negative testing for Pullorum-Typhoid and Avian Influenza.
 - Rabbits must arrive with an individual identification of each animal; a tag, tattoo or microchip if the exhibitor provides the reader.
- 10. All 4-H'ers exhibiting livestock must abide by the Maryland 4-H Code of Animal Science Ethics.
- 11. 4-H Members must do their own Fitting to exhibit in the Fitting and Showing Classes and the Breed Classes.
- 12. Animals being shown in a Fitting and Showing class must be entered and shown in one of the classes for individual animals.
- 13. All 1st & 2nd place Market Animals must be presented for selection of Grand & Reserve Grand Champions.
- 14. No animals will be permitted on the fairgrounds except those entered in the BALTIMORE COUNTY 4-H FAIR. NO COMPANION ANIMALS ALLOWED. Only animals (beef, goat, poultry, rabbit, sheep, swine) entered and being shown are permitted on the fairgrounds.
- 15. Exhibitors are responsible for the care and feeding of their animals while on the Fairgrounds.
- 16. Animals should be kept in their pens or designated areas at all times except for show time or walking to the wash racks. Animals should never be walked in other areas of the barns or Fairgrounds. This is for the safety of both the General Public and the Animal.
- 17. Livestock exhibits may be used for judging classes during the Livestock Judging Contest.
- 18. NO SALE OR ADVERTISEMENT OF ANIMALS PERMITTED EXCEPT THROUGH THE LIVESTOCK SALE.

BALTIMORE COUNTY 4-H LIVESTOCK AUCTION

Saturday, July 13, 2019 Buyers' Reception 6:00pm Livestock Sale 6:45pm

The following rules will apply:

- 1. To be eligible to participate in the 2019 County 4-H Livestock Sale, 2018 Sale participants must have completed and submitted to the County 4-H Office, a 4-H Project Record on their market livestock project(s) sold at the 2018 Sale. Failure to submit these project records will result in ineligibility for the 2019 Sale.
- 2. Exhibitors are expected to present their animal for sale during the Auction. Exhibitors can contact the Sale Committee for questions.
- 3. All Exhibitors must wear appropriate species show clothes.
- 4. A Selection Committee will review Grand Champion and Reserve Grand Champion animals and all animals nominated by exhibitors for sale and determine which will be sold in the sale. The Committee's decision will be final. The Selection Committee will consist of the Judge, a representative of Extension, and one member of the Sale Committee. The Department Superintendent will facilitate the Selection Committee's decision process.
- 5. Fees (commission) will be deducted from sale checks according to the following rates: Rabbits \$2.00 Turkeys \$2.00 Goats \$3.00 Sheep \$4.00 Hogs \$6.00 Cattle \$12.00.
- 6. Each seller of beef and dairy steers will have the \$1.00 mandatory check-off deducted from each animal sold. This money, by law, is sent to the National Beef Council and is used to promote sales of beef on the retail level.
- 7. Each seller of a hog will have .0040% of the selling price deducted from each animal sold for the pork check-off. This money, by law, is sent to the National Pork Council and is used to promote sales of pork on the retail level. Example: 250 lb. @\$1.00 lb. = \$250.00 x .0040 = \$1.00.
- 8. Each seller of a Lamb will have \$.007 per pound plus a \$.42 per head processor fee deducted for the lamb check-off. This money, by law, is sent to the Lamb Check-off Board. Example: 110 lb. @ .007 \$.55 + \$.42 Total \$.85.
- 9. The Grand Champion and Reserve Grand Champion of each species must grade and be sold through the sale with the exception of steers, whereby the exhibitor may elect not to sell the Reserve Grand Champion. In lieu of the commission fee, 4% of the sale price of the Grand Champion and Reserve Grand Champion will be deducted from the sale check.
- 10. Each exhibitor may sell a maximum of ONE animal of each species. Beef and Dairy steers, Goats, Swine and Sheep must make grade by the selection committee. The Sale will sell a maximum of: 20 Beef Steers; 20 Dairy Steers; 25 Lambs; 75 Hogs; 20 Goats; and 1 pen of Rabbits. Note: If fewer animals are nominated for the Sale than the limit indicated above for any species, exhibitors can nominate an additional animal in that species for a lottery drawing process to fill the vacant slots for that species.
 - The exhibitors of Grand Champion and Reserve Grand Champion animals and exhibitors who want to nominate a Beef Steer, Dairy Steer, Goat, Lamb or Hog for the Sale, which meet the weight requirements during weigh-in, will be required to bring the animal(s) to the show ring following the respective Show. Selection Committee will grade the animals. At that time, a final determination will be made of those eligible for the sale.
- 11. Beef, Dairy Steers, Goats, Sheep, and Swine eligible for sale must display the proper farm and Maryland 4- H Market Livestock Ear Tags. LaMancha Goats will be tattooed into the tail web and 4-H'ers given the tag. To be eligible for the sale, all livestock must meet the fitting requirements of their respective show.
- 12. Rabbit Meat Pens shall consist of three rabbits, all the same breed and variety, age limit not over ten weeks, weight not over 5 lbs. per rabbit. The 4-H'er must provide a box with food and water containers for the buyer.

- 13. Stamped "Thank You" notes from the seller to the buyer must be approved and in the committee's possession before the check for the livestock will be mailed out. An orientation to discuss requirements will be held prior to the Sale.
- 14. Show weight and sale weight will be the same and will be determined prior to the show.
- 15. The sale will be held in the Swine Ring. The Committee will not handle private treaty sales.
- 16. Exhibitors have a responsibility and are encouraged to recruit several buyers for the sale. Sale Committee is not responsible for obtaining buyers for animals entered into the sale.
- 17. Minimum and maximum Sale weights for each species shall be: (5 lb. tolerance)

Beef Steers 1.000 - 1.350 lbs 1,000 - 1,500 lbs. **Dairy Steers** Lambs 85 -145 lbs. Hogs 200 -275 lbs. Goats 50 -115 lbs. Rabbits 3 @

2-5 lbs. (no tolerance)

Turkeys – Hens 18 lbs minimum (no tolerance) 22 lbs minimum (no tolerance) Turkeys – Toms

- 18. Rabbits will be sold by the pen and goats and turkeys by the head, not by the pound.
- 19. Weigh master must turn in weight tickets at least 1 hour before the sale to the sale chairperson.
- 20. Animals which do not meet the sale's weight requirements will not be sold.
- 21. The Baltimore County 4-H Livestock Sale Committee will not be liable for any sale animal after the sale.
- 22. The 4-H leasing program is for breeding animals only!
- 23. In the event that a carcass of a livestock sale animal is condemned by the USDA inspectors, within five working days of the sale, the buyer will be given a choice of a full refund of the sale price or replacement of an equal quality and weight animal of the respective species, BY THE EXHIBITOR.
- 24. All livestock sold during the auction and not removed from the grounds on Saturday night, must be cared for by the Exhibitor following the Sale until Sunday noon or until the animal is released from the Fairgrounds. Check with the person who releases animals for the Sale for any other arrangements.
- 25. Approaching the buyer of your animal before or after the sale to switch an animal he/she has purchased is not allowed. This is a terminal sale – no animal that goes through the sale can be shown at any other 4- H/FFA show.

PATRON ADS

Good Luck to everyone at the Fair-Have fun! Hunt Valley Co.

Untry Day and Pre-School

Enjoy your time at the Fair

David Thomas

Good Luck Hannah Sheats!

Have a great Fair Parkton 4H Baldwin 4-H Club

Thanks for my tackroom Granddad

James Thomas



White House Nursery was formed in 1974 on property in Northern Baltimore County that has been in the family for generations. Today, three generations work together to produce beautiful plants for which we have gained notoriety.

17422 Falls Road Upperco, MD 21155 (410)-374-4244

WhiteHouseNursery.com # info@whitehousenursery.com



Good Luck to our Playtime Herd!

Carolyn Gabby Jake Kelsey Lilly Scarlette Sophia

Never stop showing & always make eye contact!











Beef/Tack/Displays released Saturday night 10:00 - 11:00pm & Sunday 9:00am to noon No Beef/Displays/Tack to be taken down/packed up/removed from building before 10:00pm Saturday (Includes decorations, tools, supplies, animals, etc.)

BEEF EXHIBITORS MUST BE PRESENT SUNDAY morning by 9:00am to clean up/fold/stack pens.

Then, sign out with Department Superintendent. EXHIBITORS who fail to comply with the above or fail to sign out will

FORFEIT PREMIUMS

DEPARTMENT 21 - BEEF SUPERINTENDENTS - AMY WEINREICH and EMMA FOSTER

SPECIFIC RULES:

- 1. **Note: All entries are subject to Health Regulations for Livestock Exhibited in Maryland.** Exhibitors must comply with all General Rules and Regulations and all Livestock Department Rules and Regulations.
- 2. **Show Attire:** 4-H exhibitors must wear approved uniforms at all times while in show ring, as clearly stated in Rule #23 of the General Rules and Regulations.
- 3. A \$2.00 fee will be assessed for each animal entered. THESE NON-REFUNDABLE FEES MUST BE MAILED TO Valerie Harlan by June 1 st. This fee is separate from the tagging fee assessed by the MD 4-H Program to purchase the animal ear tag.
- 4. Market steers must be the bona fide property of the exhibitor and must have been owned and registered with the County Extension Office by January 1 of current year.
- 5. Breeding heifers must be the bona fide property of the exhibitor and must have been owned **and registered** with the appropriate Breed Association in the name of the exhibitor by July 1 of the current year. Leased beef heifers must comply with Livestock Department General Rule #4. The Sponsor must sign the section on Lessee Compliance in the Lease Agreement and a copy of the signed Lease must be mailed to Valerie Harlan.
- 6. All exhibits must be in place on Wednesday by 9:00pm.
 - Animal Exhibitors must have registration and health papers available at all times.
 - ALL REQUIRED EAR TAGS (farm tag, 4-H tag, RFID tag, scrapie tag) MUST BE IN PLACE PRIOR TO
 ARRIVAL AT THE FAIR GROUNDS. Animals without required tags upon arrival to the Fair Grounds will not be
 permitted on the grounds. In the event that any animal loses the tag prior to the Fair, the 4-H Extension Educator
 must be notified immediately.
 - In addition, all Cattle (registered or commercial) must have the US official RFID tag via the producer or vet as required by MDA. NO NON-RFID TAGS WILL BE ACCEPTED.
- 7. Exhibitors may enter a total two animals per class in Sections B to I.
- 8. Weight class by breed determined after weights received.
- 9. Entries in Breed classes with less than 3 entries will be shown is Class #2106 Crossbred Market Steer, or Section G, Other Breed Heifers, as appropriate.
- 10. All 1st & 2nd place Market Animals must be presented for selection of Grand & Reserve Grand Champions.
- 11. Grand Champion Steer must grade and be sold at the Livestock Sale. Exhibitor of the Reserve Grand Champion Steer may elect to sell if the animal grades. The animals must meet quality standards and be graded by the Grading Committee.
- 12. All Beef exhibitors who sell in the Livestock Sale must comply with the Livestock Sale rules. Only steers exhibited in the show may sell if they meet quality standards as determined by the Grading Committee.
- 13. The number of animals that the exhibitor may sell will be determined by the Grading Committee.
- 14. An exhibitor who wins Champion Fitting and Showing twice may thereafter only show in the Champion Fitting and Showing class.
- 15. A neck lead is required on all beef animals. Animals must be kept in their pens or designated areas at all times except for show time or walking to the wash racks. Animals should never be walked in other areas of the barns or Fairgrounds. This is for the safety of both the General Public and the animal.

Proposed Premium - \$16 participation per animal shown.

SECTION A - SHOWMANSHIP (No

Classes	Fit Show
21101	Novice – 1 st year showing, any age
21201	Jr. Showmanship
21301	Int. Showmanship
21401	Sr. Showmanship

ONLINE ENTRIES—be prepared to type
Animal Name
Breed Code from Dept List
Sire/Dam (Breeding & Registered
Mkt) Breed Registry #
Tattoo/Ear Tag#
4-H Ear Tag # for Market Steers
DOB — date of birth

SECTION B - MARKET STEERS

(Registration papers from the Breed Association must be available for review.) Note: Weight classes will be determined after weigh-in for each breed of Market Steers Classes

weigh in for each breed of Warket Bleefs Classes	
2101	Registered Angus Market Steer
2102	Registered Hereford Market Steer
2103	Registered Shorthorn Market Steer
2104	Registered Simmental Market Steer
2105	Registered Other Breed Market Steer
2106	Crossbred Market Steer

REGISTERED BEEF HEIFERS

SECTION C – ANGUS BEEF HEIFERS SECTION D – HEREFORD BEEF HEIFERS SECTION E – SHORTHORN BEEF HEIFERS SECTION F – SIMMENTAL BEEF HEIFERS SECTION G – OTHER BREEDS BEEF HEIFERS

Classe	Classes	
2107	Junior calf born 1/1/2019 or after	
2108	Late senior calf born between 11/1/2018 & 12/31/2018	
2109	Early senior calf born between 9/1/2018 & 10/31/2018	
2110	Late summer yearling born between 7/1/2018 & 8/31/2018	
2111	Early summer yearling born between 5/1/2018 & 6/30/2018	
2112	April junior yearling born between 4/1/2018 & 4/30/2018	
2113	March junior yearling born between 3/1/2018 & 3/31/2018	
2114	Junior yearling born between 1/1/2018 & 2/28/2018	
2115	Senior yearling born between 9/1/17 & 12/31/17	
2116	Cow with natural calf at side, calf born after 1/1/2019	

Class SECTION H – COMMERCIAL BEEF HEIFERS

[211] Classes will be divided by weight	eight	17 Classes will be divided by	ſ
---	-------	-------------------------------	---

SECTION I – BULL CALVES

C^{1}	مما
	lass

1 2110	Dull Colf, Colved often Ionisons, 1, 2010
2118	Bull Calf. Calved after January 1, 2019

Class SECTION J - 4-H
CLUB GROUP

2119 4-H Club Group, to consist of 3 animals owned and exhibited by 3 different club members belonging to the same club. May be breeding or market animals and they do not have to be of the same breed.



Goats/Tack/Displays released Saturday night 10:00 – 11:00pm & Sunday 9:00am to noon No Goats/Displays/Tack to be taken down/packed up/removed from building before 10:00pm Saturday (Includes decorations, tools, supplies, animals, etc.)

GOAT EXHIBITORS MUST BE PRESENT SUNDAY morning by 9:00am to cleanup/fold/stack pens Then, sign out with Department Superintendent.

EXHIBITORS who fail to comply and fail to sign out will FORFEIT PREMIUMS

DEPARTMENT 22 – MEAT GOATS SUPERINTENDENTS - DALE WHEELER, LAURA WHEELER and LISA WHEELER

SPECIFIC RULES:

- 1. **Note:** All entries are subject to Health Regulations for Livestock Exhibited in Maryland. Exhibitors must comply with all General Rules and Regulations and all Livestock Department Rules and Regulations.
- 2. **Show Attire:** 4-H exhibitors must wear approved uniforms at all times while in show ring, as clearly stated in Rule #23 of the General Rules& Regs.
- 1. A \$2.00 fee will be assessed for each animal entered. Non-Refundable Fees Must Be Mailed TO Valerie Harlan by June 1st. This fee is separate from the tagging fee assessed by the MD 4-H Program to purchase the animal ear tag.
- 3. Market goats must be owned & registered with the County Extension Office by May 1 of the current year.
- 4. Market goats and commercial does and bucks must be tagged with a MD 4-H Livestock tag prior to arrival at Fair.
- 5. All goats **must be officially scrapie identified, tag or** a **READABLE TATTOO**. Any goat not scrapie identified or with a tattoo that is not clearly readable will not be accepted for entry in the Fair.
- 6. Meat goats will be allowed to have horns. Horns should be tipped blunt. Blunting (also called tipping) simply means removing the pointy tip of the horn.
- 7. Breeding classes will be divided according to the age of the animal.
- 8. All exhibits must be in place on Wednesday by 9:00pm.
 - Animal Exhibitors must have registration and health papers available at all times.
 - ALL REQUIRED EAR TAGS (farm tag, 4-H tag, RFID tag, scrapie tag) MUST BE IN PLACE PRIOR TO ARRIVAL AT THE FAIR GROUNDS. Animals without required tags upon arrival to the Fair Grounds will not be permitted on the grounds. In the event that any animal loses the tag prior to the Fair, the 4-H Extension Educator must be notified immediately.
 - All goats are required to have appropriate scrapie identification.
- Exhibitors are allowed to enter four market goats, Section B, and two Breeding animals in each class, Sections C and D.
- 10. Goats in Pair Class 2206 must be shown in Class 2205
- 11. A goat cannot be entered in both a breeding and market class.

- 12. Exhibitors are permitted to substitute one animal for another in the same class.
- 13. Market goats must weigh a minimum of 50 lbs and will be shown by weight.
- 14. Only wether & doe kids can be shown in market classes.
- 15. Market goats must be less than one year in age & have their milk teeth & may not show any breaking or eruption of either of the two permanent front teeth.
- 16. Market Goats must be shown uniformly body clipped, no more than 3/8" long above the knees & hocks.
- 17. All wether kids must be completely healed. At the superintendents' discretion, wether kids showing signs of testicle presence will be examined further to determine eligibility.
- 18. All 1st & 2nd place Market Animals must be presented for selection of Grand & Reserve Grand Champions.
- 19. All animals must remain on the grounds until the prescribed release time. If animals are removed early, exhibitor will forfeit all premiums and ribbons.
- 20. Animals are to be kept in their pens or designated areas at all times except for show time. Animals should never be walked in other areas of the barns or Fairgrounds. This is for the safety of the General Public and the animal.
- 21. Grand Champion and Reserve Grand Champion market goats must grade & be sold at the Livestock Sale. Animals must meet quality standards & will be graded by the Grading Committee.
- 22. All Market goat exhibitors who sell in Livestock Sale must comply with the Livestock Sale rules. Only Market Goats exhibited in the market goat show may sell if they meet quality standards as determined by Grading Committee.
- 23. Market Goats eligible for the sale require a 4-H ear tag. LaMancha goats will have the 4-H ear tag number tattooed into the tail web. The 4-H'er must have the tag in their possession.

Proposed Premium - \$14.00 participation per animal shown.

ONLINE ENTRIES—be prepared to type

Animal Name Sire/Dam Scrapie Ear Tag

Registry #

4-H Ear Tag # DOB – date of birth Gender

SECTION A - SHOWMANSHIP

Classes 2201 Novice – 1st year showing, any age 2202 Jr. Fitting and Showing 2203 Int. fitting and Showing 2204 Sr. Fitting and Showing

SECTION C – BREEDING GOATS – COMMERCIAL Classes

2207	Jr. Doe Kid - Born on or after Mar. 1, 2019
2208	Inter. Doe Kid – Born Between Jan. 1, 2019 & Feb. 28, 2019
2209	Winter Doe Kid – Born between Nov. 1, 2018 & Dec. 31, 2018
2210	Fall Doe Kid – Born between Sept. 1, 2018 & Oct. 31, 2018
2211	Senior Yearling Doe (not kidded) – Born between Sept. 1, 2017 & Dec. 31, 2017
2212	Junior Yearling Doe (not kidded) - Born between Jan. 1, 2018 & Aug 31, 2018
2213	Yearling Doe (kidded) – Born between Sept. 1, 2017 & Aug. 31, 2018
2214	Doe 2 years old –Born Between Sept. 1, 2016 & Aug. 31, 2017
2215	Doe 3 years old-Born between Sept. 1, 2015 & Aug. 31, 2016
2216	Doe 4 years old & older – Born on or before Aug 31, 2015
2217	Dam and Daughter (Does only) (each shown individually in a class 2207 to 2216)
2218	Twins to each other – Born on or after Sept. 1, 2018 (each shown individually in a class 2207 to 2216)
2219	Buck Kid - Born on or after Sept. 1, 2018
2220	Yearling Buck — Born between Sept. 1, 2017 & Aug. 31, 2018

Classes

2205	Market Goats (maximum 4 entries)
2206	Pair of Market Goats (maximum 1 entry) (each shown individually in class 2205)

SECTION D - BREEDING GOATS - REGISTERED

lasses

Classes	
2207	Jr. Doe Kid - Born on or after Mar. 1, 2019
2208	Inter. Doe Kid – Born Between Jan. 1, 2019 & Feb. 28, 2019
2209	Winter Doe Kid – Born between Nov. 1, 2018 & Dec. 31, 2018
2210	Fall Doe Kid – Born between Sept. 1, 2018 & Oct. 31, 2018
2211	Senior Yearling Doe (not kidded) – Born between Sept. 1, 2017 & Dec. 31, 2017
2212	Junior Yearling Doe (not kidded) - Born between Jan. 1, 2018 & Aug. 31, 2018
2213	Yearling Doe (kidded) – Born between Sept. 1, 2017 & Aug. 31, 2018
2214	Doe 2 years old –Born Between Sept. 1, 2016 & Aug. 31, 2017
2215	Doe 3 years old-Born between Sept. 1, 2015 & Aug. 31, 2016
2216	Doe 4 years old & older – Born on or before Aug. 31, 2015
2217	Dam and Daughter (Does only) (each shown individually in a class 2207 to 2216)
2218	Twins to each other – Born on or after Sept 1, 2018 (each shown individually in a class 2207 to 2216)
2219	Buck Kid - Born on or after Sept. 1, 2018
2220	Yearling Buck — Born between Sept. 1, 2017 & Aug. 31, 2018

PATRON ADS

Smile, you've worked hard

Uncle Buck Rules!

Can't beat our meat

Kelsey, smile & make eye contact

Ice cream contest!

Tracey sends to may emails...

PATRON ADS

Shampoo, rinse, repeat

Everyone visit Agroland

Late nights make rough mornings

Livestock auction Saturday

Make the best better

Anyone seen Brenda?

Nice job Jen Ryndak



Congratulations Kiddos!

Best of Luck!

Your Mount Saint Mary's

Rugby Family!!

Go Mount!!!

Hugs to our 4Hers!
We are so proud of
you for all of your
4H accomplishments.
Best of luck this
show season!
Love,
Mum-Mum, Patches,
George & Big Eyes!



DEPARTMENT 23 - POULTRY Superintendents - Robb & Leah Soucy

SPECIFIC RULES:

- Exhibitors must comply with all General and all Livestock Rules and Regulations.
- 2. Poultry flock must be registered with the National Animal Identification System. The Premises ID# is required at time of entry.
- 3. Exhibitors may enter up to 3 birds per class, except Section G which is limited to 2 birds per class.
- 4. Exhibitors may enter up to 10 birds for the show
- 5. All poultry exhibitors must complete Self Certification of Poultry Health Form prior to loading birds and shall present it upon request to designated fair agent.
- 6. Poultry, regardless of age, must be tested as required by the MD Dept of Agriculture. See Health Regulations for Livestock Exhibited in MD. All Poultry must arrive with test results of negative testing for Pullorum-Typhoid and Avian Influenza.
- 7. Birds in Purebred and Crossbred Classes will be judged according to breed characteristics, e.g. Feathers, coloring, combs, etc.
- 8. Turkey exhibitors who sell in Livestock Sale must comply with the Livestock Sale rules. Only Turkeys exhibited in the Poultry show may sell if they meet quality standards determined by Grading Committee.
- 9. Poultry are to be kept in their pens at all times except during judging, for the safety of the General Public and the poultry. NO SALE OR ADVERTISEMENT OF POULTRY PERMITTED.
- 10. Exhibitors are responsible for feeding and watering birds twice a day and providing their own feed/container.
- 11. Suggest poultry not be returned to flock for 6 weeks.

Proposed Premium: Sec A–G \$5 per class entered Section H–1st $\$3, 2^{nd}$ $\$2.50, 3^{rd}$ $\$2, 4^{th}$ $\$1.50, 5^{th}$ \$1

DEFINITIONS: Minimum showing age is 5 months.

Pullet Female bird hatched after Dec 31, 2018Hen Female bird hatched before Jan 1, 2019

Cockerel Male bird hatched after Dec. 31, 2018 Cock Male bird hatched before Jan. 1, 2019



SECTION A - WHITE EGG PRODUCTION

Classes	
2301	Pullet, light breed
2302	Laying hen, light breed
2303	Cockerel, light breed
2304	Cock, light breed

SECTION B - BROWN EGG PRODUCTION

2305	Pullet, heavy breed
2306	Laying Hen, heavy breed
2307	Cockerel, heavy breed
2308	Cock, heavy breed

SECTION C – PUREBRED STANDARDS - Large Birds Include Class # and Breed Code with Poultry Entry

Classes	
2309	Pullet, American
2310	Hen, American
2311	Cockerel, American
2312	Cock, American
2313	Pullet, Asiatic
2314	Hen, Asiatic
2315	Cockerel, Asiatic
2316	Cock, Asiatic
2317	Pullet, English
2318	Hen, English
2319	Cockerel, English
2320	Cock, English
2321	Pullet, Mediterranean
2322	Hen, Mediterranean
2323	Cockerel, Mediterranean
2324	Cock, Mediterranean
2325	Pullet, Continental
2326	Hen, Continental
2327	Cockerel, Continental
2328	Cock, Continental
2329	Pullet, All Other Standard Breeds
2330	Hen, All Other Standard Breeds
2331	Cockerel, All Other Standard Breeds
2332	Cock, All Other Standard Breeds

Online Entries Descriptive Field – type breed code from below

SECTION D – PUREBRED BANTAMS – Small Birds

Include Class # and Breed Code with
Poultry Entry

Classes

Classes

2333	Pullet, Game
2334	Hen, Game
2335	Cockerel, Game
2336	Cock, Game
2337	Pullet, Single Comb Clean Legged
2338	Hen, Single Comb Clean Legged
2339	Cockerel, Single Comb Clean Legged
2340	Cock, Single Comb Clean Legged
2341	Pullet, Rose Comb Clean Legged
2342	Hen, Rose Comb Clean Legged
2343	Cockerel, Rose Comb Clean Legged
2344	Cock, Rose Comb Clean Legged
2345	Pullet, All Other Combs Clean Legged
2346	Hen, All Other Combs Clean Legged
2347	Cockerel, All Other Combs Clean Legged
2348	Cock, All Other Combs Clean Legged
2349	Pullet, Feather Legged
2350	Hen, Feather Legged
2351	Cockerel, Feather Legged
2352	Cock, Feather Legged

SECTION E – BARNYARD CROSS STANDARD– Large Birds

Classes

Classes	
2357	Pullet, barnyard cross, standard
2358	Laying hen, barnyard cross, standard
2359	Cockerel, barnyard cross, standard
2360	Cock, barnyard cross, standard

SECTION F - BARNYARD CROSS BANTAM - Small Birds

Classes

2953	Pullet, barnyard cross, bantam
2954	Laying hen, barnyard cross, bantam
2955	Cockerel, barnyard cross, bantam
2956	Cock, barnyard cross, bantam

SECTION G - OTHER FOWL

Classes - Limit 2 entries per class in this section

2361	Pigeons, single or pair
2362	Meat Birds, pen of 2
2363	Ducks
2364	Geese
2365	Turkey
2366	Peafowl

JR INT SR

2366	2466	2566	Educational Display - Educational or informational poster, size not to exceed 36".
2367	2467	2567	Educational Essay on Avian Flu – typed, not to exceed one page
2368	2468	2568	Craft using egg shell(s)
2369	2469	2569	Craft – poultry, waterfowl or eggs the theme
2370	2470	2570	Photograph or Collage – Poultry or Waterfowl as the focal point

Proposed Premiums:

1st - \$3, 2nd - \$2.50, 3rd - \$2, 4th - \$1.50, 5th - \$1

SECTION I – POULTRY SHOWMANSHIP

Classes

Jr	Int	Sr	
2371	2471	2571	Showmanship

Breed Codes

American Breeds	Breed
(Classes 2309-2312)	Code
Plymouth Rock – Barred	100
Plymouth Rock – White	101
Plymouth Rock – Buff	102
Plymouth Rock – Silver Penciled	103
Plymouth Rock – Partridge	104
Plymouth Rock – Columbian	105
Plymouth Rock – Blue	106
Dominiques	107
Wyandottes – Silver Laced	108
Wyandottes – Golden Laced	109
Wyandottes – White	110
Wyandottes – Black	111
Wyandottes- Buff	112
Wyandottes – Partridge	113
Wyandottes – Silver Penciled	114
Wyandottes - Columbian	115
Wyandottes - Blue	116
Javas – Black	117
Javas – Mottled	118
Rhode Island Red – Single Comb	119
Rhode Island Red – Rose Comb	120
Rhode Island White – Rose Comb	121
Buckeyes	122
Chanteclers – White	123
Chanteclers - Partridge	124
Jersey Giant – Black	125
Jersey Giant - White	126
Lamonas - White	127
New Hampshires	128
Barred Hollands - Barred	129
Barred Hollands - White	130
Delawares	131

Asiatic Breeds	Breed
(Classes 2313-2316) Brahmas – Light	200
	200
Brahmas – Dark Brahmas – Buff	201
Cochins – Buff	203
Cochins – Partridge	203
Cochins – Partridge Cochins – White	205
Cochins – Black	206
Cochins – Silver Laced	207
Cochins – Golden Laced	208
Cochins – Blue	209
Cochins – Blue Cochins – Brown	210
Cochins – Barred	211
Langshans – Black	212
Langshans – Black Langshans – White	213
Langshans - Blue	214
English Breeds	Breed
(Classes 2317-2320)	Code
Dorkings – White	300
Dorkings – White Dorkings – Silver-Gray	301
Dorkings – Colored	302
Dorkings – Red	303
RedCaps	304
Dark Cornish – Dark	305
Dark Cornish – White	306
Dark Cornish - White Laced Red	307
Dark Cornish – Buff	308
Orpingtons – Buff	309
Orpingtons – Black Orpingtons – White	310
Orpingtons – White	311
Orpingtons – Blue	312
Orpingtons – Blue Sussex – Speckled	313
Sussex – Speckled Sussex – Red	313 314
Sussex – Speckled Sussex – Red Sussex – Light	313 314 315
Sussex – Speckled Sussex – Red Sussex – Light Australorps - Black	313 314 315 316
Sussex – Speckled Sussex – Red Sussex – Light Australorps - Black Mediterranean Breeds (Classes	313 314 315 316 Breed
Sussex – Speckled Sussex – Red Sussex – Light Australorps - Black Mediterranean Breeds (Classes 2321-2324) Dark Brown Leghorn – Single	313 314 315 316
Sussex – Speckled Sussex – Red Sussex – Light Australorps - Black Mediterranean Breeds (Classes 2321-2324)	313 314 315 316 Breed Code
Sussex – Speckled Sussex – Red Sussex – Light Australorps - Black Mediterranean Breeds (Classes 2321-2324) Dark Brown Leghorn – Single Comb Dark Brown Leghorn – Rose Comb Light Brown Leghorn – Single	313 314 315 316 Breed Code 400
Sussex – Speckled Sussex – Red Sussex – Light Australorps - Black Mediterranean Breeds (Classes 2321-2324) Dark Brown Leghorn – Single Comb Dark Brown Leghorn – Rose Comb	313 314 315 316 Breed Code 400
Sussex – Speckled Sussex – Red Sussex – Light Australorps - Black Mediterranean Breeds (Classes 2321-2324) Dark Brown Leghorn – Single Comb Dark Brown Leghorn – Rose Comb Light Brown Leghorn – Single Comb Light Brown Leghorn – Single	313 314 315 316 Breed Code 400 401 402
Sussex – Speckled Sussex – Red Sussex – Light Australorps - Black Mediterranean Breeds (Classes 2321-2324) Dark Brown Leghorn – Single Comb Dark Brown Leghorn – Rose Comb Light Brown Leghorn – Single Comb Light Brown Leghorn – Single	313 314 315 316 Breed Code 400 401 402 403
Sussex – Speckled Sussex – Red Sussex – Light Australorps - Black Mediterranean Breeds (Classes 2321-2324) Dark Brown Leghorn – Single Comb Dark Brown Leghorn – Rose Comb Light Brown Leghorn – Single Comb Light Brown Leghorn – Rose Comb White Leghorn – Single Comb White Leghorn – Rose Comb	313 314 315 316 Breed Code 400 401 402 403 404 405
Sussex – Speckled Sussex – Red Sussex – Light Australorps - Black Mediterranean Breeds (Classes 2321-2324) Dark Brown Leghorn – Single Comb Dark Brown Leghorn – Rose Comb Light Brown Leghorn – Single Comb Light Brown Leghorn – Single Comb White Leghorn – Single Comb White Leghorn – Rose Comb Buff Leghorn – Rose Comb	313 314 315 316 Breed Code 400 401 402 403 404 405 406
Sussex – Speckled Sussex – Red Sussex – Light Australorps - Black Mediterranean Breeds (Classes 2321-2324) Dark Brown Leghorn – Single Comb Dark Brown Leghorn – Rose Comb Light Brown Leghorn – Rose Comb Light Brown Leghorn – Rose Comb White Leghorn – Single Comb White Leghorn – Single Comb Buff Leghorn – Single Comb Buff Leghorn – Rose Comb Buff Leghorn – Rose Comb	313 314 315 316 Breed Code 400 401 402 403 404 405 406 407
Sussex – Speckled Sussex – Red Sussex – Light Australorps - Black Mediterranean Breeds (Classes 2321-2324) Dark Brown Leghorn – Single Comb Dark Brown Leghorn – Rose Comb Light Brown Leghorn – Rose Comb Light Brown Leghorn – Rose Comb White Leghorn – Single Comb White Leghorn – Rose Comb Buff Leghorn – Single Comb Buff Leghorn – Single Comb Buff Leghorn – Single Comb Buff Leghorn – Rose Comb Buff Leghorn – Single Comb	313 314 315 316 Breed Code 400 401 402 403 404 405 406 407 408
Sussex – Speckled Sussex – Red Sussex – Light Australorps - Black Mediterranean Breeds (Classes 2321-2324) Dark Brown Leghorn – Single Comb Dark Brown Leghorn – Rose Comb Light Brown Leghorn – Single Comb Light Brown Leghorn – Rose Comb White Leghorn – Rose Comb White Leghorn – Rose Comb Buff Leghorn – Single Comb Buff Leghorn – Rose Comb Black Leghorn – Rose Comb Black Leghorn – Rose Comb	313 314 315 316 Breed Code 400 401 402 403 404 405 406 407 408 409
Sussex – Speckled Sussex – Red Sussex – Light Australorps - Black Mediterranean Breeds (Classes 2321-2324) Dark Brown Leghorn – Single Comb Dark Brown Leghorn – Rose Comb Light Brown Leghorn – Rose Comb Light Brown Leghorn – Rose Comb White Leghorn – Single Comb White Leghorn – Rose Comb Buff Leghorn – Rose Comb Buff Leghorn – Rose Comb Buff Leghorn – Rose Comb Black Leghorn – Rose Comb Black Leghorn – Rose Comb	313 314 315 316 Breed Code 400 401 402 403 404 405 406 407 408 409 410
Sussex – Speckled Sussex – Red Sussex – Light Australorps - Black Mediterranean Breeds (Classes 2321-2324) Dark Brown Leghorn – Single Comb Dark Brown Leghorn – Rose Comb Light Brown Leghorn – Rose Comb Light Brown Leghorn – Rose Comb White Leghorn – Single Comb White Leghorn – Rose Comb Buff Leghorn – Rose Comb Buff Leghorn – Single Comb Buff Leghorn – Single Comb Buff Leghorn – Rose Comb Black Leghorn – Rose Comb Black Leghorn – Single Comb Silver Leghorn – Rose Comb	313 314 315 316 Breed Code 400 401 402 403 404 405 406 407 408 409 410 411
Sussex – Speckled Sussex – Red Sussex – Light Australorps - Black Mediterranean Breeds (Classes 2321-2324) Dark Brown Leghorn – Single Comb Dark Brown Leghorn – Rose Comb Light Brown Leghorn – Rose Comb Light Brown Leghorn – Rose Comb White Leghorn – Single Comb White Leghorn – Rose Comb Buff Leghorn – Rose Comb Buff Leghorn – Single Comb Buff Leghorn – Single Comb Buff Leghorn – Single Comb Silver Leghorn – Rose Comb Black Leghorn – Rose Comb Silver Leghorn – Rose Comb Silver Leghorn – Rose Comb Silver Leghorn – Rose Comb	313 314 315 316 Breed Code 400 401 402 403 404 405 406 407 408 409 410 411 412
Sussex – Speckled Sussex – Red Sussex – Light Australorps - Black Mediterranean Breeds (Classes 2321-2324) Dark Brown Leghorn – Single Comb Dark Brown Leghorn – Rose Comb Light Brown Leghorn – Rose Comb Light Brown Leghorn – Rose Comb White Leghorn – Rose Comb White Leghorn – Rose Comb Buff Leghorn – Rose Comb Buff Leghorn – Rose Comb Buff Leghorn – Rose Comb Black Leghorn – Rose Comb Black Leghorn – Rose Comb Silver Leghorn – Single Comb Silver Leghorn – Single Comb Silver Leghorn – Single Comb Black Leghorn – Single Comb Black Tailed Red Leghorn – Single Comb	313 314 315 316 Breed Code 400 401 402 403 404 405 406 407 408 409 410 411 412 413
Sussex – Speckled Sussex – Red Sussex – Light Australorps - Black Mediterranean Breeds (Classes 2321-2324) Dark Brown Leghorn – Single Comb Dark Brown Leghorn – Rose Comb Light Brown Leghorn – Rose Comb Light Brown Leghorn – Rose Comb White Leghorn – Single Comb White Leghorn – Rose Comb Buff Leghorn – Single Comb Buff Leghorn – Single Comb Buff Leghorn – Single Comb Silver Leghorn – Single Comb Black Leghorn – Single Comb Silver Leghorn – Single Comb Black Leghorn – Single Comb Silver Leghorn – Single Comb Silver Leghorn – Single Comb Black Tailed Red Leghorn – Single Comb Columbian Leghorn – Single Comb	313 314 315 316 Breed Code 400 401 402 403 404 405 406 407 408 409 410 411 412 413
Sussex – Speckled Sussex – Red Sussex – Light Australorps - Black Mediterranean Breeds (Classes 2321-2324) Dark Brown Leghorn – Single Comb Dark Brown Leghorn – Rose Comb Light Brown Leghorn – Rose Comb Light Brown Leghorn – Rose Comb White Leghorn – Single Comb White Leghorn – Rose Comb Buff Leghorn – Rose Comb Silver Leghorn – Rose Comb Black Leghorn – Rose Comb Black Leghorn – Rose Comb Black Leghorn – Rose Comb Silver Leghorn – Single Comb Black Tailed Red Leghorn – Single Comb Columbian Leghorn – Single	313 314 315 316 Breed Code 400 401 402 403 404 405 406 407 408 409 410 411 412 413
Sussex – Speckled Sussex – Red Sussex – Light Australorps - Black Mediterranean Breeds (Classes 2321-2324) Dark Brown Leghorn – Single Comb Dark Brown Leghorn – Rose Comb Light Brown Leghorn – Rose Comb Light Brown Leghorn – Rose Comb White Leghorn – Single Comb White Leghorn – Rose Comb Buff Leghorn – Single Comb Buff Leghorn – Single Comb Buff Leghorn – Single Comb Buff Leghorn – Rose Comb Black Leghorn – Rose Comb Black Leghorn – Rose Comb Silver Leghorn – Rose Comb Silver Leghorn – Rose Comb Silver Leghorn – Single Comb Silver Leghorn – Single Comb Columbian Leghorn – Single Comb Columbian Leghorn – Single Comb Columbian Leghorn – Single Comb Black Minorcas – Single Comb Black Minorcas – Single Comb	313 314 315 316 Breed Code 400 401 402 403 404 405 406 407 408 409 410 411 412 413
Sussex – Speckled Sussex – Red Sussex – Light Australorps - Black Mediterranean Breeds (Classes 2321-2324) Dark Brown Leghorn – Single Comb Dark Brown Leghorn – Rose Comb Light Brown Leghorn – Rose Comb Light Brown Leghorn – Rose Comb White Leghorn – Single Comb White Leghorn – Rose Comb Buff Leghorn – Single Comb Buff Leghorn – Single Comb Buff Leghorn – Single Comb Buff Leghorn – Rose Comb Black Leghorn – Rose Comb Black Leghorn – Rose Comb Silver Leghorn – Rose Comb Silver Leghorn – Rose Comb Silver Leghorn – Single Comb Silver Leghorn – Single Comb Columbian Leghorn – Single Comb Black Tailed Red Leghorn – Single Comb Columbian Leghorn – Single Comb Black Minorcas – Single Comb Black Minorcas – Single Comb Black Minorcas – Single Comb	313 314 315 316 Breed Code 400 401 402 403 404 405 406 407 408 409 410 411 412 413 414
Sussex – Speckled Sussex – Red Sussex – Light Australorps - Black Mediterranean Breeds (Classes 2321-2324) Dark Brown Leghorn – Single Comb Dark Brown Leghorn – Rose Comb Light Brown Leghorn – Rose Comb Light Brown Leghorn – Rose Comb White Leghorn – Single Comb White Leghorn – Rose Comb Buff Leghorn – Single Comb Buff Leghorn – Single Comb Buff Leghorn – Single Comb Buff Leghorn – Rose Comb Black Leghorn – Rose Comb Black Leghorn – Rose Comb Silver Leghorn – Rose Comb Silver Leghorn – Rose Comb Silver Leghorn – Single Comb Silver Leghorn – Single Comb Columbian Leghorn – Single Comb Black Tailed Red Leghorn – Single Comb Columbian Leghorn – Single Comb Black Minorcas – Single Comb Black Minorcas – Single Comb Black Minorcas – Single Comb	313 314 315 316 Breed Code 400 401 402 403 404 405 406 407 408 409 410 411 412 413 414
Sussex – Speckled Sussex – Red Sussex – Light Australorps - Black Mediterranean Breeds (Classes 2321-2324) Dark Brown Leghorn – Single Comb Dark Brown Leghorn – Rose Comb Light Brown Leghorn – Single Comb Light Brown Leghorn – Rose Comb White Leghorn – Single Comb White Leghorn – Rose Comb Buff Leghorn – Single Comb Buff Leghorn – Single Comb Buff Leghorn – Single Comb Buff Leghorn – Rose Comb Black Leghorn – Single Comb Silver Leghorn – Single Comb Silver Leghorn – Single Comb Silver Leghorn – Single Comb Columbian Leghorn – Single Comb Black Tailed Red Leghorn – Single Comb Columbian Leghorn – Single Comb Black Minorcas – Single Comb Black Minorcas – Single Comb White Minorcas – Rose Comb White Minorcas – Rose Comb	313 314 315 316 Breed Code 400 401 402 403 404 405 406 407 408 409 410 411 412 413 414 415
Sussex – Speckled Sussex – Red Sussex – Light Australorps - Black Mediterranean Breeds (Classes 2321-2324) Dark Brown Leghorn – Single Comb Dark Brown Leghorn – Rose Comb Light Brown Leghorn – Rose Comb Light Brown Leghorn – Rose Comb White Leghorn – Rose Comb White Leghorn – Rose Comb Buff Leghorn – Single Comb Buff Leghorn – Single Comb Buff Leghorn – Single Comb Buff Leghorn – Rose Comb Black Leghorn – Rose Comb Black Leghorn – Rose Comb Silver Leghorn – Rose Comb Silver Leghorn – Rose Comb Silver Leghorn – Single Comb Silver Leghorn – Single Comb Columbian Leghorn – Single Comb Black Tailed Red Leghorn – Single Comb Columbian Leghorn – Single Comb Black Minorcas – Single Comb Black Minorcas – Single Comb Black Minorcas – Single Comb	313 314 315 316 Breed Code 400 401 402 403 404 405 406 407 408 409 410 411 412 413 414 415 416 417 418
Sussex – Speckled Sussex – Red Sussex – Light Australorps - Black Mediterranean Breeds (Classes 2321-2324) Dark Brown Leghorn – Single Comb Dark Brown Leghorn – Rose Comb Light Brown Leghorn – Single Comb Light Brown Leghorn – Rose Comb White Leghorn – Single Comb White Leghorn – Rose Comb Buff Leghorn – Rose Comb Buff Leghorn – Single Comb Buff Leghorn – Single Comb Silver Leghorn – Single Comb Black Leghorn – Rose Comb Silver Leghorn – Single Comb Silver Leghorn – Single Comb Silver Leghorn – Single Comb Columbian Leghorn – Single Comb Black Tailed Red Leghorn – Single Comb Columbian Leghorn – Single Comb Black Minorcas – Single Comb Black Minorcas – Single Comb White Minorcas – Rose Comb	313 314 315 316 Breed Code 400 401 402 403 404 405 406 407 408 409 410 411 412 413 414 415 416 417 418 419

Andahalana Bha	400
Andalusians – Blue	423
Anconas – Single Comb	424
Anconas – Rose Comb	425
Sicilian Buttercup Catalanas - Buff	426 427
Continental Breeds	Breed
(Classes 2325-2328)	Code
Barnvelders	500
Hamburgs – Golden-Spangled	501
Hamburgs – Golden-Spangled Hamburgs – Silver-Spangled	502
Hamburgs – Golden-Penciled	503
Hamburgs – Golden-Penciled Hamburgs – Silver-Penciled	504
Hamburgs – White	505
Hamburgs – Black	506
Hamburgs – Black Campines – Silver	507
Campines – Golden	508
Lakenvelders	509
Welsummers	510
Non-Bearded Polish – White	511
Crested Black	
Non-Bearded Polish – Golden Non-Bearded Polish – Silver	512
Non-Bearded Polish – Silver	513
Non-Bearded Polish – White	514
Non-Bearded Polish – Black	515
Crested White Non-Bearded Polish – White	E40
	516
Crested Blue Non-Bearded Polish – Buff	517
Laced	517
Bearded Polish – Golden	518
Bearded Polish – Silver	519
Bearded Polish – Silver Bearded Polish – White	520
Bearded Polish –Buff Laced	521
Houdans – Mottled	522
Houdans – White	523
Crevecoeurs - Black	524
Black La Fleche	525
Faverolles – Salmon	526
Faverolles – White	527
All Other Standard Breeds	Breed
(Classes 2329-2332)	Code
Modern Game – Black Breasted	600
Red Modern Game – Brown Red	601
Modern Game – Blown Red Modern Game – Golden	602
Duckwing	JU2
Modern Game – Silver Duckwing	603
Modern Game – Birchen	604
Modern Game – Red Pyle	605
Modern Game – Red Pyle Modern Game – White	606
Modern Game – Black	607
Modern Game – Wheaton	608
Old English Game – Black	609
Breasted Red	
Old English Game – Brown Red	610
Old English Game – Golden	611
Duckwing	0.1.0
Old English Game – Silver	612
Duckwing Old English Comp. Rod Bylo	640
Old English Game – Red Pyle	613
Old English Game – White Old English Game – Black	614
Old English Camp Spanded	615
Old English Game – Spangled Old English Game – Blue	616 617
Breasted Red	017
Old English Game – Lemon Blue	618
Old English Game – Blue	619
Golden Duckwing	0.0
O Older Duckwing	

Old English Game – Blue Silver	
Duckwing	620
Old English Game – Self Blue	621
Old English Game – Crele	622
Sumatras – Black	623
Malays – Black Breasted Red	624
Malays – Spangled	625
Malays – Black Malays – White	626
Malays – White	627
Malays – Red Pyle	628
Malays – Wheaten (Female)	629
Cubalayas – Black Breasted Red	630
Cubalayas – White Cubalayas – Black	631
Cubalayas – Black	632
Phoenix – Silver	633
Phoenix – Golden	634
Yokohamas - White	635
Yokohamas – Red Shoulder	636
Aseels – Black Breasted Red	637
Aseels – Dark	638
Aseels – Spangled Aseels – White	639
Aseels – White	640
Aseels – Wheaten (Female)	641
Shamos – Black	642
Shamos – Black Breasted Red	643
Shamos – Dark	644
Shamos –Wheaton (Female)	645
Sultans – White	666
Frizzles – Clean Leg	667
Frizzles – Feather Leg	668
Naked Necks – Red Naked Necks – White	669
Naked Necks – White	670
Naked Necks – Buff	671
Naked Necks – Black	672
Araucanas – Black	673
Araucanas – Black Breasted Red	674
Araucanas – Golden Duckwing	675
Araucanas – Silver Duckwing	676
Araucanas – White	678
Ameraucanas – Black	679
Ameraucanas – Blue	680
Ameraucanas – Blue Wheaton	681
Ameraucanas – Brown Red	682
Ameraucanas – Brown Red Ameraucanas – Buff	683
Ameraucanas – Silver	684
Ameraucanas – Wheaton	685
	686
Ameraucanas – White	
Game Bantam Breeds	Breed
Game Bantam Breeds (Classes 2333-2336)	Breed Code
Game Bantam Breeds (Classes 2333-2336) Modern Game – Birchen	Breed
Game Bantam Breeds (Classes 2333-2336) Modern Game – Birchen	700 701
Game Bantam Breeds (Classes 2333-2336) Modern Game – Birchen Modern Game – Black Modern Game – Black Breasted	Breed Code 700
Game Bantam Breeds (Classes 2333-2336) Modern Game – Birchen Modern Game – Black Modern Game – Black Breasted Red	700 701 702
Game Bantam Breeds (Classes 2333-2336) Modern Game – Birchen Modern Game – Black Modern Game – Black Breasted Red Modern Game – Blue	700 701
Game Bantam Breeds (Classes 2333-2336) Modern Game – Birchen Modern Game – Black Modern Game – Black Breasted Red Modern Game – Blue Modern Game – Blue Breasted Red Red	700 701 702 703 704
Game Bantam Breeds (Classes 2333-2336) Modern Game – Birchen Modern Game – Black Modern Game – Black Breasted Red Modern Game – Blue Modern Game – Blue Breasted Red Modern Game – Blue Breasted Red Modern Game – Brown Red	700 701 702 703 704
Game Bantam Breeds (Classes 2333-2336) Modern Game – Birchen Modern Game – Black Modern Game – Black Breasted Red Modern Game – Blue Modern Game – Blue Breasted Red Modern Game – Brown Red Modern Game – Brown Red Modern Game – Golden	700 701 702 703 704
Game Bantam Breeds (Classes 2333-2336) Modern Game – Birchen Modern Game – Black Modern Game – Black Breasted Red Modern Game – Blue Modern Game – Blue Breasted Red Modern Game – Brown Red Modern Game – Brown Red Modern Game – Golden Duckwing	700 701 702 703 704
Game Bantam Breeds (Classes 2333-2336) Modern Game – Birchen Modern Game – Black Modern Game – Black Breasted Red Modern Game – Blue Modern Game – Blue Breasted Red Modern Game – Brown Red Modern Game – Golden Duckwing Modern Game – Lemon Blue	700 701 702 703 704 705 706
Game Bantam Breeds (Classes 2333-2336) Modern Game – Birchen Modern Game – Black Modern Game – Black Breasted Red Modern Game – Blue Modern Game – Blue Breasted Red Modern Game – Brown Red Modern Game – Golden Duckwing Modern Game – Lemon Blue Modern Game – Red Pyle Modern Game – Silver Blue	Breed Code 700 701 702 703 704 705 706 707
Game Bantam Breeds (Classes 2333-2336) Modern Game – Birchen Modern Game – Black Modern Game – Black Breasted Red Modern Game – Blue Modern Game – Blue Breasted Red Modern Game – Brown Red Modern Game – Golden Duckwing Modern Game – Lemon Blue Modern Game – Red Pyle Modern Game – Silver Blue	700 701 702 703 704 705 706 707 708
Game Bantam Breeds (Classes 2333-2336) Modern Game – Birchen Modern Game – Black Modern Game – Black Breasted Red Modern Game – Blue Modern Game – Blue Breasted Red Modern Game – Brown Red Modern Game – Golden Duckwing Modern Game – Lemon Blue Modern Game – Red Pyle Modern Game – Silver Blue	700 701 702 703 704 705 706 707 708 709
Game Bantam Breeds (Classes 2333-2336) Modern Game — Birchen Modern Game — Black Modern Game — Black Breasted Red Modern Game — Blue Modern Game — Blue Breasted Red Modern Game — Brown Red Modern Game — Golden Duckwing Modern Game — Lemon Blue Modern Game — Red Pyle Modern Game — Silver Blue Modern Game — Silver Duckwing Modern Game — White Modern Game — Wheaton	700 701 702 703 704 705 706 707 708 709 710
Game Bantam Breeds (Classes 2333-2336) Modern Game – Birchen Modern Game – Black Modern Game – Black Breasted Red Modern Game – Blue Modern Game – Blue Breasted Red Modern Game – Brown Red Modern Game – Golden Duckwing Modern Game – Lemon Blue Modern Game – Red Pyle Modern Game – Silver Blue Modern Game – Silver Duckwing Modern Game – Silver Duckwing Modern Game – White	700 701 702 703 704 705 706 707 708 709 710 711

Old English Game – Black	714
Old English Game – Black	715
	713
Breasted Red	
Old English Game – Blue	716
Old English Game – Blue	717
Breasted Red	
Old English Game – Blue	718
Old Eligiisii Gaine – Blue	/18
Golden Duckwing	
Old English Game – Blue Silver	719
Duckwing	
Old English Game – Blue Brassy	720
	720
Back	
Old English Game – Brassy	721
Back	
Old English Game – Brown Red	722
Old English Game – Brown Red	
Old English Game – Columbian Old English Game – Crele	723
Old English Game – Crele	724
Old English Game – Cuckoo	725
Old English Game – Ginger Red	726
Old Eligiish Game – Giliger Ked	
Old English Game – Golden	727
Duckwing	
Old English Game – Lemon Blue	728
	729
Old English Game – Quail	
Old English Game – Red Pyle	730
Old English Game – Self Blue	731
Old English Game – Silver Blue	732
Old English Game – Silver Old English Game – Silver	
_	733
Duckwing	
Old English Game – Spangled	734
Old English Game – Wheaton	735
Old English Game – White	736
Old English Game – white	
Single Comb Clean Legged	Breed
Other Than Game Bantam	Code
(Classes 2337-2340)	
Anconas – Mottled	800
Alicollas – Mottled	
4 1 1 1 701	
Andalusians – Blue	801
Andalusians – Blue Australorps – Black	
Australorps – Black	801 802
Australorps – Black Campones – Golden	801 802 803
Australorps – Black Campones – Golden Campones – Silver	801 802 803 804
Australorps – Black Campones – Golden Campones – Silver Catalanas – Buff	801 802 803 804 805
Australorps – Black Campones – Golden Campones – Silver Catalanas – Buff Delawares	801 802 803 804
Australorps – Black Campones – Golden Campones – Silver Catalanas – Buff Delawares	801 802 803 804 805
Australorps – Black Campones – Golden Campones – Silver Catalanas – Buff Delawares Dorkings – Colored	801 802 803 804 805 806 807
Australorps – Black Campones – Golden Campones – Silver Catalanas – Buff Delawares Dorkings – Colored Dorkings – Silver-Grey	801 802 803 804 805 806 807 808
Australorps – Black Campones – Golden Campones – Silver Catalanas – Buff Delawares Dorkings – Colored Dorkings – Silver-Grey Dutch – Light Brown	801 802 803 804 805 806 807 808 809
Australorps – Black Campones – Golden Campones – Silver Catalanas – Buff Delawares Dorkings – Colored Dorkings – Silver-Grey Dutch – Light Brown Dutch – Silver	801 802 803 804 805 806 807 808
Australorps – Black Campones – Golden Campones – Silver Catalanas – Buff Delawares Dorkings – Colored Dorkings – Silver-Grey Dutch – Light Brown Dutch – Silver	801 802 803 804 805 806 807 808 809
Australorps – Black Campones – Golden Campones – Silver Catalanas – Buff Delawares Dorkings – Colored Dorkings – Silver-Grey Dutch – Light Brown Dutch – Silver Dutch – Blue Light Brown	801 802 803 804 805 806 807 808 809 810
Australorps – Black Campones – Golden Campones – Silver Catalanas – Buff Delawares Dorkings – Colored Dorkings – Silver-Grey Dutch – Light Brown Dutch – Silver	801 802 803 804 805 806 807 808 809 810
Australorps – Black Campones – Golden Campones – Silver Catalanas – Buff Delawares Dorkings – Colored Dorkings – Silver-Grey Dutch – Light Brown Dutch – Silver Dutch – Blue Light Brown Frizzles – All Single Comb Varieties	801 802 803 804 805 806 807 808 809 810 811
Australorps – Black Campones – Golden Campones – Silver Catalanas – Buff Delawares Dorkings – Colored Dorkings – Silver-Grey Dutch – Light Brown Dutch – Blue Light Brown Frizzles – All Single Comb Varieties Hollands – Barred	801 802 803 804 805 806 807 808 809 810 811 812
Australorps – Black Campones – Golden Campones – Silver Catalanas – Buff Delawares Dorkings – Colored Dorkings – Silver-Grey Dutch – Light Brown Dutch – Silver Dutch – Blue Light Brown Frizzles – All Single Comb Varieties Hollands – Barred Hollands – White	801 802 803 804 805 806 807 808 809 810 811
Australorps – Black Campones – Golden Campones – Silver Catalanas – Buff Delawares Dorkings – Colored Dorkings – Silver-Grey Dutch – Light Brown Dutch – Silver Dutch – Blue Light Brown Frizzles – All Single Comb Varieties Hollands – Barred Hollands – White	801 802 803 804 805 806 807 808 809 810 811 812
Australorps – Black Campones – Golden Campones – Silver Catalanas – Buff Delawares Dorkings – Colored Dorkings – Silver-Grey Dutch – Light Brown Dutch – Silver Dutch – Blue Light Brown Frizzles – All Single Comb Varieties Hollands – Barred Hollands – White	801 802 803 804 805 806 807 808 809 810 811 812 813 814
Australorps – Black Campones – Golden Campones – Silver Catalanas – Buff Delawares Dorkings – Colored Dorkings – Silver-Grey Dutch – Light Brown Dutch – Silver Dutch – Blue Light Brown Frizzles – All Single Comb Varieties Hollands – Barred Hollands – White Hollands – Black Hollands – Black Hollands – Black	801 802 803 804 805 806 807 808 809 810 811 812 813 814 815 816
Australorps – Black Campones – Golden Campones – Silver Catalanas – Buff Delawares Dorkings – Colored Dorkings – Silver-Grey Dutch – Light Brown Dutch – Silver Dutch – Blue Light Brown Frizzles – All Single Comb Varieties Hollands – Barred Hollands – White Hollands – Black Hollands – Black Hollands – Black Hollands – Brown Red	801 802 803 804 805 806 807 808 809 810 811 812 813 814 815 816 817
Australorps – Black Campones – Golden Campones – Silver Catalanas – Buff Delawares Dorkings – Colored Dorkings – Silver-Grey Dutch – Light Brown Dutch – Silver Dutch – Blue Light Brown Frizzles – All Single Comb Varieties Hollands – Barred Hollands – White Hollands – Black Hollands – Black Hollands – Black Hollands – Brown Red	801 802 803 804 805 806 807 808 809 810 811 812 813 814 815 816 817
Australorps – Black Campones – Golden Campones – Silver Catalanas – Buff Delawares Dorkings – Colored Dorkings – Silver-Grey Dutch – Light Brown Dutch – Silver Dutch – Blue Light Brown Frizzles – All Single Comb Varieties Hollands – Barred Hollands – White Hollands – Black Hollands – Black Hollands – Black Hollands – Brown Red	801 802 803 804 805 806 807 808 809 810 811 812 813 814 815 816 817 818
Australorps – Black Campones – Golden Campones – Silver Catalanas – Buff Delawares Dorkings – Colored Dorkings – Silver-Grey Dutch – Light Brown Dutch – Silver Dutch – Blue Light Brown Frizzles – All Single Comb Varieties Hollands – Barred Hollands – White Hollands – Black Hollands – Black Hollands – Black Tailed Buff Hollands – Brown Red Hollands – Black Tailed White Japanese – Gray	801 802 803 804 805 806 807 808 809 810 811 812 813 814 815 816 817 818
Australorps – Black Campones – Golden Campones – Silver Catalanas – Buff Delawares Dorkings – Colored Dorkings – Silver-Grey Dutch – Light Brown Dutch – Silver Dutch – Blue Light Brown Frizzles – All Single Comb Varieties Hollands – Barred Hollands – White Hollands – Black Hollands – Black Hollands – Black Tailed Buff Hollands – Black Tailed Buff Hollands – Black Tailed White Japanese – Gray Japanese – Mottled	801 802 803 804 805 806 807 808 809 810 811 812 813 814 815 816 817 818 819 820
Australorps – Black Campones – Golden Campones – Silver Catalanas – Buff Delawares Dorkings – Colored Dorkings – Silver-Grey Dutch – Light Brown Dutch – Silver Dutch – Blue Light Brown Frizzles – All Single Comb Varieties Hollands – Barred Hollands – White Hollands – Black Tailed Buff Hollands – Black Tailed White Japanese – Gray Japanese – Mottled Japanese – Wheaten	801 802 803 804 805 806 807 808 809 810 811 812 813 814 815 816 817 818
Australorps – Black Campones – Golden Campones – Silver Catalanas – Buff Delawares Dorkings – Colored Dorkings – Silver-Grey Dutch – Light Brown Dutch – Silver Dutch – Blue Light Brown Frizzles – All Single Comb Varieties Hollands – Barred Hollands – White Hollands – Black Tailed Buff Hollands – Black Tailed White Japanese – Gray Japanese – Mottled Japanese – Wheaten	801 802 803 804 805 806 807 808 809 810 811 812 813 814 815 816 817 818 819 820
Australorps – Black Campones – Golden Campones – Silver Catalanas – Buff Delawares Dorkings – Colored Dorkings – Silver-Grey Dutch – Light Brown Dutch – Silver Dutch – Blue Light Brown Frizzles – All Single Comb Varieties Hollands – Barred Hollands – White Hollands – Black Hollands – Black Tailed Buff Hollands – Black Tailed Buff Hollands – Black Tailed White Japanese – Gray Japanese – Mottled Japanese – Wheaten Japanese – White	801 802 803 804 805 806 807 808 809 810 811 812 813 814 815 816 817 818 819 820 821
Australorps – Black Campones – Golden Campones – Silver Catalanas – Buff Delawares Dorkings – Colored Dorkings – Silver-Grey Dutch – Light Brown Dutch – Blue Light Brown Frizzles – All Single Comb Varieties Hollands – Barred Hollands – Black Hollands – Black Hollands – Black Hollands – Black Tailed Buff Hollands – Black Tailed White Japanese – Gray Japanese – Mottled Japanese – Wheaten Japanese – White Javas – Black	801 802 803 804 805 806 807 808 809 810 811 812 813 814 815 816 817 818 819 820 821 822 823
Australorps – Black Campones – Golden Campones – Silver Catalanas – Buff Delawares Dorkings – Colored Dorkings – Silver-Grey Dutch – Light Brown Dutch – Silver Dutch – Blue Light Brown Frizzles – All Single Comb Varieties Hollands – Barred Hollands – Black Hollands – Black Hollands – Black Tailed Buff Hollands – Black Tailed White Japanese – Gray Japanese – Mottled Japanese – Wheaten Japanese – White Javas – Black Javas – Mottled	801 802 803 804 805 806 807 808 809 810 811 812 813 814 815 816 817 818 819 820 821 822 823 824
Australorps – Black Campones – Golden Campones – Silver Catalanas – Buff Delawares Dorkings – Colored Dorkings – Silver-Grey Dutch – Light Brown Dutch – Silver Dutch – Blue Light Brown Frizzles – All Single Comb Varieties Hollands – Barred Hollands – White Hollands – Black Tailed Buff Hollands – Black Tailed White Japanese – Gray Japanese – Mottled Japanese – Wheaten Japanese – Whete Javas – Black Javas – Mottled Javas – Black Javas – Mottled	801 802 803 804 805 806 807 808 809 810 811 812 813 814 815 816 817 818 819 820 821 822 823
Australorps – Black Campones – Golden Campones – Silver Catalanas – Buff Delawares Dorkings – Colored Dorkings – Silver-Grey Dutch – Light Brown Dutch – Silver Dutch – Blue Light Brown Frizzles – All Single Comb Varieties Hollands – Barred Hollands – White Hollands – Black Tailed Buff Hollands – Black Tailed White Japanese – Gray Japanese – Mottled Japanese – Wheaten Japanese – Whete Javas – Black Javas – Mottled Javas – Black Javas – Mottled	801 802 803 804 805 806 807 808 809 810 811 812 813 814 815 816 817 818 819 820 821 822 823 824 825
Australorps – Black Campones – Golden Campones – Silver Catalanas – Buff Delawares Dorkings – Colored Dorkings – Silver-Grey Dutch – Light Brown Dutch – Silver Dutch – Blue Light Brown Frizzles – All Single Comb Varieties Hollands – Barred Hollands – White Hollands – Black Tailed Buff Hollands – Black Tailed White Japanese – Gray Japanese – Mottled Japanese – Wheaten Japanese – White Javas – Black Javas – Black Javas – Mottled Jersey Giants – Black Jersey Giants – Black Jersey Giants – Black Jersey Giants – White	801 802 803 804 805 806 807 808 809 810 811 812 813 814 815 816 817 818 819 820 821 822 823 824 825 826
Australorps – Black Campones – Golden Campones – Silver Catalanas – Buff Delawares Dorkings – Colored Dorkings – Silver-Grey Dutch – Light Brown Dutch – Silver Dutch – Blue Light Brown Frizzles – All Single Comb Varieties Hollands – Barred Hollands – White Hollands – Black Tailed Buff Hollands – Black Tailed White Japanese – Gray Japanese – Mottled Japanese – Wheaten Japanese – Wheaten Japanese – White Javas – Black Javas – Mottled Jersey Giants – Black Jersey Giants – Black Jersey Giants – Black Jersey Giants – White Lakenvelders	801 802 803 804 805 806 807 808 809 810 811 812 813 814 815 816 817 818 819 820 821 822 823 824 825 826 827
Australorps – Black Campones – Golden Campones – Silver Catalanas – Buff Delawares Dorkings – Colored Dorkings – Silver-Grey Dutch – Light Brown Dutch – Blue Light Brown Frizzles – All Single Comb Varieties Hollands – Barred Hollands – Black Hollands – Black Tailed Buff Hollands – Black Tailed White Japanese – Gray Japanese – Mottled Japanese – Wheaten Japanese – Whete Javas – Black Javas – Mottled Javas – Mottled Jarey Giants – Black Jersey Giants – Black Jersey Giants – White Lakenvelders Lamonas - White	801 802 803 804 805 806 807 808 809 810 811 812 813 814 815 816 817 818 819 820 821 822 823 824 825 826 827 828
Australorps – Black Campones – Golden Campones – Silver Catalanas – Buff Delawares Dorkings – Colored Dorkings – Silver-Grey Dutch – Light Brown Dutch – Silver Dutch – Blue Light Brown Frizzles – All Single Comb Varieties Hollands – Barred Hollands – White Hollands – Black Tailed Buff Hollands – Black Tailed White Japanese – Gray Japanese – Mottled Japanese – Wheaten Japanese – Wheaten Japanese – White Javas – Black Javas – Mottled Jersey Giants – Black Jersey Giants – Black Jersey Giants – Black Jersey Giants – White Lakenvelders	801 802 803 804 805 806 807 808 809 810 811 812 813 814 815 816 817 818 819 820 821 822 823 824 825 826 827
Australorps – Black Campones – Golden Campones – Silver Catalanas – Buff Delawares Dorkings – Colored Dorkings – Silver-Grey Dutch – Light Brown Dutch – Silver Dutch – Blue Light Brown Frizzles – All Single Comb Varieties Hollands – Barred Hollands – Black Hollands – Black Tailed Buff Hollands – Black Tailed White Japanese – Gray Japanese – Mottled Japanese – Wheaten Japanese – Wheaten Japanese – White Javas – Black Javas – Mottled Javas – White Lakenvelders Lamonas - White Lakenvelders Lamonas - White Leghorns – Barred	801 802 803 804 805 806 807 808 809 810 811 812 813 814 815 816 817 818 819 820 821 822 823 824 825 826 827 828 829
Australorps – Black Campones – Golden Campones – Silver Catalanas – Buff Delawares Dorkings – Colored Dorkings – Silver-Grey Dutch – Light Brown Dutch – Silver Dutch – Blue Light Brown Frizzles – All Single Comb Varieties Hollands – Barred Hollands – Black Hollands – Black Tailed Buff Hollands – Black Tailed Buff Hollands – Black Tailed White Japanese – Gray Japanese – Mottled Japanese – Wheaten Japanese – Wheaten Japanese – White Javas – Black Javas – Mottled Jersey Giants – Black Jersey Giants – Black Lakenvelders Lamonas - White Leghorns – Barred Leghorns – Black	801 802 803 804 805 806 807 808 809 810 811 812 813 814 815 816 817 818 819 820 821 822 823 824 825 826 827 828 829 830
Australorps – Black Campones – Golden Campones – Silver Catalanas – Buff Delawares Dorkings – Colored Dorkings – Silver-Grey Dutch – Light Brown Dutch – Silver Dutch – Blue Light Brown Frizzles – All Single Comb Varieties Hollands – Barred Hollands – Black Hollands – Black Tailed Buff Hollands – Black Tailed Buff Hollands – Black Tailed White Japanese – Gray Japanese – Mottled Japanese – Wheaten Japanese – Wheaten Japanese – White Javas – Black Javas – Mottled Jersey Giants – Black Jersey Giants – Black Lakenvelders Lamonas - White Leghorns – Barred Leghorns – Black	801 802 803 804 805 806 807 808 809 810 811 812 813 814 815 816 817 818 819 820 821 822 823 824 825 826 827 828 829 830 831
Australorps – Black Campones – Golden Campones – Silver Catalanas – Buff Delawares Dorkings – Colored Dorkings – Silver-Grey Dutch – Light Brown Dutch – Silver Dutch – Blue Light Brown Frizzles – All Single Comb Varieties Hollands – Barred Hollands – Barred Hollands – Black Hollands – Black Hollands – Black Tailed Buff Hollands – Black Tailed White Japanese – Gray Japanese – Mottled Japanese – White Javas – Black Javas – Mottled Jersey Giants – Black Jersey Giants – Black Lakenvelders Lamonas - White Leghorns – Barred Leghorns – Black	801 802 803 804 805 806 807 808 809 810 811 812 813 814 815 816 817 818 819 820 821 822 823 824 825 826 827 828 829 830 831 831 831 831 832
Australorps – Black Campones – Golden Campones – Silver Catalanas – Buff Delawares Dorkings – Colored Dorkings – Silver-Grey Dutch – Light Brown Dutch – Silver Dutch – Blue Light Brown Frizzles – All Single Comb Varieties Hollands – Barred Hollands – Barred Hollands – Black Hollands – Black Hollands – Black Tailed Buff Hollands – Black Tailed White Japanese – Gray Japanese – Mottled Japanese – White Javas – Black Javas – Mottled Jersey Giants – Black Jersey Giants – Black Lakenvelders Lamonas - White Leghorns – Barred Leghorns – Black	801 802 803 804 805 806 807 808 809 810 811 812 813 814 815 816 817 818 819 820 821 822 823 824 825 826 827 828 829 830 831 832 833
Australorps – Black Campones – Golden Campones – Silver Catalanas – Buff Delawares Dorkings – Colored Dorkings – Silver-Grey Dutch – Light Brown Dutch – Blue Light Brown Frizzles – All Single Comb Varieties Hollands – Barred Hollands – Black Hollands – Black Hollands – Black Hollands – Black Tailed Buff Hollands – Black Tailed White Japanese – Gray Japanese – Mottled Japanese – Wheaten Japanese – Wheaten Japanese – White Javas – Black Jersey Giants – Black Jersey Giants – Black Leghorns – Dark Brown	801 802 803 804 805 806 807 808 809 810 811 812 813 814 815 816 817 818 819 820 821 822 823 824 825 826 827 828 829 830 831 832 833
Australorps – Black Campones – Golden Campones – Silver Catalanas – Buff Delawares Dorkings – Colored Dorkings – Silver-Grey Dutch – Light Brown Dutch – Silver Dutch – Blue Light Brown Frizzles – All Single Comb Varieties Hollands – Barred Hollands – Barred Hollands – Black Hollands – Black Hollands – Black Tailed Buff Hollands – Black Tailed White Japanese – Gray Japanese – Mottled Japanese – White Javas – Black Javas – Mottled Jersey Giants – Black Jersey Giants – Black Lakenvelders Lamonas - White Leghorns – Barred Leghorns – Black	801 802 803 804 805 806 807 808 809 810 811 812 813 814 815 816 817 818 819 820 821 822 823 824 825 826 827 828 829 830 831 831 831 831 832

Leahorns – Light Brown	836
Leghorns – Light Brown Leghorns – Red	837
Leghorns –Silver	838
Leghorns –Silver Leghorns – White	839
Minorcas – Black	840
Minorcas – Buff	841
Monorcas – Whte	842
Naked Necks – Buff Naked Necks – Red	843
Naked Necks – Red	844
Naked Necks – Black	845
Naked Necks – White	846
New Hampshires – Single Comb	847 848
Orpingtons – Black Orpingtons –Blue	848
Orpingtons –Blue Orpingtons –Buff	850
Orningtons –White	851
Orpingtons –White Phoenix – Golden	852
Phoenix – Silver	853
Plymouth Rock –Barred	854
Plymouth Rock – Blue	855
Plymouth Rock – Buff Plymouth Rock – Columbian	856
Plymouth Rock – Columbian	857
Plymouth Rock – Partridge	858
Plymouth Rock – Silver Penciled Plymouth Rock – White	859
Plymouth Rock – White	860
Plymouth Rock – Black	861
Rhode Island Red – Single Comb	862
White Faced Black Spanish –	863
Black	003
Sussex – Light	864
Sussex – Light Sussex – Red	865
Sussex – Speckled	866
Rose Comb Clean Legged	Breed
Bantam Breeds	Code
(Classes 2341-2344)	000
Anconas – Mottled	900
Anconas – Mottled Belgian Bearded d'Anyers –	900 901
Anconas – Mottled Belgian Bearded d'Anyers – Black	901
Anconas – Mottled Belgian Bearded d'Anyers – Black Belgian Bearded d'Anyers – Blue	901 902
Anconas – Mottled Belgian Bearded d'Anyers – Black Belgian Bearded d'Anyers – Blue Belgian Bearded d'Anyers – Cuckoo	901
Anconas – Mottled Belgian Bearded d'Anyers – Black Belgian Bearded d'Anyers – Blue Belgian Bearded d'Anyers – Cuckoo Belgian Bearded d'Anyers –	901 902
Anconas – Mottled Belgian Bearded d'Anyers – Black Belgian Bearded d'Anyers – Blue Belgian Bearded d'Anyers – Cuckoo Belgian Bearded d'Anyers – Mille Fleur	901 902 903 904
Anconas – Mottled Belgian Bearded d'Anyers – Black Belgian Bearded d'Anyers – Blue Belgian Bearded d'Anyers – Cuckoo Belgian Bearded d'Anyers – Mille Fleur Belgian Bearded d'Anyers –	901 902 903
Anconas – Mottled Belgian Bearded d'Anyers – Black Belgian Bearded d'Anyers – Blue Belgian Bearded d'Anyers – Cuckoo Belgian Bearded d'Anyers – Mille Fleur Belgian Bearded d'Anyers – Mottled	901 902 903 904 905
Anconas – Mottled Belgian Bearded d'Anyers – Black Belgian Bearded d'Anyers – Blue Belgian Bearded d'Anyers – Cuckoo Belgian Bearded d'Anyers – Mille Fleur Belgian Bearded d'Anyers – Mottled Belgian Bearded d'Anyers –	901 902 903 904
Anconas – Mottled Belgian Bearded d'Anyers – Black Belgian Bearded d'Anyers – Blue Belgian Bearded d'Anyers – Cuckoo Belgian Bearded d'Anyers – Mille Fleur Belgian Bearded d'Anyers – Mottled Belgian Bearded d'Anyers – Porcelain	901 902 903 904 905 906
Anconas – Mottled Belgian Bearded d'Anyers – Black Belgian Bearded d'Anyers – Blue Belgian Bearded d'Anyers – Cuckoo Belgian Bearded d'Anyers – Mille Fleur Belgian Bearded d'Anyers – Mottled Belgian Bearded d'Anyers – Porcelain Belgian Bearded d'Anyers –	901 902 903 904 905
Anconas – Mottled Belgian Bearded d'Anyers – Black Belgian Bearded d'Anyers – Blue Belgian Bearded d'Anyers – Cuckoo Belgian Bearded d'Anyers – Mille Fleur Belgian Bearded d'Anyers – Mottled Belgian Bearded d'Anyers – Porcelain Belgian Bearded d'Anyers – Quail	901 902 903 904 905 906
Anconas – Mottled Belgian Bearded d'Anyers – Black Belgian Bearded d'Anyers – Blue Belgian Bearded d'Anyers – Cuckoo Belgian Bearded d'Anyers – Mille Fleur Belgian Bearded d'Anyers – Mottled Belgian Bearded d'Anyers – Porcelain Belgian Bearded d'Anyers – Quail Belgian Bearded d'Anyers – Self Blue	901 902 903 904 905 906
Anconas – Mottled Belgian Bearded d'Anyers – Black Belgian Bearded d'Anyers – Blue Belgian Bearded d'Anyers – Cuckoo Belgian Bearded d'Anyers – Mille Fleur Belgian Bearded d'Anyers – Mottled Belgian Bearded d'Anyers – Porcelain Belgian Bearded d'Anyers – Quail Belgian Bearded d'Anyers – Self	901 902 903 904 905 906
Anconas – Mottled Belgian Bearded d'Anyers – Black Belgian Bearded d'Anyers – Blue Belgian Bearded d'Anyers – Cuckoo Belgian Bearded d'Anyers – Mille Fleur Belgian Bearded d'Anyers – Mottled Belgian Bearded d'Anyers – Porcelain Belgian Bearded d'Anyers – Quail Belgian Bearded d'Anyers – Self Blue Belgian Bearded d'Anyers – White	901 902 903 904 905 906 907 908 909
Anconas – Mottled Belgian Bearded d'Anyers – Black Belgian Bearded d'Anyers – Blue Belgian Bearded d'Anyers – Cuckoo Belgian Bearded d'Anyers – Mille Fleur Belgian Bearded d'Anyers – Mottled Belgian Bearded d'Anyers – Porcelain Belgian Bearded d'Anyers – Quail Belgian Bearded d'Anyers – Self Blue Belgian Bearded d'Anyers – White Dominiques	901 902 903 904 905 906 907 908 909 910
Anconas – Mottled Belgian Bearded d'Anyers – Black Belgian Bearded d'Anyers – Blue Belgian Bearded d'Anyers – Cuckoo Belgian Bearded d'Anyers – Mille Fleur Belgian Bearded d'Anyers – Mottled Belgian Bearded d'Anyers – Porcelain Belgian Bearded d'Anyers – Quail Belgian Bearded d'Anyers – Self Blue Belgian Bearded d'Anyers – White Dominiques Dorkings – Rose Comb White	901 902 903 904 905 906 907 908 909 910 911
Anconas – Mottled Belgian Bearded d'Anyers – Black Belgian Bearded d'Anyers – Blue Belgian Bearded d'Anyers – Cuckoo Belgian Bearded d'Anyers – Mille Fleur Belgian Bearded d'Anyers – Mottled Belgian Bearded d'Anyers – Porcelain Belgian Bearded d'Anyers – Quail Belgian Bearded d'Anyers – Self Blue Belgian Bearded d'Anyers – Self Blue Belgian Bearded d'Anyers – White Dominiques Dorkings – Rose Comb White Dorkings –Black	901 902 903 904 905 906 907 908 909 910 911 912
Anconas – Mottled Belgian Bearded d'Anyers – Black Belgian Bearded d'Anyers – Blue Belgian Bearded d'Anyers – Cuckoo Belgian Bearded d'Anyers – Mille Fleur Belgian Bearded d'Anyers – Mottled Belgian Bearded d'Anyers – Porcelain Belgian Bearded d'Anyers – Quail Belgian Bearded d'Anyers – Self Blue Belgian Bearded d'Anyers – Self Blue Belgian Bearded d'Anyers – White Dominiques Dorkings – Rose Comb White Dorkings –Black	901 902 903 904 905 906 907 908 909 910 911 912 913
Anconas – Mottled Belgian Bearded d'Anyers – Black Belgian Bearded d'Anyers – Blue Belgian Bearded d'Anyers – Cuckoo Belgian Bearded d'Anyers – Mille Fleur Belgian Bearded d'Anyers – Mottled Belgian Bearded d'Anyers – Porcelain Belgian Bearded d'Anyers – Quail Belgian Bearded d'Anyers – Quail Belgian Bearded d'Anyers – Self Blue Belgian Bearded d'Anyers – White Dominiques Dorkings – Rose Comb White Dorkings – Black Dorkings – Golden Penciled Dorkings – Golden Spangled	901 902 903 904 905 906 907 908 909 910 911 912 913 914
Anconas – Mottled Belgian Bearded d'Anyers – Black Belgian Bearded d'Anyers – Blue Belgian Bearded d'Anyers – Cuckoo Belgian Bearded d'Anyers – Mille Fleur Belgian Bearded d'Anyers – Mottled Belgian Bearded d'Anyers – Porcelain Belgian Bearded d'Anyers – Quail Belgian Bearded d'Anyers – Quail Belgian Bearded d'Anyers – Self Blue Belgian Bearded d'Anyers – White Dominiques Dorkings – Rose Comb White Dorkings – Rose Comb White Dorkings – Golden Penciled Dorkings – Golden Spangled Hamburgs – Silver Penciled	901 902 903 904 905 906 907 908 909 910 911 912 913 914 915
Anconas – Mottled Belgian Bearded d'Anyers – Black Belgian Bearded d'Anyers – Blue Belgian Bearded d'Anyers – Cuckoo Belgian Bearded d'Anyers – Mille Fleur Belgian Bearded d'Anyers – Mottled Belgian Bearded d'Anyers – Porcelain Belgian Bearded d'Anyers – Quail Belgian Bearded d'Anyers – Quail Belgian Bearded d'Anyers – Self Blue Belgian Bearded d'Anyers – White Dominiques Dorkings – Rose Comb White Dorkings – Black Dorkings – Golden Penciled Dorkings – Golden Spangled Hamburgs – Silver Penciled	901 902 903 904 905 906 907 908 909 910 911 912 913 914 915 916
Anconas – Mottled Belgian Bearded d'Anyers – Black Belgian Bearded d'Anyers – Blue Belgian Bearded d'Anyers – Cuckoo Belgian Bearded d'Anyers – Mille Fleur Belgian Bearded d'Anyers – Mottled Belgian Bearded d'Anyers – Porcelain Belgian Bearded d'Anyers – Quail Belgian Bearded d'Anyers – Quail Belgian Bearded d'Anyers – Self Blue Belgian Bearded d'Anyers – White Dominiques Dorkings – Rose Comb White Dorkings – Rose Comb White Dorkings – Golden Penciled Dorkings – Golden Spangled Hamburgs – Silver Penciled Hamburgs – Silver Spangled	901 902 903 904 905 906 907 908 909 910 911 912 913 914 915 916 917
Anconas – Mottled Belgian Bearded d'Anyers – Black Belgian Bearded d'Anyers – Blue Belgian Bearded d'Anyers – Cuckoo Belgian Bearded d'Anyers – Mille Fleur Belgian Bearded d'Anyers – Mottled Belgian Bearded d'Anyers – Porcelain Belgian Bearded d'Anyers – Quail Belgian Bearded d'Anyers – Quail Belgian Bearded d'Anyers – Self Blue Belgian Bearded d'Anyers – White Dominiques Dorkings – Rose Comb White Dorkings – Rose Comb White Dorkings – Golden Penciled Dorkings – Golden Spangled Hamburgs – Silver Penciled Hamburgs – Silver Spangled	901 902 903 904 905 906 907 908 909 910 911 912 913 914 915 916 917 918
Anconas – Mottled Belgian Bearded d'Anyers – Black Belgian Bearded d'Anyers – Blue Belgian Bearded d'Anyers – Cuckoo Belgian Bearded d'Anyers – Mille Fleur Belgian Bearded d'Anyers – Mottled Belgian Bearded d'Anyers – Mottled Belgian Bearded d'Anyers – Porcelain Belgian Bearded d'Anyers – Quail Belgian Bearded d'Anyers – Self Blue Belgian Bearded d'Anyers – White Dominiques Dorkings – Rose Comb White Dorkings – Black Dorkings – Golden Penciled Dorkings – Golden Spangled Hamburgs – Silver Penciled Hamburgs – Silver Spangled Hamburgs – Black Leghorns – Black Leghorns – Black	901 902 903 904 905 906 907 908 909 910 911 912 913 914 915 916 917
Anconas – Mottled Belgian Bearded d'Anyers – Black Belgian Bearded d'Anyers – Blue Belgian Bearded d'Anyers – Cuckoo Belgian Bearded d'Anyers – Mille Fleur Belgian Bearded d'Anyers – Mottled Belgian Bearded d'Anyers – Mottled Belgian Bearded d'Anyers – Porcelain Belgian Bearded d'Anyers – Quail Belgian Bearded d'Anyers – Quail Belgian Bearded d'Anyers – Self Blue Belgian Bearded d'Anyers – White Dominiques Dorkings – Rose Comb White Dorkings – Black Dorkings – Golden Penciled Dorkings – Golden Spangled Hamburgs – Silver Penciled Hamburgs – White Leghorns – Black Leghorns – Buff Leghorns – Dark Brown Leghorns – Light Brown	901 902 903 904 905 906 907 908 909 910 911 912 913 914 915 916 917 918 919
Anconas – Mottled Belgian Bearded d'Anyers – Black Belgian Bearded d'Anyers – Blue Belgian Bearded d'Anyers – Cuckoo Belgian Bearded d'Anyers – Mille Fleur Belgian Bearded d'Anyers – Mottled Belgian Bearded d'Anyers – Porcelain Belgian Bearded d'Anyers – Quail Belgian Bearded d'Anyers – Quail Belgian Bearded d'Anyers – Self Blue Belgian Bearded d'Anyers – White Dominiques Dorkings – Rose Comb White Dorkings –Black Dorkings – Golden Penciled Dorkings – Golden Spangled Hamburgs – Silver Penciled Hamburgs – Silver Spangled Leghorns – Black Leghorns – Buff Leghorns – Dark Brown Leghorns – Light Brown Leghorns – Silver	901 902 903 904 905 906 907 908 909 910 911 912 913 914 915 916 917 918 919 920
Anconas – Mottled Belgian Bearded d'Anyers – Black Belgian Bearded d'Anyers – Blue Belgian Bearded d'Anyers – Cuckoo Belgian Bearded d'Anyers – Mille Fleur Belgian Bearded d'Anyers – Mottled Belgian Bearded d'Anyers – Porcelain Belgian Bearded d'Anyers – Quail Belgian Bearded d'Anyers – Quail Belgian Bearded d'Anyers – Self Blue Belgian Bearded d'Anyers – White Dominiques Dorkings – Rose Comb White Dorkings –Black Dorkings –Golden Penciled Dorkings – Golden Spangled Hamburgs – Silver Penciled Hamburgs – Silver Spangled Hamburgs – Black Leghorns – Black Leghorns – Buff Leghorns – Buff Leghorns – Dark Brown Leghorns – Silver Leghorns – Silver Leghorns – Silver	901 902 903 904 905 906 907 908 909 910 911 912 913 914 915 916 917 918 919 920 921 922 923
Anconas – Mottled Belgian Bearded d'Anyers – Black Belgian Bearded d'Anyers – Blue Belgian Bearded d'Anyers – Cuckoo Belgian Bearded d'Anyers – Mille Fleur Belgian Bearded d'Anyers – Mottled Belgian Bearded d'Anyers – Mottled Belgian Bearded d'Anyers – Porcelain Belgian Bearded d'Anyers – Quail Belgian Bearded d'Anyers – Quail Belgian Bearded d'Anyers – Self Blue Belgian Bearded d'Anyers – White Dominiques Dorkings – Rose Comb White Dorkings –Black Dorkings –Golden Penciled Dorkings – Golden Spangled Hamburgs – Silver Penciled Hamburgs – Silver Spangled Hamburgs – White Leghorns – Black Leghorns – Black Leghorns – Buff Leghorns – Light Brown Leghorns – Silver Leghorns – Silver Leghorns – Silver Leghorns – Silver	901 902 903 904 905 906 907 908 909 910 911 912 913 914 915 916 917 918 919 920 921 922 923 924
Anconas – Mottled Belgian Bearded d'Anyers – Black Belgian Bearded d'Anyers – Blue Belgian Bearded d'Anyers – Cuckoo Belgian Bearded d'Anyers – Mille Fleur Belgian Bearded d'Anyers – Mottled Belgian Bearded d'Anyers – Porcelain Belgian Bearded d'Anyers – Quail Belgian Bearded d'Anyers – Quail Belgian Bearded d'Anyers – Self Blue Belgian Bearded d'Anyers – White Dominiques Dorkings – Rose Comb White Dorkings –Black Dorkings –Golden Penciled Dorkings – Golden Spangled Hamburgs – Silver Penciled Hamburgs – Silver Spangled Hamburgs – Black Leghorns – Black Leghorns – Buff Leghorns – Buff Leghorns – Dark Brown Leghorns – Silver Leghorns – Silver Leghorns – Silver	901 902 903 904 905 906 907 908 909 910 911 912 913 914 915 916 917 918 919 920 921 922 923

	007
Rhode Island Reds	927
Rhode Island Whites	928
Rosecombs – Black	929
Rosecombs – Blue Rosecombs – White	930 931
Seabrights – Golden	932
Seabrights – Silver	933
Wyandottes – Black	934
Wyandottes – Blue	935
Wyandottes – Blue Wyandottes – Buff	936
Wyandottes – Bluff Columbian	937
Wyandottes – Columbian	938
Wyandottes – Golden Laced	939
Wyandottes – Partridge Wyandottes – Silver Laced	940
Wyandottes – Silver Laced	941
Wyandottes – Silver Penciled	942
Wyandottes - White	943
All Other Clean Legged	Breed
Bantam Breeds	Code
(Classes 2345-2348) Ameraucanas - Black	1000
Ameraucanas - Blue	1000
Ameraucanas – Blue Wheaton	1001
Ameraucanas – Brown Red	1002
Ameraucanas – Buff	1003
Ameraucanas – Silver	1005
Ameraucanas – Wheaton	1006
Ameraucanas – Wheaton Ameraucanas – White	1007
Araucanas – Black	1008
Araucanas – Black Red	1009
Araucanas – Golden Duckwing	1010
Araucanas – Silver Duckwing Araucanas – White	1011
	1012
Buckeyes	1013
Chanteclers – Partridge	1014
Chanteclers – White	1015
Cornish – Black Cornish – Blue Laced Red	1016 1017
Cornish – Buff	1017
Cornish - Dark	1019
Cornish – Dark Cornish – Mottled	1020
Cornish – Spangled	1021
Cornish – White	1022
Cornish – White Laced Red	1023
Crevecoeurs – Black	1024
Cubalayas – Black	1025
Cubalayas – Black Breasted Red	1026
Cubalayas – White	1027
Houdans- Mottled	1028
Houdans- White	1029
La Fleche – Black	1030
Malays – Black Breasted Red	1031
Malays – Black Malays – Red Pyle	1032 1033
Malays – Red Pyle Malays – White	1033
Malays – Writte Malays – Spangled	1034
Malays – Spangled Malays – Wheaten (Female)	1035
	1030
Bearded Polish – Buff Laced Bearded Polish – Golden	1037
Bearded Polish – Silver	1039
Bearded Polish – White	1040
Non-Bearded Polish – Buff	1041
Laced Non-Bearded Polish – Golden	10/12
Non-Bearded Polish – Silver	1042 1043
Non-Bearded Polish – White	1043
Non-Bearded Polish – White Non-Bearded Polish – White	1044
Crested Black	
Crested Black Non-Bearded Polish – White Crested Blue	1046

	1
Shamos – Wheaton	1047
Shamos – Black	1048
Shamos – Dark	1049
Sicilian Buttercups	1050
Sumatras – Black	1051
Sumatras – Blue	1052
Yokohamas – White	1053
Yokohamas – Red Shouldered	1054
Feather Legged Bantam	Breed
Breeds (Classes 2349- 2352)	Code
Non-Bearded Booted – Black	1100
Non-Bearded Booted – Mille	1100
Fleur	1101
Non-Bearded Booted – Porcelain	1102
Non-Bearded Booted – Self Blue	1103
Non-Bearded Booted – White	1104
Bearded Belgian Bearded	1105
d'Uccle – Black	1100
Bearded Belgian Bearded	1106
d'Uccle – Golden Neck	
Bearded Belgian Bearded	1107
d'Uccle – Mille Fleur	
Bearded Belgian Bearded	1108
d'Uccle – Mottled	
Bearded Belgian Bearded	1109
d'Uccle – Porcelain	
Bearded Belgian Bearded	1110
d'Uccle – Self Blue	
Bearded Belgian Bearded d'Uccle –	1111
White	
Brahmas – Buff	1112
Brahmas – Dark Brahmas – Light	1113
	1114
Cochins – Barred	1115
Cochins – Birchen Cochins – Black	1116
	1117
Cochine Business Production	1118
Cochins – Brown Red	1119
Cochins - Buff	1120 1121
Cochins – Columbian Cochins – Golden Laced	1121
Cochins – Golden Laced Cochins – Mottled	1123
Cochins – Partridge	1123
Cochins – Red	1124
Cochins – Ked Cochins – Silver Laced	1126
Cochins – White	1127
Faverolles – Salmon	1128
Faverolles – White	1129
Frizzles – All Feather Legged	1130
Varieties	-120
Langshans –Black	1131
Langshans – White	1132
Langshans – Blue	1133
Bearded Silkies – Black	1134
Bearded Silkies – White	1135
Bearded Silkies – Blue	1136
Bearded Silkies – Buff	1137
	1138
Bearded Silkies – Gray Bearded Silkies – Partridge	1139
Non-Bearded Silkies – Black	1140
Non-Bearded Silkies – White	1141
Non-Bearded Silkies – Blue	1142
Non-Bearded Silkies – Buff	1143
Non-Bearded Silkies – Gray	1144
Non-Bearded Silkies – Partridge	1145
Sultans	1146
Non-Bearded Silkies – Gray Non-Bearded Silkies – Partridge	1144 1145
Building	1140

Patron Ads

Cheers from Lou, Rose & Frank! Good Luck Charlotte!!!!!!!!! Chestnut Ridge 4-Hers ROCK! Good luck Jake! Love, Mom & Dad Good Luck Colby Kaminsky! Rock it Kelsey! - Scarlette Tracey for President 2020! Best of luck at the fair Carly Hop, Luna, Hop! Way to go Lilly! - Mom Good luck! Jolene Campbell Hey Tracey, my foot's wet! Good luck Woodstock Equine 4H! Good luck Kelsey! - Lilly Good luck at the fair Kelsey Good luck Shelby Kaminsky! Thank you WEBMASTER! Gowgirl Up Sophia! -Mom BRAHA wishes KC, CM & GD luck! Dale & Jolene Campbell L.L.L. Forevahhhh! Good luck at the fair Jake! Kelsey good luck - Aunt Kathie Proud of you, Kelsey & Jake! Jake, good luck! - Aunt Kathie Go sweep the livestock isles! Wish you the BEST! - Ms. Fran Ride on, Smith Sisters - BRAHA Never stop showing, KC-JC-CM! Go Smith Sisters! From BRAHA Eyes up Carolyn! Kelsey, bring home the BLUES! You've got this Kelsey! -Sophia



St. Stephen's

Classical Christian Academy

Looking for an academically excellent education in a loving, Christian environment?

Come see if we're a good fit for your JK – 8th grader!





- Academically Rigorous
- Small Class Sizes
- Biblical Worldview
- Member of ACCS

Contact us to learn about our Open Houses or to set up a tour.

2275 LIBERTY ROAD * ELDERSBURG, MD 21784 * 410.795.1249 WWW.STSTEPHENSCLASSICAL.ORG



Animal Clinic of Whiteford





Afull-service animal hospital with experienced, friendly, informative and supportive staff, whose mission is to provide the highest standard of veterinary care for your pets.

2424 Whiteford Road, Suite 4 Whiteford, MD 21160

(410)452-5801

animalclinicofwhiteford@gmail.com or animalclinicofwhiteford.weebly.com



Good Luck at the Fair,
Jonathan!

DEPARTMENT 24 RABBITS and CAVIES SUPERINTENDENTS - JOHN & SARAH O'BRIEN and COURTNEY PLIESS

RABBITS

SPECIFIC RULES:

- 1. **Note: All entries are subject to Health Regulations for Livestock Exhibited in Maryland.** Exhibitors must comply with all General Rules and Regulations and all Livestock Department Rules and Regulations.
- 2. **A \$1.00 fee will be assessed for all rabbits and cavies entered.** Exhibitors will only receive premiums for up to 5 rabbits, no matter the total entries. These NON-REFUNDABLE FEES <u>MUST BE MAILED TO</u> Valerie Harlan by June 1st.
- 3. Exhibitor may enter more than one animal per class.
- 4. Exhibitors must complete a Self Certification of Rabbit Health Form prior to loading animals & present it upon arrival to the designated fair & show representatives.
- 5. Rabbits must arrive with an individual identification of each animal; tattoo.
- 6. All Exhibitors will carry their own animals to & from the show table. Exception: exhibitors showing another animal at this Fair, can ask a Baltimore County 4-Her to carry their animal. ABSOLUTELY NO ADULTS ARE TO CARRY ANIMALS.
- 7. There will be no interaction between the public and the animals at any time. This is for the safety of the animals as well as the public. NO SALE OR ADVERTISEMENT OF RABBITS PERMITTED.
- 8. Exhibitors must supply own feed and water in recognized animal containers. (Crocks, metal, or plastic containers that mount to the inside of the wire of the cage) No cans of any kind permitted.
- 9. Exhibitors must feed and water their animals daily and sign the Department sign-up sheet, after caring for their animals. If the exhibitor cannot comply, arrangements must be made with the Department Superintendents. Failure to do so will result in ½ of your premium per animal being withheld.
- 10. Rabbits received Wednesday from 3 to 6 pm. NO EXCEPTIONS!
- 11. Judging will take place Saturday at 10:00am. Show clothes are required and will consist of a white or hunter green polo type short sleeve shirt with a collar and pair of khaki slacks or Camp Style or Traditional Walking shorts no shorter than 3" above the knee.
- 12. Any animal showing signs of illness or disease will be refused entry. Decision of Superintendent is final.
- 13. <u>PET CLASS</u> will be judged according to condition of fur, general health, etc. **NO PEDIGREE ANIMALS** entitled to show in a normal breed will be accepted in the Pet Class.
- 14. **NEW for 2019** All rabbits used for hopping/agility MUST BE ENTERED in the hopping/agility class, even if they are already entered in the breed or pet class.
- 15. One substitution will be allowed at time of entry in same sex, breed, and class per exhibitor.
- 16. When entering your rabbits, all Exhibitors must sign up for the Rabbit Information Table two 1-hour time slots; limit of two exhibitors per time slot.
- 17. Exhibitors are not permitted to stay overnight in the Rabbit Dept.

Rosettes awarded to BOB & BOS of each breed. Awards will be given for Best in Show Rabbit, 1st and 2nd Reserve. Proposed Premium - \$5 participation per animal shown. **Maximum premiums paid per exhibitor: 5 rabbits** Meat Pen considered one animal for premium purposes.

RABBITS

SECTION A - BUCK SECTION B - DOE

Classes

Classes	
2401	JR aged Breed Class, MUST ENTER BREED FROM BELOW; if breed is not purebred, enter in Pet Class
2402	6/8 aged Breed Class
2403	SR aged Breed Class, MUST ENTER BREED FROM BELOW
2404	Pet Class, crossbred rabbits
2405	Meat Pen. 3 of any sex, not over 5 lbs. per rabbit, not over 10 weeks old. Champion and Reserve Champion must be sold at Livestock Auction. Other Meat Pens may be offered for auction at the discretion of exhibitor.

ONLINE ENTRIES—be prepared to type Breed Code — from dept list Tattoo # and Color

Breed Codes - MUST BE ENTERED ONLINE

- 1 American Chinchilla
- 2 American Fuzzy Lop (Not eligible for breed class 2402)
- 3 American
- 4 American Sable (Not eligible for breed class 2402)
- 5 Belgian Hare (Not eligible for breed class 2402)
- 6 Beveren
- 7 Britannia Petite (Not eligible for breed class 2402)
- 8 Californian
- 9 Champagne D'argent
- 10 Checkered Giant
- 11 Cinnamon
- 12 Cream D'argent
- 13 Dutch (Not eligible for breed class 2402)
- 14 Dwarf Hotot (*Not eligible for breed class 2402*)
- 15 English Angora (Not eligible for breed class 2402)
- 16 English Lop
- 17 English Spot (Not eligible for breed class 2402)
- 18 Flemish Giant
- 19 Florida White (*Not eligible for breed class 2402*)
- 20 French Angora (Not eligible for breed class 2402
- 21 French Lop
- 22 Giant Angora
- 23 Giant Chinchilla
- 24 Harlequin (Not eligible for breed class 2402)

- 25 Havana (Not eligible for breed class 2402)
- 26 Himalayan (Not eligible for breed class 2402)
- 27 Holland Lop (Not eligible for breed class 2402)
- 28 Hotot de Blanc
- 29 Jersey Wooly (Not eligible for breed class 2402)
- 30 Lilac (Not eligible for breed class 2402) 31 Lionhead
- 32 Mini Lop (Not eligible for breed class 2402)
- 33 Mini Rex (Not eligible for breed class 2402)
- 34 Netherland Dwarf (Not eligible for breed class 2402)
- 35 New Zealand
- 36 Palomino
- 37 Polish (Not eligible for breed class 2402)
- 38 Rex (Not eligible for breed class 2402)
- 39 Rhinelander (Not eligible for breed class 2402) 40 Satin Angora (Not eligible for breed class 2402) 41 Satin
- 42 Silver Fox
- 43 Silver (Not eligible for breed class 2402)
- 44 Silver Marten (Not eligible for breed class 2402) 45 Standard Chinchilla (Not eligible for breed class 2402)
- 46 Tan (Not eligible for breed class 2402)
- 47 Mini Satin (*Not eligible for breed class 2402*) 48 Thrianta (*Not eligible for breed class 2402*) 49 Any Other Recognized Breed

CAVIES

ONE DAY SHOW ON SATURDAY

SPECIFC RULES

- 1. Cavies entered on Friday from 4:00 6:00pm. No exceptions.
- 2. Exhibitor may enter more than one animal per class.
- 3. **A \$1.00 fee will be assessed for all cavies entered.** Exhibitors will only receive premiums for up to 5 cavies, no matter the total entries. These NON-REFUNDABLE FEES MUSTBEMAILEDTO Valerie Harlan by June 1st.
- 4. Exhibitors must complete a Self Certification of Rabbit Health Form prior to loading animals & present it upon arrival to the designated fair & show representatives.
- 5. Cavies judged on Saturday at 10:00am and released at 4:00pm Saturday afternoon. Entries arriving Saturday morning will not be entered.
- 6. Cavies do not need to be tagged in order to be shown.
- 7. Judging will take place Saturday at 10:00am. Show clothes are required and will consist of a white or hunter green polo type short sleeve shirt with a collar and pair of khaki slacks or Camp Style or Traditional Walking shorts no shorter than 3" above the knee.
- 8. All Exhibitors will carry their own animals to & from the show table. Exception: exhibitors showing another animal at this Fair, can ask a Baltimore County 4-Her to carry their animal. <u>ABSOLUTELY NO ADULTS ARE TO CARRY ANIMALS.</u>
- 9. Any animal showing signs of illness or disease will be refused entry. Decision of Superintendents will be final.
- 10. One substitution will be allowed at time of entry in same sex, breed, and class per exhibitor.
- 11. <u>PET CLASS</u> will be judged according to condition of fur, general health, etc. **NO PEDIGREE ANIMALS** entitled to show in a normal breed will be accepted in the Pet Class.
- 12. Cages are not provided for cavies. Exhibitor must provide their own cage. Aquariums will not be permitted.
- 13. Exhibitor must provide own food and water containers. Only recognized food and water containers will be allowed. No cans of any kind. Exhibitors must provide their own food and bedding.
- 14. Exhibitors are not permitted to stay in rabbit dept. overnight.
- 15. Rosettes will be given for BOB and BOS in each breed.

Proposed Premium - \$5 participation per animal shown Maximum premium paid per exhibitor: 5 cavies

CAVIES

SECTION C – BOAR SECTION D – SOW

MUST ENTER BREED FROM BELOW

Classes

Classes	
2406	Jr aged breed class, cavy under 4 months of age
2407	Intermediate aged breed class, cavy 4-6 months of age
2408	Senior aged breed class, cavy 6 months of age & over
2409	Pet class (crossbred cavies – no breed code)

Cavy Breed Codes

MUST BE ENTERED ONLINE

	112001 22 2	. ,	01(221(2
2410	Abyssinian	2417	Silkie
2411	Abyssinian Satin	2418	Silkie Satin
2412	American	2419	Teddy
2413	American Satin	2420	Teddy Satin
2414	Coronet	2421	Texel
2415	Peruvian	2422	White Crested
2416	Peruvian Satin		

SECTION E – Rabbit Showmanship/Written Test

SPECIFIC RULES

- 1. Entries accepted up to ½ hour before the contest with the superintendent.
- 2. The showmanship test will be given on Friday from 4:00 6:00pm.
- 3. Showmanship test may consist of a written test, identification of equipment, breeds, feed, quality assurance, and the showing of a rabbit amongst other things.

Classes

2423	Novice -1 st time	2425	Intermediate
2424	Junior	2426	Senior

SECTION F — Rabbit Hopping and Agility

SPECIFC RULES

- 1. NEW for 2019 All rabbits used for hopping/agility MUST BE ENTERED in the hopping/agility class, even if they are already entered in the breed or pet class.
- 2. RABBIT HOPPING WILL BE A NON-PREMIUM AWARDED EVENT. Ribbons only will be awarded.
- 3. Rabbit hopping will be held on Friday at 3:30pm.
- 4. Rabbits entered in the Basic Class are those that have been hopping for under 3 years. Rabbits entered in the Advanced Class are those that have been hopping for 3 years or more.

Classes

2427	Basic
2428	Advanced

DORIS & BOB KIRKLAND HERDSMAN AWARD

Exhibitors Automatically Entered

Award presented to the exhibitor who:

- 1. ensures cleanliness of their rabbits & cages.
- 2. exemplifies the 4-H spirit of "I'll be glad to."
- 3. ensures rabbits have water at all times
- 4. ensures rabbits have feed or hay at all times
- 5. ensure floor around their rabbit cages swept
- 6. displays courtesy and consideration to others as well as sportsman like conduct at all times

There will be different volunteers coming through the Rabbit Department several times each day from 10:00am - 10:00pm to check the condition of your cages.



Pony Parties for kids of all ages!

New Leaf Acres provides pony parties at reasonable rates in a family friendly environment. Enjoy the fresh country air while celebrating your birthday or other special occasion!

Pony Party Package Includes:

- Private use of the farm's facilities
- Ponyrides
- Petting zoo
- Hay bale climbing area
- Barnyard games
- Covered picnic area



Royal and Custom Packages:

- You can also enjoy all of the amenities from the basic package with a royal flair! Ponies come
 dressed as unicorns, kings, and queens and our hay bale climbing area converts to a castle.
- Available add on activities include Pony Education, Paint a Cow, and River Swimming!
- We are always happy to adapt to your own special theme! Contact us with your ideas.

Call (443) 864-0940 or email NewLeafAcres@gmail.com for pricing and more information!

Keplinger Repair Service Inc.

Our business was founded on the principle of providing repair and preventive maintenance services at a fair price. We have been serving fire and rescue departments in Virginia and eastern West Virginia since 1986. Today we operate a full service, 11,000

square foot, 7-bay repair facility along with four fully-equipped mobile service vehicles that allow us to service apparatus at the customer's site.



www.keplingerfire.com

Sheep/Tack/Displays released Saturday night 10:00 – 11:00pm & Sunday 9:00am to noon. No Sheep/Displays/Tack to be taken down/packed up/removed from building before 10:00pm Saturday (Includes decorations, tools, supplies, animals, etc.)

SHEEP EXHIBITORS MUST BE PRESENT SUNDAY morning by 9:00am to cleanup/fold/stack pens Then, sign out with Department Superintendent. EXHIBITORS who fail to comply and fail to sign out will FORFEIT PREMIUMS

SHEEP DEPARTMENTS – General Rules

- 1. Note: All entries are subject to Health Regulations for Livestock Exhibited in Maryland. Exhibitors must comply with all General Rules and Regulations and Livestock Department Rules and Regulations.
- 2. **Show Attire:** 4-H exhibitors must wear approved uniforms at all times while in show ring, as clearly stated in Rule #23 of the General Rules and Regulations.
- 3. Exhibitor must be present for check of health papers and registration.
- 4. All exhibits must be in place on Wednesday by 9:00pm..
 - Animal Exhibitors must have registration and health papers available at all times.
 - ALL REQUIRED EAR TAGS (farm tag, 4-H tag, RFID tag, scrapie tag) MUST BE IN PLACE PRIOR TO ARRIVAL AT THE FAIR GROUNDS. Animals without required tags upon arrival to the Fair Grounds will not be permitted on the grounds. In the event that any animal loses the tag prior to the Fair, the 4-H Extension Educator must be notified immediately.
 - All sheep are required to have appropriate scrapic identification (see rule #9).
- 5. All sheep will be mouthed.
- 6. An Exhibitor who wins Champion Fitting and Showing may thereafter only show in Champion of Champions Fitting and Showing class.
- 7. Animals are to be kept in their pens or designated area at all times except for show time or walking to the wash racks. Animals should never be walked in other areas of the barns or Fairgrounds. This is for the safety of both the General Public and the animal.
- 8. Shavings or straw are permitted. Bedding material must be supplied by the exhibitor. All pens must be cleaned before removal of animals from the Fairgrounds or premium money will be forfeited.
- 9. All sheep, regardless of age or sex, must be from flocks registered in the scrapic control program and so identified by a) USDA approved tags, b) a legible registration tattoo, or c) an approved premise tattoo, before going to a MD fair or show. In addition to general requirements for individual sheep, the entire flock must be inspected for the presence of contagious or infectious diseases by an accredited veterinarian.
- 10. The tail docking policy previously in effect will be voluntary. (Market Lambs properly docked will have a minimum tail length of .7 inches.) It is recommended that you follow this protocol to reduce the risk of a rectal prolapse. Success of the voluntary policy will be evaluated on a continual basis. Animals observed with a rectal prolapse will be removed from the fairgrounds.
- 11. Exhibitors are permitted to make two entries per class, regardless of breed, except market lambs, pairs and group classes.
- 12. All Breeding Sheep classes must meet the minimum criteria of 4 entries, or animals will be placed in the "Other Breeds" classes.
- 13. NO COMPANION ANIMALS ALLOWED. Only animals entered and being shown are permitted on the fairgrounds.
- 14. No Sale Or Advertisement Of Animals Permitted Except Through The Livestock Sale.
- 15. All sheep must be properly presented for show. Market lambs must be slick shorn PRIOR TO THEIR ARRIVAL at the fairgrounds. In addition, <u>no animals will be shorn once they</u> come on the premises, as a preventive measure against spread of infection from wool-borne disease organisms.

Proposed Premium - \$14 participation per animal shown \$5 1st in 4-H Club Group Classes

Best of luck, Kelsey!

I can't think of anyone better to have by my side on these 4H adventures!

> Love, Carolyn





Sheep/Tack/Displays released Saturday night 10:00 – 11:00pm & Sunday 9:00am to noon. No Sheep/Displays/Tack to be taken down/packed up/removed from building before 10:00pm Saturday (Includes decorations, tools, supplies, animals, etc.)

SHEEP EXHIBITORS MUST BE PRESENT SUNDAY morning by 9:00am to cleanup/fold/stack pens Then, sign out with Department Superintendent.

EXHIBITORS who fail to comply and fail to sign out will FORFEIT PREMIUMS

DEPARTMENT 25 MARKET LAMBS & BREEDING SHEEP SUPERINTENDENT - LISA WHEELER

SPECIFIC RULES:

- 1. All exhibitors must comply with Sheep Dept. General Rules. NOTE: rules #9 and #10.
- 2. A \$2.00 fee will be assessed for each animal entered. THESE NON-REFUNDABLE FEES MUST BE MAILED TO Valerie Harlan by June 1st. This fee is separate from the tagging fee assessed by the MD 4-H Program to purchase the animal ear tag.
- 3. All breeding sheep must be the bona fide property of the exhibitor and must have been owned and registered with the appropriate Breed Association in the name of the exhibitor by July 1 of current year. **Registration papers for each animal must be furnished and available anytime during the fair. Leased breeding sheep** must comply with Livestock Department General Rule #4. Sponsor must sign the section on Lessee Compliance in the Lease Agreement and a copy of the signed Lease Agreement MUST BE MAILED TO Valerie Harlan.
- 4. Breeding Sheep will be shown with Registration Papers only, by breed, or as non-registered sheep.
- 5. Name of the exhibitor as shown on the entry form must be identical to that shown on the Breed Association Registration Paper.
- 6. Substitutions: Exhibitors are permitted to substitute one animal for another in the same class but substitution must be within the same breed.
- 7. All exhibits must be in place on Wednesday by 9:00pm.
 - Animal Exhibitors must have registration and health papers available at all times.
 - ALL REQUIRED EAR TAGS (farm tag, 4-H tag, RFID tag, scrapie tag) MUST BE IN PLACE PRIOR TO ARRIVAL AT THE FAIR GROUNDS. Animals without required tags upon arrival to the Fair Grounds will not be permitted on the grounds. In the event that any animal loses the tag prior to the Fair, the 4-H Extension Educator must be notified immediately.
 - All sheep are required to have appropriate scrapic identification (see Sheep Dept. rule #9)
- 8. **Show Attire:** 4-H exhibitors must wear approved uniforms at all times while in show ring, as clearly stated in Rule #23 of the General Rules and Regulations.
- 9. Once sheep are checked in they may not be removed from the grounds during the Fair without the superintendent's permission.
- 10. No artificial coloring may be used on animals at any time.
- 11. Teeth requirements: Spring Lambs—All lamb teeth must be present. Fall Lambs—Yearling teeth may be present but must not be even with the lamb teeth at time of show. Yearling—Sheep may not have more than 4 permanent teeth showing at time of show.
- 12. All Market lambs must be the bona fide property of the exhibitor and been owned in the name of the exhibitor by May 1 of the current year. Market sheep and commercial sheep must be tagged with a MD 4-H Livestock tag prior to arrival at the Fair.
- 13. Market Lambs must be born no earlier than 1/1/2019. Market lambs may be ewes or wethers. All castrated lambs must be completely healed.
- 14. All market lambs must be completely slick shorn within 1 week of the start of the Fair. NO BUTT WOOL ALLOWED. No Artificial coloring is allowed. Lambs not meeting the criteria will not be weighed and will be disqualified from the show.
- 15. Sheep exhibited in a market class may not be exhibited in a breed class.
- 16. Only one entry per exhibitor in pair and group classes.
- 17. No sheep will be permitted in the ring unless properly cleaned and blocked.
- 18. All 1st & 2nd place Market Animals must be presented for selection of Grand & Reserve Grand Champions.
- 19. Grand Champion and Reserve Grand Champion must grade and be sold at the Livestock Sale. The animals must meet quality standards and will be graded by the Grading Committee.



- 20. All Sheep exhibitors who sell in the Livestock Sale must comply with the Livestock Sale rules. Only market sheep exhibited in the show may sell if they meet quality standards as determined by the Grading Committee.
- 21. Exhibitors may nominate up to 4 animals for market classes, however, an exhibitor may only show 2 animals per weight classes. Market lambs will be shown by weight classes, not by breed. Approximate weight classes determined after weights received.
- 22. Per Maryland Association of Agricultural Fairs and Shows and the MD Department of Agriculture, all market lambs must be slick-shorn **PRIOR TO ARRIVAL** at the fairgrounds. This is to decrease problems from Club Lamb Fungus. **No animals will be shorn once they come on the premises.**

ONLINE ENTRIES—be prepared to type

Animal Name Breed Sire/Dam Breed Registry # Scrapie Ear Tag# 4-H Ear Tag # for Market Lambs DOB – date of birth

Classes

SECTION K - MARKET LAMB CLASSES

2511	Market Lambs
2512	Pair of Market Lambs (shown
	individually in class 2511)

SECTION A - FITTING AND SHOWMANSHIP

Class

Classes

25100	Novice – 1 st year showing, any age
25101	Jr. Fitting and Showing
25201	Int. fitting and Showing
25301	Sr. Fitting and Showing

BREEDING SHEEP CLASSES

SECTION B - DORSET

SECTION C - HAMPSHIRE

SECTION D - MONTADALE

SECTION E - SHROPSHIRE

SECTION F - SOUTHDOWN

SECTION G - SUFFOLK

SECTION H - TUNIS

SECTION I - OTHER BREED

SECTION J - COMMERCIAL

Classes

2501	Yearling Ram, over 1 year of age but not over 2 years of age
2502	, ,
2503	Spring Ram, born after January 1, 2019
2504	Pair of Rams, either Fall or Spring (shown individually in classes 2502 or 2503)
2505	Yearling Ewe, over 1 year of age but not over 2 years of age
2506	Pair of Yearling Ewes, over 1 year of age but not over two years of age (shown individually in class 2505)
2507	Fall Ewe born Sept. 1 to December 31, 2018
2508	Spring Ewe, born after January 1, 2019
2509	Pair of Ewe Lambs, either Fall or Spring (shown individually in classes 2507 or 2508)
2510	Breeders Young Flock, Ram (any age), Yearling Ewe, Ewe (Spring or Fall)—Total 3 animals shown (shown individually in classes 2501 to 2508)
2514	Aged Ewe, Ewe 2 years old and older
1	

SECTION L - GROUP CLASS

4-H Club Group to consist of: 3 sheep — owned and exhibited by 3 different club members belonging to same 4-H club — sheep may be breeding or market sheep and do not have to be of the same breed.

HERDSMAN AWARD

COW PALACE BEEF, DAIRY, GOAT, SHEEP AND SWINE HERDSMAN AWARD Sponsored by the Warns Family Exhibitors automatically entered

Each category is worth 10 points each. Exhibitors' areas will be judged approximately 3 times per day unannounced, at any time of the day, by unbiased individuals as well as the Dept. Superintendents. The scores from each day will be totaled at the end of the fair and the winner will be announced. Exhibitor's name must be clearly identified to be judged.

Judging Criteria:

- 1. Cleanliness and care of Animal
- 2. Cleanliness of Bedding
- 3. Cleanliness of Feed/Tack Area & Central Aisle
- 4. Attractiveness of Exhibitor's assigned area
- 5. Breed Promotion / Educational Display
- 6. Assigned area and Display identified with exhibitor's name

Sheep/Tack/Displays released Saturday night 10:00 – 11:00pm & Sunday 9:00am to noon.

No Sheep/Displays/Tack to be taken down/packed up/removed from building before 10:00pm Saturday (Includes decorations, tools, supplies, animals, etc.)

ALL SHEEP EXHIBITORS MUST BE PRESENT SUNDAY morning by 9:00am to clean up and help fold/stack pens.

Then, sign out with Department Superintendent. EXHIBITORS who fail to comply with the above or fail to sign out will FORFEIT PREMIUMS

DEPARTMENT 26 - WOOL SHEEP SUPERINTENDENT - SARA ANI

SPECIFIC RULES

- 1. All exhibitors must comply with Sheep Dept. General Rules. NOTE: rules #9 and #10.
- 2. A \$2.00 fee will be assessed for each animal entered. THESE NON-REFUNDABLE FEES MUST BE MAILED TO Valerie Harlan by June 1st. This fee is separate from the tagging fee assessed by the MD 4-H Program to purchase the animal ear tag.
- 3. **Show Attire:** 4-H exhibitors must wear approved uniforms at all times while in show ring, as clearly stated in Rule #23 of the General Rules and Regulations.
- 4. All exhibits must be in place on Wednesday by 9:00pm.
 - Animal Exhibitors must have registration and health papers available at all times.
 - ALL REQUIRED EAR TAGS (farm tag, 4-H tag, RFID tag, scrapie tag) MUST BE IN PLACE PRIOR TO ARRIVAL AT THE FAIR GROUNDS. Animals without required tags upon arrival to the Fair Grounds will not be permitted on the grounds. In the event that any animal loses the tag prior to the Fair, the 4-H Extension Educator must be notified immediately.
 - All sheep are required to have appropriate scrapie identification (see Sheep Dept. rule #9)
- 5. All purebred wool sheep must be the bona fide property of the exhibitor and must have been owned and registered with the appropriate breed associations in the name of the exhibitor by July 1 of the current year. (Sheep registered with the Natural Colored Wool Growers Association will be included in this category.) **Leased breeding sheep** must comply with Livestock Department General Rule #4. The Sponsor must sign the section on Lessee Compliance in the Lease Agreement and a copy of the signed Lease Agreement MUST BE MAILED TO Valerie Harlan.
- 6. All crossbred or commercial wool sheep must be the bona fide property of the exhibitor and have been registered with the 4-H office by May 1 and ear tagged with an official 4-H ear tag.

- 7. Wool sheep will be judged 60% on wool and 40% on confirmation. Sheep entered in the Natural Colored Wool classes must have 35% colored fleece.
- 8. Purebred and crossbred or commercial wool sheep will compete in the same classes determined by wool grade.
 - a. <u>Fine Wool</u> fleeces with counts of 60's and above.
 Examples: Merino, Ramboullet,
 Targhee, Crosses
 - b. Medium Wool fleeces with counts of 58's & 50's. Examples: Corriadale, Montadale, Tunnis, Crosses
 - Long Wool fleeces with counts of 48's to 44's Examples: Romney, Border Leister, Lincoln, Cotswold, Crosses
 - d. <u>Course Wool</u> fleeces with counts of 40's and below. Examples: Karakul, Scottish Blackface, Crosses

ONLINE ENTRIES—be prepared to type
Animal Name
4-H Ear Tag # Sire/Dam
Farm Tag #

Breed Registration #
Scrapie Ear Tag #

SECTION A - FITTING & SHOWING

			BECIL	O11 A - 1	TITING & SHOWING
Clas	sses				
1 st \	ΥR	JR	INT	SR	
26101	26	201	26301	26401	Fitting and Showing

NATURAL COLORED WOOL SHOW

SECTION B – FINE WOOL GRADE SECTION C – MEDIUM WOOL GRADE SECTION D – LONG WOOL GRADE

SECTION E - COURSE WOOL GRADE

Classes

2601	Yearling ram – ram under 2 years			
2602	Ram lamb			
2603	Pair of ram lambs (shown individually in class 2601 or 2602)			
2604	Aged ewe – ewe over 2 years			
2605	Yearling ewe – ewe under 2 years			
2606	Pair of yearling ewes (shown individually in class 2605)			
2607	Ewe Lamb			
2608	Pair of ewe lambs (shown individually in class 2607)			

WHITE WOOL SHOW

SECTION F – FINE WOOL GRADE SECTION G – MEDIUM WOOL GRADE SECTION H – LONG WOOL GRADE SECTION I – COURSE WOOL GRADE

Classes

2609	Yearling ram – ram under 2 years			
2610	Ram lamb			
2611	Pair of ram lambs (shown individually in class 2609 or 2610)			
2612	Aged ewe – ewe over 2 years			
2613	Yearling ewe – ewe under 2 years			
2614	Pair of yearling ewes (shown individually in class 2613)			
2615	Ewe Lamb			
2616	Pair of ewe lambs (shown individually in class 2615)			

SECTION J - WOOL SHOW GROUP CLASSES

Classes

Classes				
2617	Young purebred flock, to consist of 1 ram, yearling or lamb, 1 ewe, aged or yearling – 1 ewe lamb – white or natural colored, all owned by one exhibitor. (All shown individually)			
2618	4-H Club group, to consist of 3 sheep, white or natural colored, owned and exhibited by 3 different club members belonging to the same 4-H club.			

Swine/Tack/Displays released Saturday night 10:00 – 11:00pm & Sunday 9:00am to noon. No Swine/Displays/Tack to be taken down/packed up/removed from building before 10:00pm Saturday (Includes decorations, tools, supplies, animals, etc.)

SWINE EXHIBITORS MUST BE PRESENT SUNDAY morning by 9:00am to cleanup/fold/stack pens Then, sign out with Department Superintendent.

EXHIBITORS who fail to comply with the above or fail to sign out will FORFEIT PREMIUMS

NOTE: Exhibitors must provide a Fan for swine pen(s) during the Fair to help ensure sufficient air circulation for the health of the swine

DEPARTMENT 27 - SWINE SUPERINTENDENTS – BUD STROHMER and BRENDA STROHMER

SPECIFIC RULES:

- 1. **Note: All entries are subject to Health Regulations for Livestock Exhibited in Maryland.** Exhibitors must comply with all General Rules and Regulations and all Livestock Department Rules and Regulations.
- 2. A \$2.00 fee will be assessed for each animal entered. THESE NON-REFUNDABLE FEES MUST BE MAILED TO Valerie Harlan by June 1st. This fee is separate from the tagging fee assessed by the MD 4-H Program to purchase the animal ear tag.
- 3. All purebred breeding swine must be the bona fide property of the exhibitor and must have been owned and registered with the appropriate Breed Association in the name of the exhibitor by July 1 of the current year. **Leased breeding swine** must comply with Livestock Dept General Rule #4. The Sponsor must sign the section on Lessee Compliance in the Lease Agreement and a copy of the signed Lease Agreement MUST BE MAILED TO Valerie Harlan.
- 4. All exhibits must be in place on Thursday by 10:00am.
 - Animal Exhibitors must have registration and health papers available at all times.
 - ALL REQUIRED EAR TAGS (farm tag, 4-H tag, RFID tag, scrapie tag) MUST BE IN PLACE PRIOR TO ARRIVAL AT

THE FAIR GROUNDS. Animals without required tags upon arrival to the Fair Grounds will not be permitted on the grounds. In the event that any animal loses the tag prior to the Fair, the 4-H Extension Educator must be notified immediately.

- In addition, all Swine (registered or commercial) must have the US official RFID tag via the producer or vet as required by MDA. **NO NON-RFID TAGS WILL BE ACCEPTED.**
- 5. Exhibitor must be present for check of health papers and registration papers.
- 6. **Show Attire:** 4-H exhibitors must wear approved uniforms at all times while in show ring, as clearly stated in Rule #23 of the General Rules and Regulations.
- 7. Market Hogs must be born no earlier than Jan 1 of current year.
- 8. All market swine must be the bona fide property of the exhibitor and must be owned and registered with the County Extension Office by May 1 of the current year.
- 9. Market hogs must meet the minimum weight of 200 lbs and the maximum weight of 275 lbs to qualify for **Champion classes.**
- 10. Market classes will be divided by breed and weight. There must be at least 5 of the same breed, or the animal will be placed in Other Breeds. **To be eligible as a purebred, registration papers MUST be presented at weigh in.**
- 11. Exhibitors may nominate up to 4 market swine in Section B, however, an exhibitor may only show 3 animals per weight class. Approximate weight classes will be determined after all weights are received.
- 12. All 1st & 2nd place Market Animals must be presented for selection of Grand & Reserve Grand Champions.
- 13. Grand Champion and Reserve Grand Champion must grade and be sold at the Livestock Sale. Animals must meet quality standards and will be graded by the Grading Committee.
- 14. All Swine exhibitors who sell in the Livestock Sale must comply with the Livestock Sale rules. Only market swine exhibited in the show may sell if they meet quality standards as determined by the Grading Committee.
- 15. Market swine may be gilts or barrows. Barrows must be completely healed.
- 16. Gilts exhibited in a market class may not be exhibited in a breed class. All swine must display proper identification tags or ear notches. Tags must be in place on all swine upon arrival. Animals are to be kept in their pens or designated areas at all times. Animals should never be walked in other areas of the barns or Fairgrounds. This is for the safety of both the General Public and the Animal
- 17. Animals are to be kept in their pens or designated areas at all times. Animals should never be walked in other areas of the barns or Fairgrounds. This is for the safety of both the General Public and the Animal
- 18. An exhibitor who wins Champion Fitting and Showing may thereafter only show in the Champion of Champions Fitting and Showing class

Proposed Premium - \$14 participation per animal shown

All Market must be in place on Thursday by 10:00am.

SECTION A - FITTING AND SHOWMANSHIP

2701 Novice – 1 st year showing, any age		
2702	Jr. Fitting and Showing	
2703	Int. fitting and Showing	
2704	Sr. Fitting and Showing	

ONLINE ENTRIES—be prepared to type
Animal Name 4-H Ear Tag #
Sire/Dam Farm Tag #
Breed Registration # DOB – date

SECTION B - MARKET SWINE *See Rule #11

2709	Berkshire Market Swine		
2710	Chester White Market Swine		
2711	Duroc Market Swine		
2712	Hampshire Market Swine		
2713	Landrace Market Swine		
2714	Poland China Market Swine		
2715	Spotted Market Swine		
2716	Yorkshire Market Swine		
2717	Other Breeds Market Swine		
2718	Crossbred Market Swine		

LOCALLY RAISED ALL NATURAL MEATS



OUR PRODUCTS

Pasture Raised Grain Finished Angus Beef

All Natural Pork

Non-GMO Fed Goat

Free Range Non-GMO Fed Chicken

Raw Meats for Dogs

Farm Fresh Eggs

WE OFFER ALL NATURAL MEATS THAT ARE BORN AND RAISED OUR FAMILY FARM.

WE TAKE PRIDE IN GIVING YOU THE BEST MEATS AROUND FOR OVER 90 YEARS

PROUDLY FROM OUR GATES TO YOUR PLATES

Strohmer's Farm
3501 Hernwood Rd, Woodstock MD 21163
410-922-5060
www.strohmersfarm.com

GOOD LUCK AT THE FAIR!

DEPARTMENT 28 – HORSE AND PONY SHOW CARRIE O'MEARA SUPERINTENDENT SHANNON FIEDLER and YANETT FIEDLER - Co-SUPERINTENDENTS

Important Note-Again for the 2019 show, we are combining the English and Western Show into a single show where riders can "pick their tack", meaning they may show in English or Western tack with the corresponding attire. All tack must still abide by the rules of the Maryland 4-H Horse and Pony Rule Book. We will evaluate the entries and determine if it is necessary to split the divisions by age to ensure a safe and fair show.

We will reevaluate the show structure and class list again prior to the 2020 fair to see if there are enough entries and if there is an interest from the exhibitors to go back to a more traditional show layout.

If you have questions about the new format, contact Carrie O'Meara at <u>carolineomeara04@gmail.com</u> or 410-961-3041.

Part 1: 4-Her Eligibility

- 1. This show is NOT a qualifier for State Fair. See your Club Leader for State Fair entry rules.
- 2. This show is open ONLY to 4-H members who:
 - Are enrolled and a member in good standing of a Baltimore County 4-H Club.
 - Are enrolled by May 1 of the current year, in either:
 - ☐ The Horse and Pony Project (must own or lease the horse)
 - ☐ The Horse Lover's Project (doesn't own or lease the horse)
 - Have a pony card (owned or leased), lease agreement (leased) on file with the Baltimore County 4-H Office by June 1st. THERE WILL BE NO EXCEPTIONS THIS YEAR.
 - Have completed appropriate Horsemanship Standards/Performance levels. Contact the Baltimore County 4-H Office for details.
 - Have ridden in at least one show with their project animal.
- 3. Supervision: each child must have a parent/guardian, or designated UME volunteer chaperone on site at all times. If the parent/guardian leaves, they must designate and alert a UME volunteer that will be responsible for their child. ALL parents must remain accessible at all times when they are away from the Fairgrounds in the event of an emergency.
- 4. Exhibitors are required to attend the ethics meeting held by the County 4-H Office prior to the fair.
- 5. Therapeutic Riding is only for riders who ride in an approved Therapeutic Riding Program. Exhibitors must be accompanied by program-approved handlers.

Part 2: Project Animal

Note: all entries are subject to Health Regulations for Livestock Exhibited in Maryland.

- 1. A negative coggins must be provided at check in. PLEASE NOTE- Even if you mail in your coggins, you will need to have a coggins available when your animal arrives at the fairgrounds-even if you are not hauling your own animal.
- 2. All horse exhibitors must complete a Self Certification of Horse Health Form prior to loading animals and shall present it upon request to the designated fair and show representative.
- 3. In the event that a project animal becomes un-usable prior to the fair, PLEASE contact Carrie O'Meara AS SOON AS POSSIBLE to discuss possible arrangements on a case-by-case basis. Substitutions are not guaranteed.
- 4. No Stallions over one year old are allowed on the grounds.
- 5. No companion animals are allowed on the grounds, unless they are a mare for an entry in a young animal class.

Part 3: Sharing of animals:

- 1. Only immediate family (siblings, aunts, uncles, nieces, nephews, step and half siblings) may share project animals that are owned or leased in non-horse lover divisions.
- 2. Any questions should be directed to Carrie O'Meara as early as possible, PRIOR TO REGISTRATION

Part 4: Entries

- 1. Each class cost \$2.00 each. THESE NON-REFUNDABLE FEES MUST BE MAILED TO Valerie Harlan by June 1st.
- 2. Exhibitors may only enter one animal per class
- 3. Cross Entering: Exhibitors in Walk Trot Jog may not enter any other riding divisions, even on a different animal.

Part 5: General Rules

- 1. This show is governed by the MD 4-H Horse and Pony Rule Book, 4H226. If there is a clarification needed that the 4-H rule Book doesn't cover, then the AQHA Rule Book will be consulted. Please see the show superintendent if you need to consult a rulebook during the show. Note, fence heights are not rules and will be set at a level appropriate for county fair competition.
- 2. Only designated individuals are allowed in the ring.
- 3. The Judge or Superintendent may dismiss any entry that they feel is out of control or a danger.
- 4. Classes may be combined, divided or eliminated at the discretion of show officials. All under saddle classes must have 3 entries to fill a class.
- 5. Tie Breaking: In the event of a tie, a coin toss will be held.
- 6. Questions about placings or points: all questions should be directed to one of the superintendents. Only show management can direct questions to the scorekeeper.
- 7. Neither the Baltimore County 4-H Fair Association nor its show staff will be responsible for damages or injury to horses, riders, spectators or equipment.
 - 8. Exhibitors are responsible for feed and bedding. Stalls must be stripped and checked out prior to leaving the fairgrounds.
- 9. See fair schedule for stall availability schedule. If you have a conflict, please contact Carrie O'Meara.
- 10. Any complaints or concerns must be addressed to one of the Superintendents. Protests must be accompanied by a \$100 check. The fee will be returned if the decision is in favor of the complainant. The decision of the Fair Board will be final.

Division Specific Rules:

1. UME volunteer Adult assistance is allowed entering and exiting the ring for speed classes.

PROPOSED PREMIUM: \$16 per animal. May be withheld by show officials for rules violations, such as leaving dirty stalls.

(Classes below are listed by division, NOT in the order that they will be run in. Halter will go first, followed by flat classes, starting with Walk/Trot then Jumping classes will be run after lunch.)

Classes Walk Trot/Jog

2801	Walk		
2802	Walk Trot/Jog Equitation		
2803	Walk Trot/Jog Command		
2804	Walk Trot/Combination (split class with		
work on the rail and then a single 12"			
	Jump)		

Therapeutic Riding Classes to be determined by the ability of participants

2811	Therapeutic Riding
2812	Costume

Classes Walk Trot/Jog Canter/Lope

2805	Walk Trot Canter Hack
2806	Walk Trot Canter Equitation
2807	Walk Trot Canter Command
2808	Walk Trot Canter Combination (split class with work on the rail and then a single 18" Jump

Classes	Trail Class - Mini Horse
2809	Miniature Horse – Obstacle Course
2810	Miniature Horse – Over Fence

Classe	s Games		
2813	Barrels		
2814	Mini Horse Barrels		
2815	Plug		
2816	Mini Horse Plug		
2817	Poles		
2818	Mini Horse Poles		

DEPARTMENT 30 - CATS SUPERINTENDENTS – KEVIN and JILL FRICK

SPECIFIC RULES:

- Exhibitors must comply with all General Rules & Regulations and all Cat Department Specific Rules.
- To participate in the 4-H Cat Show, a member must be enrolled in the Cat Project by May 1 of the current year.
- 3. Cats must be owned and cared for by the 4-H member.
- 4. Cats under 4 months of age on day of show may not compete.
- All cats must be currently immunized against Rabies & Distemper, as of June 1st of the current year, and <u>NOT</u> be renewed between June 1 and the date of the Show.
- SEND COPY OF PROOF OF ALL SHOTS TO Valerie
 Harlan. Proof can be Rabies or Health Certificate, Shot Record or
 Pharmaceutical Receipt. ENTRIES NOT ACCEPTED WITHOUT
 PROOF OF SHOTS
- All Cats must be licensed for the current license year. Proof must be sent to Valerie Harlan. A copy of your 2018 licensing is acceptable at the time of entry. Record of your 2019 license will be required on the day of the show. ENTRIES WILL NOT BE ACCEPTED WITHOUT PROOF.
- There will be no limit to number of animals entered, however, participation will be paid for maximum of 5 cats per exhibitor.
- All cats must come to Fair in appropriate carriers (no "in-arm" cats). Carriers must be kept under tables during show.
- 10. All animals must be in place by 9:00am on Saturday.
- 11. Animals are to be kept in their cages at all times except during judging. This is for the safety of both the General Public and the animal. Cats may be taken home after the Cat Show is completed.
- 12. Exhibitors must supply own food and water containers, food, litter pans and litter, fans, ice packs, cage mat, toys, and extension cords.
- 13. Exhibitors must feed & water their own cats. If you cannot do this, arrangements must be made with the Department Superintendent. FAILURE TO DO SO WILL RESULT IN ½ OF YOUR PREMIUM PER ANIMAL BEING WITHHELD.
- 14. All exhibitors will be expected to keep their cages clean and neat at all times. Cats must be kept cool and comfortable at all times. Each exhibitor must supply a fan for their cat.
- 15. C.F.A. rules will be used as a guide for judging.
- 16. JUDGE MAY DISMISS ANY CAT & EXHIBITOR WHEN HE/SHE FEELS THE CAT IS NOT UNDER CONTROL OR MAY THREATEN THE SAFETY OF OTHERS.
- Any animal showing signs of illness or disease will be refused entry. Decision of the Dept. Superintendent is final.
- 18. All Exhibitors will be required to help clean up and dismantle cages, tables, chairs, decorations, resource area, show area, etc., on Sunday after exhibits released, no exceptions.
- 19. Show attire 4-H T-shirts (Green, Khaki, Navy or White). Khaki, Green, Navy or Black slacks or skirts, culottes, split skirt, or Camp Style or Traditional walking shorts no shorter than 3" above knee. NO TANK TOPS. Neatness counts.
- 20. Exhibitor is not required to show his or her own entered cat. The 4-H Substitute must be appropriately dressed and advanced notice must be given to the Superintendent.
- 21. Good Sportsmanship will be expected of all exhibitors.
- 22. Time will be given to each exhibitor who would like to do an informal cat demonstration after the awarding of best cat/cats in show. This will enable the exhibitor to have a project completion for their record book.

Premium: \$5 participation per cage decorated Proposed Premium: \$5 participation per cat shown Proposed Premium: \$2 informal Cat demonstration

ONLINE ENTRIES

be prepared to type
Animal Name
Breed
DOB – date of birth
Current Rabies Tag #

SECTION A - CAGE DECORATION

Cage Decoration Rules

- Cages may be decorated any time after tables, cages and numbers have been put in place, Decorations must be completed by 2:00pm on Thursday.
- Judging will take place at 6:00pm on Thursday. Ribbons must remain on cage until Sunday after exhibit release and cleanup begins.
- 3. Cage size 45"W x 21"D X 24"H. Both doors in front of cages must be accessible. All decorations must be appropriately vented, due to July heat.
- Decorations will be judged on neatness, imagination, creativity, construction, overall aesthetic value and safety for the cat.
- You must have a cat entered in the fair cat show to enter a decorated cage that must be safe for the cat. Cat will remain in the cage for cat show.

Classes

JR	INT	SR	
3001	3002	3003	Cage Decoration

SECTION B - PUREBRED

Purebred Rules

- Any breed accepted by the C.F.A. will be accepted. Specify breed, color and variety if known. Breeds will be broken down into judging subdepartments according to number of entries.
- Specify whether spayed/neutered, or not. There will be sub- departments for each.

Classes

JR SR

3004 3007 7		Tom Cat (Male)	
3005	3008	Queen (Female)	
13006 13009 1 *		Open - Champion Cats from any previous Baltimore County 4-H Fair only (Male & Female)	

SECTION C - HOUSEHOLD (MIXED BREEDS)

Household (Mixed Breeds) Rules

- 1. Cats must be spayed or neutered; proof must be MAILED TO Valerie Harlan with Proof of Shots, Rule #7.
- Cats will be divided into sub-departments according to coat length, color, and eye color on the day of the show. MAIL THIS information to Valerie Harlan with Proof of Shots, Rule #7.

Classes

JR SR

3010	3013	Tom Cat (Male)		
3011	3014	Queen (Female)		
3012 3015		Open – Champion Cats from any previous Baltimore County 4-H Fair only (Male & Ferr		

SECTION D – INFORMAL CAT DEMONSTRATION

C1	ass	

CIGOS	Ciass						
3016	Informal Cat Demonstration						

DEPARTMENT 31 – DOGS SUPERINTENDENTS – MELISSA BREIDENSTEIN, JACKIE LEVIN and KATHY BURGESON

SPECIFIC RULES FOR OBEDIENCE AND FITTING AND SHOWING

- 1. **Note: All entries are subject to Health Regulations for Livestock Exhibited in Maryland.** Exhibitors must comply with all General Rules and Regulations and all Dog Department Specific Rules.
- 2. To participate in the 4-H Dog Show, a member must be enrolled in the Dog Project by May 1 of the current year.
- 3. Neat appropriate attire must be worn. Note: Clothing will be judged during Obedience & Fitting & Showing. Boys- Black, Khaki, Navy or Green Slacks or Camp Style or Traditional Walking shorts no shorter than 3" above the knee. White, Tan, Green or Navy Long Sleeve or Short Sleeve Dress Shirt or Polo Shirt. (Appropriate Tie/Dress Shirt.) Note: Rubber soled, closed shoes must be worn. Girls-Black, Khaki, Navy or Green Slacks, Skirt, Culottes, Split Skirt, or Camp style or Traditional walking style shorts no shorter than 3" above the knee. White, Tan, Green or Navy Dress Blouse or Polo - Long Sleeve, Short Sleeve,
 - Sleeveless, but NO TANK TOPS. Note: Rubber soled, closed shoes must be worn.
- 4. All dogs must be currently immunized against Rabies, Parvo and Distemper as of June 1st of the current year. MAIL PROOF OF SHOTS to Valerie Harlan. Proof of shots is any one of the following: Rabies Certificate, Health Certificate, Shot Record or Pharmaceutical Receipt. **ENTRIES NOT ACCEPTED WITHOUT PROOF OF SHOTS.**
- 5. All Dogs must be licensed for the current year. MAIL COPY OF LICENSE to Valerie Harlan. **ENTRIES NOT ACCEPTED WITHOUT PROOF OF LICENSE.**
- 6. Dogs must have been trained by the 4-H member. A dog may be borrowed from a family member or neighbor. All dogs, owners and handlers should be registered in the 4-H office by May 1 of current year.
- 7. All dog show participants must have some type of dog training classes-either 4-H or otherwise and proof thereof. If the participant does not attend training classes, this must be approved by the dog show superintendents prior to June 1st. The participant must have knowledge of and practice all of the required patterns and skills in order to participate in the 4-H dog show.
- 8. Dogs must be groomed by the 4-H member. In those breeds where specified stripping or clipping is required for AKC competition, adult or professional assistance is permitted. No artificial preparations may be left on the dog.
- 9. Exhibitors and their dogs may not practice in the Dog show area, including the Show Ring, prior to the dog show. On the day of the dog show practice is permitted ONLY in the designated practice area.
- 10. During the dog show dogs are not permitted in other animal areas. Only dogs entered in the dog show are permitted in the dog area. After completion of class(es) dogs may be excused. After completion of dog show all dogs must be removed from Fairgrounds. **Reminder!!** All participants and parents are required to help set up and tear down the ring after all classes are completed. (Both obedience and fitting and showing rings).
- 11. Dogs must be six months of age in order to compete.
- 12. Mixed breed or unregistered purebreds may be entered in the show.
- 13. Female dogs in season may not compete in any obedience class and may not be in the building prior to fitting and showing classes.
- 14. AKC rules will be used ONLY AS A GUIDE in the judging.
- 15. Classes will be determined as: Junior 8-10 years old, Intermediate 11-13 years old, Senior 14-18 years old, as of January 1st of the current year.
- 16. The judge may excuse from the ring any Dog or Handler who willfully interferes with another Handler or Dog, or abuses their Dog in or out of the ring; or any Dog that cannot be controlled or is obviously ill or lame.
- 17. The judge and superintendents have the right to remove any participant or parent that shows unsportsmanlike conduct during the show.
- 18. Good sportsmanship will be expected of all exhibitors and spectators. Proposed Premium: \$5 participation per animal shown

OBEDIENCE RULES

 Only properly fitted plain buckle or slip collars are acceptable. NO PINCH COLLARS.

Exercise:

- All Baltimore County 4-H Obedience show participants must provide a
 written statement, signed by their obedience
 trainer, that they have completed a training course or be
 evaluated by a trainer prior to the 4-H county show.
- Beginner Classes are exclusively for 1st time exhibitors, who have begun training their dog after January 1st of the current year.
- 4. Any dog who has won an obedience class in a previous 4-H show in which there were two (2) or more dogs in the class, must go up in class in succeeding years, except Utility winners may continue to compete in Utility in succeeding years.
- Any dog having competed in an AKC show in the Pre Novice/Novice class may not compete in the 4-H Beginner Nofice class.
- Dogs having competed in an AKC show in the Utility class must show in Pre Utility/Utility class.
- Any dog holding an AKC CD degree may compete in the 4-H Graduate Novice or Pre Utility/Utility Classes ONLY.
- Any dog holding an AKC CDX or Utility degree or won the Pre Utility class at a previous 4-H show, may only compete in the 4-H Utility class

SECTION A – BEGINNER NOVICE (formerly Sub Novice A)

Exercise:

- Heel on Leash show whether dog has learned to watch its handler and adjust its pace to stay with the handler.
- Figure Eight. same as Heel on Leash but done in a Figure Eight pattern
- Sit for Exam is of great benefit when the dog needs hands- on care by a veterinarian.
- Sit Stay allows the handler to have control of the dog when visitors come to the home
- Recall provides the handler with the ability to call the dog and get an
 immediate response at all times.

Classes

JR	INT	SR	
31101	31201	31301	Beginner Obedience

Exercise:

SECTION B – PRE-NOVICE (formerly Sub Novice B)

Exercise:

- Heel on Leash show whether dog has learned to watch its handler and adjust its pace to stay with the handler.
- Stand for Examination is of great benefit when the dog needs handson care by a veterinarian.
- **Heel Free** done off leash.
- Recall provides the handler with the ability to call the dog and get an immediate response at all times.
- Stay-Sit or Down Handler Walk Around the Ring allows the handler to have control of the dog when visitors come to the home

Classes

JR	INT	SR	
31102	31202	31302	Pre-Novice Obedience

ONLINE ENTRIES—be prepared to type

Animal Name
Breed
Male or Female
DOB – date of birth Current
Rabies Tag #

SECTION C - NOVICE

- Heel on Leash and Figure Eight show whether the dog has learned to watch its handler and adjust its pace to stay with the handler
- Heel Free done off leash.
- Stand for Examination is of great benefit when the dog needs hands-on care by a veterinarian.
- Recall provides the handler with the ability to call the dog and get an
 immediate response at all times.
- Long Sit (1 minute) allows the handler to have control of the dog when visitors come to the home.
- Long Down (3 minutes) dog must remain in down position.

Classes

JR	INT	SR	
31103	31203	31303	Novice Obedience

SECTION D - GRADUATE NOVICE

Exercise:

- Heel on Leash and Figure Eight (off leash) show whether the dog has learned to watch its handler and adjust its pace to stay with the handler.
- Drop on Recall can be a lifesaving command for a dog, since it gives handler control in potentially dangerous situations
- Dumbbell Recall this exercise is performed like Novice Recall but with the dog holding a dumbbell.
- Recall Over High Jump.
- Recall Over Broad Jump.
- Long Down (3 minutes) dog must remain in down position.

Classes

JR INT SR

31104 31204 31304 Graduate Novice Obedience

SECTION E - GRADUATE OPEN (new)

- Signal Exercise shows the dog's ability to understand and correctly respond to the handler's signal to stand, stay, down, sit and come. No voice commands are given; only hand signals are allowed.
- Scent Discrimination shows the dog's ability to find the handler's scent among a pile of articles.
- Directed Retrieve proves the dog's ability to follow a directional signal to retrieve a glove and promptly return it to the handler.
- Moving Stand and Examination the dog must heel, stand and stay as the handler moves away. The dog must stay and accept an examination by the judge and return to the handler on command.
- Go Out show the ability to send the dog away and stop as directed.
- Directed Jumping the dog must go away from the handler, turn and sit.
 Then, the dog must clear whichever jump its handler indicates and promptly return to the handler.

Classes

JR	INT	SR	
31105	31205	31305	Graduate Open Obedience

Exercise:

SECTION F - PRE-OPEN (new)

Exercise:

- **Heel Free and Figure Eight** Same as Novice, but off leash.
- Drop on Recall can be a lifesaving command for a dog, since it gives the handler control in potentially dangerous situations.
- Retrieve on Flat
- Retrieve Over High Jump
- Broad Jump

Classes

JR	INT	SR	
31106	31206	31306	Pre-Open Obedience

SECTION I – UTILITY - As Needed

- Signal Exercise shows the dog's ability to understand and correctly respond to handler's signal to stand, stay, down, sit and come. No voice commands are given; only hand signals are allowed.
- Scent Discrimination shows the dog's ability to find the handler's scent among a pile of articles.
- Directed Retrieve proves dog's ability to follow a directional signal to retrieve a glove and promptly return it to the handler.
- Moving Stand and Examination dog must heel, stand and stay as the handler moves away. Dog must stay and accept an examination by judge and return to the handler on command.
- Directed Jumping the dog must go away from the handler, turn and sit.
 Then, the dog must clear whichever jump its handler indicates and promptly return to the handler.

RULES

Exhibitors should be able to show their dogs at an appropriate gait

end pattern, show the dogs' bite on request of the Judge, stand their

dogs in an acceptable pose to permit examination by the judge and

circle the ring alone and in a group and do patterns asked by the judge.

with coats well brushed and free of mats and external parasites. Nails should be clipped. Allowance will be made for unavoidable surface

a. Based on the condition, temperament, grooming and presentation of the dog, neatness of the exhibitor, attentiveness to the judge and an

b. Performance of a dog will be marked down only if it obviously

b. Grooming - Dogs should be clean (including ears, teeth & gums)

FITTING & SHOWING

Classes

Showmanship

Judging

JF	R IN	NT SR	
31109	31209	31309	Utility Obedience

a. Equipment - Appropriate for the breed.

ability to follow the judge's direction.

interferes with another exhibitor's dog.

c. Temperament; friendly, neither shy or aggressive.

dirt due to wet weather.

SECTION G - OPEN

Exercise:

- **Heel Free and Figure Eight** Same as Novice, but off leash.
- Drop on Recall can be lifesaving command for a dog, since it gives the handler control in potentially dangerous situations.
- Retrieve on Flat
- Retrieve Over High Jump
- Broad Jump
- Long Sit (3 minutes) similar to the long sit in Novice, but the position
 must be held for a longer period of time with the handler out of the dog's
 sight.
- Long Down (5 minutes) dog must remain in down position

Classes

JR	INT	SR	
31107	31207	31307	Open Obedience

SECTION H - PRE-UTILITY - As Needed

Exercise:

- Signal Exercise shows the dog's ability to understand and
- Classes
 a. Section E, Beginner Classes are exclusively for 1st time exhibitors

4.

- correctly respond to handler's signal to stand, stay, down, sit and come. No voice commands are given; only hand signals are allowed.
- Scent Discrimination shows the dog's ability to find the handler's scent among a pile of articles.
- Directed Retrieve proves dog's ability to follow a directional signal to retrieve a glove and promptly return it to the handler.
- Moving Stand and Examination dog must heel, stand and stay as handler moves away. Dog must stay and accept an examination by judge and return to the handler on command.
- Directed Jumping the dog must go away from the handler, turn and sit.
 Then, the dog must clear whichever jump its handler indicates and promptly return to the handler.

Classes

JR	INT	SR	
31108	31208	31308	Pre-Utility Obedience

exhibitors, who have begun training and handling their dog after Jan. $\mathbf{1}^{s}$ of current year.

- Any dog who has won a Novice Class in a previous 4-H show must move up to the Open A Classes in succeeding years.
- c. AKC Jr. or Sr. "Junior Handlers" may compete in the Open B classes ONLY. They may enter second Dog in Open A Classes.
- d. Open B classes are for exhibitors who have won Open A or B in previous years and who may remain in Open B in succeeding years.

SECTION J - Novice

Classes

JR	INT	SR	
31110	31210	31310	Novice A Fitting & Showi
31111	31211	31311	Novice B Fitting & Showi

SECTION K - Open

31112	31212	31312	Open A Fitting & Showing
31113	31213	31313	Open B Fitting & Showing

SECTION L – Dog Agility 31000 | Dog agility contest


DOG DEPARTMENT-STATE FAIR QUALIFICATIONS

Handlers may show in only one Obedience class and one Fitting and Showing class. Handlers may use the same or different dog for Obedience and Fitting and Showing.

Dogs exhibited at the State 4-H Dog Show must be trained by the individual 4-Her showing said dog(s) and project must be registered by May 1 of the current year.

4-H'ers will be officially notified by the County 4-H office if selected to participate at State Fair. You may call the 4-H office at 410-887-8090, if you have questions or need information about your participation at State Fair

Chestnut Ridge 4-H Club



A Club for All Seasons

Have Fun At The Fair!

DEPARTMENT 34— OVERNIGHT SUPERINTENDENTS - DANI CORONEOS and JOHN O'BRIEN

Rules and Regulations:

Any 4-H member who is exhibiting Beef, Dairy, Goats, Horses, Sheep or Swine and plans to stay overnight at the Fair must meet the requirements in General Rules and Regulations

#30 and enter Department 34 online. To stay overnight in the Fair barns, 4-H members must have approval of parents or guardians. Parents/guardians are welcome to stay with their own children but cannot be responsible for other children without UME approval. **NOTE: Poultry & Rabbit Exhibitors are not eligible to spend the night.**

Parents/guardians who designate an adult chaperone responsible for their children staying overnight in the barns must ensure the adult is an UME volunteer.

Youth must designate who will be their chaperone at time of online entry.

Members are permitted to remain only in Barn Areas where adult volunteers are available for overnight supervision. A member may be required to go home if adult volunteers are unavailable for the area. Any youth staying overnight on the MD State Fairgrounds is the responsibility of their parent or designated chaperone and that neither the MD State Fair nor the Baltimore County 4-H Club Fair Association, Inc., can be held liable for subsequent incidents.

4-H Members <u>cannot</u> stay overnight without having completed the Health Form and Behavioral Expectations Agreement through the MD 4-H online enrollment system, and must abide by the requirements of the Behavioral Expectations agreement. **The Youth Release Form must be mailed to Valerie Harlan by June 1st.**

Parents and UME Volunteers spending the night must complete and mail to Valerie Harlan the Health Form and and Adult Release Form.

NOTE: If UME Volunteer completed the Health Form through the MD 4-H online enrollment system, they do not have to mail the form.

SECTION A - Cow Palace

Beef, Dairy, Goats, Sheep or Swine Exhibitors

Classes

1 Wednesday night Cow Palace				
2 Thursday night Cow Palace				
3 Friday night Cow Palace				
4 Saturday night Cow Palace				

SECTION B - Horse Barn

Classes					
	5	Friday night Horse Barn			



Its officially BBQ season!

Graduations, birthdays, reunions, anniversaries, work picnics, team banquets, rehearsal dinners, casual wedding receptions...

We'll do the cooking while you enjoy the celebration! Contact us today to customize your menu and to reserve your preferred date.

DEPARTMENT 35 - ANIMAL COSTUME CONTEST SUPERINTENDENT - JAMIE CONDON

SPECIFIC RULES:

- 1. This event is for the education of spectators and the enjoyment of exhibitors. 4-H youth and their animals will dress in coordinating or complimentary costumes.
- 2. All breeding and market livestock and small animals entered in the Fair are eligible to participate.
- 3. Classes will be established at the discretion of the Superintendent according to the number of entries.
- 4. Entries can be one exhibitor or a team of two or more. If a member of the team is 14 years of age or older, the team will be judged as a Sr. entry. Contestants are limited to one entry.
- 5. Both animal and contestant need to be dressed to complement each other and the narration.
- 6. Each Contestant must write a narration in story or poem form (no more than 150 words) that will be read while Contestant is on display.
- 7. Narrations must be given to superintendent half-hour before contest.
- 8. Entries will be judged in four areas:
 - Originality clever use of materials, creativity, uniqueness, workmanship, neatness 30%
 - Agricultural Promotion promotes 4-H and/or animal species, breed, use or product, etc. 30%
 - Humor and Audience Appeal 20%
 - Effectiveness of Narration 20%

Proposed Premium: \$3 per contestant Jr. Int. Sr

SECTION A – ANIMAL COSTUME Classes

3501 | 3502 | 3503 | Animal Costume Contest

DEPARTMENT 36 - PEDAL TRACTOR PULL CONTEST SUPERINTENDENTS - JAMES THOMAS & DAVID THOMAS

Rules

- 1. Exhibitor must be enrolled in a 4-H Club as a Clover (ages 5-7) or a Junior (ages 8-10).
- 2. Pre-registration can be made online. Exhibitors can also register on Saturday, beginning at Noon. Contest begins at 2 p.m.
- 3. Clover exhibitors must be accompanied by a parent or adult.
- 4. If not a registered fair participant, exhibitor will be required to sign a release form.
- 5. All contestants will use the pedal tractor and sled provided.
 - Round 1 All contestants will attempt to pull the sled, with the initial weight, a designated distance. Those who are successful will move on to Round 2.
 - Round 2 Additional weight will be added to the sled and contestants will attempt to pull the sled a designated distance.
 - Further rounds will continue with weight added at the beginning of each round until a winner has been determined. The winner will be the contestant who pulls the heaviest load the furthest distance.
- 6. The contestant must be able to pedal the tractor without assistance.
- 7. All contestants must wear closed-toe shoes (no flip-flops or sandals).
- 8. Hands should remain on the steering wheel and feet should remain on the pedals at all times.
- 9. Puller must stay seated at all times.
- 10. Boys and girls will pull together.
- 11. Every pull will be conducted as safely, fairly, and equally as possible.
- 12. Judges' decision is final.

Prizes will be awarded to top finishers	Classes	Clover Junior		
•		3601	3602	Pedal Tractor Pull Contest

DEPARTMENT 37 - BICYCLE SAFETY AND SKILL RIDING CONTEST SUPERINTENDENTS - MATTHEW LEACH and SARAH SNYDER-FIRESTONE

SPECIFIC RULES:

- 1. 4-H Club Members must be enrolled in the 4-H Bicycle Project for the current year.
- 2. The contest will be divided into Clover, Junior, Intermediate, and Senior Divisions.
- 3. The contest will include a written examination, bicycle safety inspection and a skill riding event. (Clovers will not do the written examination.)
- 4. Each participant must bring their own bicycle for use in the contest.
- 5. All contestants must wear properly fitted "ASTM" or "SNELL" approved bicycle helmets. (No one will be allowed to participate without this
- 6. Each contestant will be limited to one entry in the contest.
- 7. Entries will be accepted up to ½ hour prior to the contest.
- 8. Remember: Bicycles may not be ridden on the Fairgrounds except during the contest. At no time will bicycles be allowed in any buildings or barns (except during the contest). Anyone breaking this rule will be charged under General Rules and Regulations.
- 9. Participants may be selected to represent Baltimore County at the MD State Fair Bicycle Contest by the County 4-H Office. Proposed Premium: 1st \$5, 2nd \$4, 3rd \$4, 3rd \$4, 5th \$1 Clovers \$1 participation

SECTION A - BICYCLE CONTEST Classes

CL	JR	INT	~~~	
3701	3702	3703	3704	Bicycle Safety and Skill Riding Contest

******Contest Held Prior to Fair*****

DEPARTMENT 38 - CHAMPION CHOW SUPERINTENDENTS - JANICE CORONEOS & KIM FOX

SECTION A - CHAMPION CHOW

Classes

3801 Champion Chow - JR's, INT's, SR's 3802 Champion Chow - Clovers

Proposed Premium: Blue - \$3, Red - \$2, White - \$1

Clovers - \$1 Participation

For the Fair: All participants in the Champion Chow Contest are asked to save their table setting display and bring it to the Fair. All displays will be set up along with their menu so the public can see what a Champion Chow Exhibit is like. You are not required to bring your food, only your table setting and menu. You may include your recipe if you like.

DEPARTMENT 39 – CLOVER PET PARADE SUPERINTENDENT - JENNIFER BROWN

SPECIFIC RULES:

- Exhibitor must be enrolled in a 4-H Club as a Clover or the younger brother and/or sister of a clover or 4-H member, age 7 or younger.
- Pre-registration not required. Exhibitors will register on Saturday, beginning at 2:00pm. Parade begins at 4:00pm.
- Exhibitor can enter only one exhibit per category. NO LIVE PETS!
- Exhibitor will show off their entries followed by a parade for each category.
- Ribbons will be awarded in each class.
- Exhibitor will receive a \$1.00 participation premium.

PET ROCK RULES:

- Pet rocks are judged based on the exhibitor's imaginative use of a natural material. The rock must be non-ceramic, no seashells, not plastic. Exhibitor may use any material as an accessory to their basic rock as long as a single rock remains the largest object in the entry.
- 2. Upon registering a pet rock, the exhibit is placed on a table for display throughout the pet show.

Proposed Premium: \$1.00 participation premium

Categories:

Category 1 - Stuffed Animals

Category 2 – Stuffed Non-Animals Category 3 – Favorite Toy

Category 4 - Pet Rock

3901 Clover Pet Parade Participation

DEPARTMENT 40 - COMMUNICATIONS CONTEST SUPERINTENDENT – BALTIMORE COUNTY 4-H OFFICE

*****Contest Held Prior to the Fair*****

Proposed Premiums: Blue: \$3, Red: \$2, White: \$1 Clovers: \$1 Participation

SECTION A – COMMUNICATIONS CONTEST

Classes

4001	Prepared Speech	4005	Poetry Interpretation
4002	Media	4006	Humorous Interpretation
4003	Extemporaneous	4007	Pledge
4004	Dramatic Interpretation	4008	Clover

DEPARTMENT 41 – FAIR BEAUTIFICATION

*****There will be no fair beautification contest in 2019*****

Look for changes in 2020



Chris Carroll

1393 Progress Way Ste. 901 Eldersburg, MD 21784

(410)549-3500 Office (360)584-8236 Agent

Chris Carroll is a home sales professional, based in Carroll County; but, servicing the surrounding counties of Baltimore, Howard and Baltimore City.

Contact Chris for all of your home sales or home purchasing needs.

DEPARTMENT 42 - FASHION REVUE SUPERINTENDENTS -LAURA KEFAUVER, ANGELA KIRK, and KATE STEGMAYER

SPECIFIC RULES:

- 1. The County Fashion Revue and Awards Program will be held Thursday, July 11th, 5:00pm in the Cow Palace, MD State Fairgrounds. Preliminary judging will be held by appointment at the Baltimore County Extension Office. Superintendent will schedule appoint upon registration.
- 2. Contestants must complete a separate entry form for each outfit entered and mail to Laura Kefauver, 11618 Big Spring Road, Clear Spring, MD 21722, so as to be received by June 1st. DO NOT MAIL OR DROP OFF entries to the 4-H Office.
- 3. Classes and categories will be announced in the 4-H newsletter. Entry forms will be available online at www.baltimorecounty4hfair.com.
- 4. Age Divisions are determined by 4-H'ers age as of January 1 of the current year: CLOVERS ages 5-7; JUNIORS ages 8-10; INTERMEDIATES ages 11-13; SENIORS ages 14 18.
- 5. Clovers may enter only one outfit either constructed or Ready-to-Wear. Clovers will participate in both the preliminary judging and the Fashion Revue. They will receive special Clover ribbons.
- 6. Jr., Int., and Sr. contestants may enter no more than two outfits. Each outfit must be entered in a different category. Contestants must place themselves in one of the categories on their application.
- 7. All judges' decisions are final at the time of preliminary judging.
- 8. No changes may be made to Senior outfits that are chosen to go to State Fair. You MUST go to the State contest in the outfit chosen by the judges.
- 9. All outfits entered in categories, except Ready-to-Wear, must be constructed by the 4-Her using a sewing machine, hand stitching, weaving, knitting, or crocheting. The entire outfit does not have to be home constructed, unless listed as a requirement for the category. (For example, if a 4-H'er made a pair of shorts to enter in the Active Wear category, they could either make or buy a shirt to go with them.) Accessories do not need to be made by the contestant. However, they will be taken into consideration in judging the overall appearance of the outfit.
- 10. Outfits entered in the Ready-to-Wear category must be constructed by a manufacturer. No home constructed items may be entered in this category. Garments do not have to be purchased new (i.e. they may be purchased at thrift or second hand stores, yard sales, etc.) and may be altered. Accessories will be taken into consideration in judging the overall appearance of the outfit.

AWARDS:

- 1. Clovers will receive participation ribbons.
- 2. Jr., Int., and Sr. contestants will be judged on the Danish System and will receive a blue (excellent), red (very good), or white (good) ribbon. In addition, Champions and Reserve Champions may be selected in each age division from each of the categories. From the Champions in each age division, an overall Grand Champion and Reserve Grand Champion may be selected for Constructed and/or Ready-to-Wear. Champions will be chosen from participants receiving blue ribbons. Therefore, if no one in a category receives a blue ribbon, there will be no Champion for that category. There will also be several special awards given, including Best Model and Best Accessorized.
- 3. Senior 4-H'ers selected as class Champions may represent Baltimore County in the State 4-H Fashion Revue held at the Maryland State Fair. If for some reason, the class Champion cannot participate in the State Revue, the Reserve Champion may go as an alternate. Each contestant may only represent Baltimore County in one class at the State Revue. Therefore, if a contestant is Champion in two categories at the County level, they may only go on to State in one category and an alternate will represent the County in the other category.
- 4. Two 13 year olds will be selected to represent Baltimore County in the State 4-H Fashion Revue. These contestants will not be judged, but will gain experience at the State level which will be valuable the following year as a senior.

Proposed Premiums: Blue - \$3, Red - \$2, White - \$1 (See General Rules and Regulations Rule #11) Clovers will receive \$1 participation award

C1----

SECTION A – CLOVER SECTION B – JUNIOR SECTION C – INTERMEDIATE SECTION D – SENIOR

	isses LVR	JR	INT	SR
4201	4202	4204	4206	Garment 1
	4203	4205	4207	Garment 2

2019 BALTIMORE COUNTY 4-H FAIR 4-H Fashion Revue is for Everyone

A GARMENT CONSTRUCTED AND MODELED BY 4-H MEMBER

- 1. **Sports Wear/Lounge Wear-** Outfits include jogging outfits, beach wear, tennis wear, riding habits, ski outfits, skating, or other sports outfits. Lounge wear includes appropriate sleep wear.
- 2. Costumes Costumes which are historic, ethnic, or created for theatrical or special events.
- 3. **Formal Wear** Outfit suitable for evening or semi-formal events, including men's wear, long or short dress, skirt or evening pants.
- 4. **Business/Professional** Outfits appropriate for job interviews or professional settings.
- 5. **Outer Wear** Pull-over jackets, short and long coats, rain wear, capes, blazers, and other garments to be worn outdoors but not specifically designed for a particular sport.
- 6. **Dresses** could include a sundress or other non-formal dress.
- 7. **Separates** Jacket, vest, slacks, skirt, blouse, shorts an outfit appropriate for school or casual affair. (2 or more pieces.)
- 8. **Recycled-design** member designs and sews a wearable garment from previously used materials. The completed garment is different from its original use. The original garment is not yardage like a bedspread or sheet, but an actual garment (or two or more garments). Additional fabric and trim may be added to complete the new garment. The new garment must show at least 50% change in construction. **Member must include before and after pictures**.

B. READY-TO-WEAR FASHION MODELED BY 4-H MEMBER

- 1. **Sports Wear/Lounge Wear** Outfits include jogging outfits, beach wear, tennis wear, riding habits, ski outfits, skating, or other sports outfits. Lounge wear includes appropriate sleep wear.
- 2. Costumes Costumes which are historic, ethnic, or created for theatrical or special events.
- 3. **Formal Wear** Outfit suitable for evening or semi-formal events, including men's wear, long or short dress, skirt or evening pants.
- 4. Business/Professional Outfits appropriate for job interviews or professional settings.
- 5. **Outer Wear** Pull-over jackets, short and long coats, rain wear, capes, blazers, and other garments to be worn outdoors but not specifically designed for a particular sport.
- 6. **Dresses** could include a sundress or other non-formal dress.
- 7. **Separates -** Jacket, vest, slacks, skirt, blouse, shorts an outfit appropriate for school or casual affair. (2 or more pieces.)
- 8. **Wearable Art** decorate a garment(s) using arts and crafts techniques, embellish to taste. **Member must include before and after pictures.**

The Friends of Baltimore County 4H Fair Present a Brand New Fundraiser



Saturday, September 14th 7pm-11pm The Party Barn at Farmer Tom's 427 Cockeys Mill Rd. Reisterstown, MD 21136

Pit Beef, Ham & Turkey * Oysters on the Half Shell
Maryland Crab Soup, Old Bay Wings, BBQ Boneless Pork Ribs
Beef Bar-B-Que, Mac & Cheese, Taters & Gravy
String Beans, Potato Salad, Cole Slaw & Desserts
Soda & Beer

TICKET PRICE \$50

Purchase 8 tickets and get a guaranteed, reserved table.
All other seating is first come, first serve.

LIVE MUSIC & SILENT AUCTION

(Auction items include hotel stays, jewelry, restaurant gift cards and more!)

Dust off those Cowboy Boots and get a sitter for the kids**!

Tickets available for purchase at the Fair, from any Fair Board Member or e-mail secretary@baltimorecounty4hfair.com for information!

**This event is 21+ only!

DEPARTMENT 43 – HOMEMADE ICE CREAM CONTEST SHELBY SHEATS – SUPERINTENDENT ASSISTANT SUPERINTENDENTS - BROOKE CASHMAN, JANICE CORONEOS, and SAMANTHA PRESTON

CONTEST TO BE HELD ON FRIDAY, JULY 12TH At 2:00pm

SPECIFIC RULES:

- 1. Entries are made online by June 1st.
- 2. Contestants may be an individual 4-H member or a 2-member team. Team member must be named at the time of entry.
- 3. Contestants shall furnish the following:
 - a. All ingredients shall be from approved source. Ingredients must fill 2/3 of the container.
 - b. Utensils needed to make and serve ice cream.
 - c. Freezers hand crank or electric may be used maximum 4 quart capacity.
- 4. The Fair will furnish ice, water and salt.
- 5. Contestants will receive an entry tag that must be attached to the contestant's ice cream freezer.
- 6. Any flavor of fruit may be used.
- 7. After the contest is judged, you may serve your ice cream to the audience (spoons will be provided).
- 8. Ice cream will be judged by a panel that will consider the texture, hardness of freeze and taste appeal.
- 9. You will have 30 minutes to finish your product.

Classes Proposed Premium: 1st \$10; 2nd \$7, 3rd \$5

SECTION A – Ice Cream Contest

Classes		Indv Team
4301	4302	Fruit
4303	4304	Nut
4305	4306	Other – No Fruit or Nuts

In recent years in the Northeast Region, there have been numerous food borne outbreaks of Salmonella enteriditis associated with the use of raw eggs in food products. Ice cream has been implicated in several of these outbreaks. Senior citizens are especially vulnerable to the effects of salmonellosis. Because raw eggs are an important ingredient in homemade ice cream mixed and because the ice cream made for this contest will be served to the public, the Baltimore County Dept. of Public Health makes the following recommendations:

- 1. The safest method of making ice cream is to purchase a commercially pasteurized ice cream mix and add flavoring ingredients just prior to freezing.
- 2. If your ice cream is made "from scratch", cooking the mix to 165 degrees F will destroy the Salmonella organisms. Cool the mix to 120 degrees F and then refrigerate at 40 degrees F or below until freezing.
- 3. Should you wish to make ice cream with an uncooked mix, substitute liquid pasteurized eggs for raw eggs.

Always use pasteurized milk. USDA inspected eggs (or USDA approved pasteurized eggs) and flavoring ingredients from approved commercial facilities.

DEPARTMENT 45 – LIVESTOCK SKILL-A-THON SUPERINTENDENT - LISA WHEELER

SPECIFIC RULES:

- The Skill-A-Thon may consist of a written test and identification of equipment, breeds, meats, feeds and performance data; and Quality Assurance for each species.
- 2. The four contests will be divided by species (Beef, Goat, Sheep and Swine) and 4-H ages.
- 3. The contests will be setup in the North end of the Cow Palace. The contest will be open on Thursday from 1-8 pm, Friday 1-8 pm and Saturday 9 am to noon. Participation is on the honor system. Exhibitors complete the written test and identification portion, and turn their paperwork in at the Fair Office.
- 4. Scores for all parts of the Contests will be combined to determine placings.

Premium: 1st - \$10, 2nd - \$8, 3rd - \$6, 4th - \$4, 5th - \$2, Clover - \$1 participation

SECTION A – CLOVER Classes

SECTION B – JUNIOR

SECTION C - INTERMEDIATE

SECTION D - SENIOR

4501	Beef Skill-a-Thon
4502	Goat Skill-a-Thon
4503	Sheep Skill-a-Thon
4504	Swine Skill-a-Thon

DEPARTMENT 47 – MARKSMANSHIP SUPERINTENDENT – JOHN FRANK

*****If Circumstances Allow, Contest May Be

Proposed Premium per age division: Jr, Int, and Sr. Regulations Rule #11)

 1^{st} - \$5; 2^{nd} - \$4; 3^{rd} - \$3; 4^{th} - \$2; 5^{th} - \$1 (See General Rules and

SECTION A – MARKSMANSHIP Classes JR INT SR

4701 4702 4703 Marksmanship

DEPARTMENT 48 - RECORD BOOKS BALTIMORE COUNTY 4-H OFFICE

All 4-H'ers entering Record Books to the Baltimore County 4-H Office receive premiums.

Proposed Premiums: Blue \$5, Red: \$4, White \$3 Clover Scrapbooks \$3 (See General Rules and Regulations Rule #11)

SECTION A - RECORD BOOK

Classes

4801 Record Book 4802 Clover Scrapbook

DEPARTMENT 49 - SCARECROW MAKING CONTEST SUPERINTENDENT - SAMANTHA PRESTON

SPECIFIC RULES

- 1. A Scarecrow may be the work of an Individual 4-H Member, a group of 4-Hers or an Entire 4-H Club. Scarecrows <u>mustbebuiltbythe4-Her's.</u> Parents, Adults, Or Leaders May Not Help (no matter how much fun it would be to participate!). Premiums will be paid on the basis of one (1) premium per Scarecrow, not by number of participants.
- 2. Sign up to build a Scarecrow at the Information Desk. Scarecrows may be constructed from 3:00 pm Wednesday, through 8:00 pm Friday, and judged Saturday morning. SCARECROWS MUST BE MADE ON THE PREMISES.
- 3. Straw will be provided by the Baltimore County 4-H Fair Association. Clothing and accessories must be provided by the builder. The Scarecrow is the property of the builder after the Fair.
- 4. Scarecrow making is open to all Clovers.
- 5. A committee will select the outstanding Scarecrows.

Proposed Premium: \$5 per Scarecrow built

SESECTION A - SCARECROW

Class

Citabb	
4901	Scarecrow making

DEPARTMENT 50 - SHEPHERD'S LEAD SUPERINTENDENT - SARA ANI

Shepherd's Lead is a contest to show the relationship between the shepherd and the wool products made from sheep (clothing products). The competitor leads a young sheep (ewe or wether) around the ring while wearing an outfit made from wool, either sewn, knitted, or crocheted. The contestant is judged on the handling of the sheep, as well as the outfit.

Narratives must be mailed to Sara Ani, 6229 Woodcrest Ave., Baltimore, MD 21209 by June 1. SPECIFIC RULES:

- 1. To enter, you do not have to own your sheep or carry the sheep project.
- 2. The sheep must be fitted and trained to a halter. Animal can be a breeding ewe or a market lamb. Aged ewes are allowed, but all sheep must be entered and shown in the market lamb and breeding sheep or wool sheep show.
- 3. The contestant will be judged on the mode of dress selected. The outfit must be attractive and lend elegance to the contest. The garment must be made of at least 60% wool. Contestants must furnish their own garment. Garments from previous years are not acceptable.
- 4. The judging criteria will be as follows with a possible score of 100 points.
 - a. Outfit 40 points
 - 1. Wool outfit that is made or purchased. Credit will be given for garments made by the contestant.
 - 2. The contestant's own presentation and appearance (poise, confidence, and the outfit's attractiveness).
 - b. Presentation and Control 30 points
 - 1. Overall appearance of both the contestant and the sheep combined in the show ring.
 - 2. Control of the sheep in the show ring.
 - c. Animals 30 points
 - 1. Condition and overall appearance and attractiveness of the sheep (fitting, etc).
 - 2. How well the sheep is halter trained and behaves in the show ring.
- 5. Narratives must be typed; handwritten narratives will not be accepted. The narrative should include the following information: a) Description of the outfit; b) Information about the animal being led (name, breed, etc); c) Other activities and interests of the contestant.
- 6. Narratives must be mailed to Sara Ani, 6229 Woodcrest Ave., Baltimore, MD 21209 by June 1.

Proposed Premium: - Blue - \$3, Red - \$2, White - \$1

SECTION A - SHEPHERD'S LEAD

ONLINE ENTRIES—be prepared to type Breed Indicate lamb Owned or Borrowed If borrowed, name of owner

Class

5001 Shepherd's Lead Contest

Sample Narrative:

This is Suzie Clover with her Tunis yearling. Suzie is 14 years old and this is her fifth year as a 4-H sheep exhibitor at the County Fair. Today Suzie is wearing a hand-knit sweater made from 100% merino wool. Merino has a very close crimp and can be spun into a very fine yarn, which makes it soft. Merino wool is naturally a very white fiber so when dyed can produce almost any color yarn. Suzie chose this sweater to complement her wool- blend slacks and she hopes to wear this outfit to fall semi-formal events at her high school. Suzie has been raising and showing Tunis sheep for her entire 4-H career and she has a flock of eight breeding ewes and one ram at home. In addition to the sheep project, Suzie has exhibited her photography projects at County and State Activities Day and is the reporter for the Carefree 4-H Club. Suzie hopes to increase her flock in the next year so

that she has a larger lamb crop to sell and she can begin saving money for college. When Suzie isn't working with her sheep, she likes to play basketball and swim.

FRED BURKE, CPA, LLC. Baltimore, Maryland

We believe in the value of relationships; and view every client relationship like a partnership, understanding that our success is a result of your success.



1735 Lancaster Street Suite 2 Baltimore, MD 21231 410-563-0848 fred@fhbcpa.com

Trusts – Personal Tax Returns – Investments – Farm Tax Returns



Katrina Yoder Wendy Dilmork Mr. John Kami alcort SE THORE Deter felicia Verr Samonero Por Dian. Cox/A HUN caition with Good luck to Hoddwine! everyone at Hoddwine! the 2019 county 'Caillyn O'Brien ul OBrien. Keep making how your to (RISTI MOORK Sean O'Brien better!

DEPARTMENT 51 - SMALL ENGINES AND GARDEN TRACTOR CONTESTS SUPERINTENDENT KYLE CONDON and RICHARD STROHMER

SPECIFC RULES:

- 1. Entries will be accepted up to ½ hour prior to the Contests at the Information Desk in the Cow Palace.
- 2. 4-H Club Members must be enrolled in the 4-H Small Engines Project for the current year.
- 3. The contests will be divided into Junior, Intermediate and Senior.
- 4. Scores for all parts of the Contests will be combined when determining placing.
- 5. There will be two separate contests.
- Individuals interested in participating in the Maryland State Fair Small Engines or Garden Tractor Contest should review State Fair entry requirements.

Proposed Premium: -1^{st} - \$5, 2^{nd} - \$4, 3^{rd} - \$3, 4^{th} - \$2, 5^{th} - \$1

SECTION A - SMALL ENGINES

Classes

5101

JR. INT. SR.

5102 5103 Small Engine

- 1. Written Examination
- 2. Small Engine Parts Identification
- 3. Visual Presentation, 5 10 minutes preferred,

15 minutes maximum. Participants must furnish their own demonstration materials

SECTION B – GARDEN TRACTOR

1. Written Examination

Classes

2. Tractor Safety

JR. INT. SR.

3. Compact Tractor Driving

5104 5105 5106 Garden Tractor

DEPARTMENT 52 - VISUAL PRESENTATIONS SUPERINTENDENT – BALTIMORE COUNTY 4-H OFFICE

*****Contest held before the Fair****

SPECIFIC RULES:

- 1. You may give either a Demonstration/Visual Presentation or Illustrated Talk.
- 2. They may be given in two categories: Individual or Team.
- 3. The length should be:
 - a. Clover Division not more than 5 minutes
 - b. Junior Division at least 5 minutes but not more than 10 minutes.
 - c. Intermediate & Senior Division at least 10 but not more than 15 minutes.
- 4. <u>Illustrated Talk</u> Is structured with an introduction, body and summary. Instead of actually showing how to do, you explain how by use of illustrations, charts or posters. You usually do this kind of talk in an area where you cannot actually show "how to do something".
- Formal Demonstration or Visual Presentation Is structured with an introduction, body and summary. You are showing step-by-step how to
 do something resulting in a finished project. You may use posters or charts plus the
 items you are working with.
- 6. For a food demonstration, food samples are not to be given to judges. You may offer them a copy of the recipe.
- 7. Each participant will furnish his or her own equipment and supplies.
- 8. Each participant is responsible for clearing the area after their talk.
- 9. Clovers will be evaluated but not judged and will receive a special ribbon. Proposed Premium: Blue: \$3, Red: \$2, White: \$1 Clovers: \$1

participation SECTION A - VISUAL PRESENTATION

Classes

5201	Visual Presentations
5202	Visual Presentations – Clovers

Best Wishes to all participants of the 2019 Baltimore County 4-H Fair! Thank you to all the volunteers and parents.



1114 Shawan Road, Cockeysville, MD 21030 * www.mdfarmbureau.com/baltimore/ Administration ~ 410-823-1789 * bcfbmd@gmail.com County President ~ 443-807-1007 * bc.fb@aol.com

10 Reasons to Join Farm Bureau

- 1. Maryland Farm Bureau is the organized voice of Maryland Agriculture.
- 2. Farm Bureau advocates for abundant, affordable, and safe food supply.
- 3. Farm Bureau supports a healthy, viable agricultural industry which results in more open green space.
- 4. Farm Bureau educates the public on the importance of agriculture in their daily life.
- 5. Farm Bureau's successful grassroots structure allows member participation.
- 6. Baltimore County Farm Bureau supports our agricultural future by offering three \$2500 college scholarships and the Miss Baltimore County Farm Bureau program.
- 7. Farm Bureau promotes the safe and humane treatment of animals.
- 8. Your membership includes membership to Baltimore County Farm Bureau, Maryland Farm Bureau and the American Farm Bureau Federation.
- 9. Everyone is welcome to become a member of Maryland Farm Bureau!
- 10. Members save money through discount programs and partnerships established through Maryland Farm Bureau and American Farm Bureau Federation.

Maryland Farm Bureau is a private, non-profit membership organization. It is controlled and maintained by it's members, for the members, through a democratic process and is financed by voluntary membership dues. Over 27,000 members participate on all aspects of Maryland Farm Bureau.

Special thanks to

Tractor Supply Co.

Randallstown, Maryland

for their sponsorship of the

Poultry Department

and donations of bedding and buckets.



9910 LIBERTY RD RANDALLSTOWN, MD 21133
410-521-1515

Jackie Fink, Store Manager

Make a note of it...



We'll sell you everything but the MOO!

BRAGLIOFARMS.COM







- Farm-to-Table Catering Firewood Delivery Event Venue
 - All Natural Hormone Free Beef and Pork 443-386-5279

www.bragliofarms.com







Proud Sponsors of Baltimore County 4-H